15299 Regolith Breccia 1692 grams



Figure 1: Photo of 15299,0. NASA # S74-32566 Scale in background is in cm.

Introduction

15299 was found laying on top of the regolith at station 6, which was about 100 meters up the north slope of Hadley Delta. The bulk sample is brownish, with small white clasts (figure 1). It is a coherent soil breccia with inclusions of glass found in the regolith (McKay et al. 1989). Fractures have slickensides.

Simon et al. (1986) studied soil breccias from Apollo 15 and argued that some of them represent ancient lunar soils. However, 15299 is very like A15 soil. The Apollo 15 catalog by Ryder (1985) contains additional information.

Petrography

15299 is a brown glass matrix breccia that is made up of compressed and welded soil components similar to the local soil (figure 2). Juan et al. (1972) describe 15299 as: 12% lithic fragments (mare basalt, micrograbbro, anorthosite and pre-existing breccia), 11% mineral fragments (bytownite, clionopyroxene, orthopyroxene, olivine, spinel and opaques), 3% glass fragments, 4% glass spheres set in 70% glassy matrix (<0.1 mm).

McKay and Wentworth (1983) reported that 15299 was compact, with low fracture porosity, minor shock features, rare agglutinates and minor class spheres. Wentworth and McKay (1984) determined the bulk density of 15299 as 2.49 g/cm³ (relatively compact). McKay et al. (1984) determined the maturity index (I_s/ FeO) between 22-34 (submature) (see also summary in McKay et al. 1989).

Warren et al. (1987) studied the texture, mineralogy and composition of two basalt clasts from 15299 (figure 3) and found them similar in detail with some other



Figure 2: Photomicrograph of thin section 15299,67. Scale 1 cm. S80-42341.

Apollo 15 mare basalts (see their paper for detail). Split ,196 is the clast pictured in figure 3. Split ,201 is from a chip that fell off the sample.

Significant Clasts

Mare basalt,74,197TS

This is probably the coarse grained basalt clast pictured in figure 3 (and ,196 in Warren).

Chemistry

Wanke et al. (1973), Taylor et al. (1973), Korotev (in McKay et al. 1989) and others give analysis of matrix of 15299, which is found to have a composition similar to the bulk soil at station 6 (table 1). Taylor et al. calculated that 15299 was a mixture of 15.8% "highland basalt" and 84.2% "low-K Fra Mauro". Warren et al. (1987) analyzed two basalt clasts (figure 4). Kothari and Goel (1973) determined 74 ± 4 ppm nitrogen and Filleau et al. (1978) reported 30-42 ppm carbon (the relatively low C content is at odds with high C in other A15 brown glass matrix breccias).

Other Studies

The rare gas content and isotopic composition of 15299 were determined by Bogard and reported in McKay et al. (1989). The carbon content has been studied by Filleux et al. (1978), hydrogen by Merlivat et al. (1974), and nitrogen by Kothari and Goel (1973).

Silver (1973a) determined the U-Th-Pb systematics of 15299 and found them similar to that of the Apollo 15 soils.




Figure 3: Close-up photo of broken piece of 15299 showing basalt clast. Cube is 1 cm. NASA S74-32786.

Processing

Piece ,1 was sawn to produce a small slab (,3) for alloctions (figure 7). Large piece ,0 was also sawn (1975) to produce two large pieces ,0 and ,161 (figure 5). There are 47 thin sections. 15299 is one of the rocks included in the Lunar Educational Thin Section Set (Meyer 1987).

List of Photo #s	
S71-43053-43058	color
S74-32786-90	
S75-33048	
S80-42341	TS

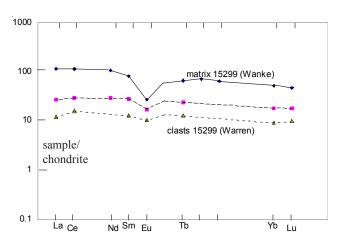


Figure 4: Normalized rare-earth-element pattern for matrix and clasts in soil breccia 15299 (data from table 1).

Table 1. Chemical composition of 15299.

<i>reference</i> Tay <i>weight</i> mat			Wanke 73	anke 73 Brunfeldt 72		89	Baedecker73		Juan 1972	Warren 87 clast	Warren 87 clast	
SiO2 % TiO2	matrix 46.9 1.33	(a)	46.42 1.5	1.22		(b)			45.9 3	46.21 2.22	42.79 1.42	(b) (b)
AI2O3	17.9	(a)	16.27	16.48		(b)			18.5	9.07	5.86	(b)
FeO	10.9		11.93	11.71	11.9	(b)			11.65	21.74	23.16	(b)
MnO		• •	0.15	0.16		(b)			0.153	0.29	0.28	(b)
MgO	10.1	(a)	11.01			. ,			10.08	9.28	17.9	(b)
CaO	11.6	(a)	11.75	10.77	11.2	(b)			10.9	10.91	7.27	(b)
Na2O	0.45	(a)		0.47	0.46	(b)			0.43	0.23	0.18	(b)
K2O	0.17	(a)	0.2						0.224	0.04	0.02	(b)
P2O5												
S %												
sum												
Sc ppm	16	(a)	23.2	22.2	23.2	(b)				58	36.6	(b)
V	45	(a)	20.2	104	20.2	(b)				00	00.0	(0)
Cr	2000		2290	2290	2220	(b)				3940	11300	(b)
Со	44	(a)		39.3	37.9	(b)			71	44	89	(b)
Ni	195	(a)	150	230	208	(b)	239	(C)	244	16	150	(b)
Cu	4.7	(a)		5.5		(b)			3			
Zn				14		(b)	17.7	(C)		1.01	1.05	(b)
Ga	3.8	(a)		4.3		(b)	4.5	(c)	10			
Ge ppb				0.17			410	(c)				
As Se				0.17 0.33								
Rb	5	(a)		4.5					5			
Sr	U	(u)		100	145	(b)			265			
Y	82	(a)				(~)			200			
Zr	385	(a)			320	(b)				210	<580	(b)
Nb	27	(a)				. ,						
Мо												
Ru												
Rh												
Pd ppb				10		(h)						
Ag ppb Cd ppb				19		(b)	49	(c)				
In ppb				4		(h)	49 3.8	(C) (C)				
Sn ppb	220	(a)		4		(0)	5.0	(0)				
Sb ppb		()										
Te ppb												
Cs ppm	0.19	(a)		0.22	0.29	(b)						
Ва	320	(a)		221	251	(b)				<180	<270	(b)
La	26	(a)		20	24.1	(b)				6.3	2.9	(b)
Ce	68	(a)	68	78	62	(b)				17.6	9.8	(b)
Pr Nd	9.1 38	(a)	48		37	(h)				13		(b)
Sm	30 10.8	(a) (a)		12.2	37 11.3	(b) (b)				4.1	1.95	(b) (b)
Eu	1.45	(a)		1.21	1.39	(b)				0.94	0.59	(b)
Gd	11.9	(a)				(-)						(-)
Tb	2.1		2.4	2.09	2.21	(b)				0.89	0.47	(b)
Dy	12.9	(a)	17.4	12.2		(b)						
Но	3.1	(a)	3.6	2.3		(b)						
Er	8.7	(a)		8.4		(b)						
Tm	1.3	(a)	0 5	7.0	0	(h)				2	1 5	(h)
Yb Lu	8.1 1.3		8.5 1.15	7.3 0.73	8 1.08	(b) (b)				3 0.43	1.5 0.24	(b) (b)
Hf	1.3 7	(a) (a)	8.7	9.8	9	(b) (b)				0.43 2.5	0.24 1.14	(b) (b)
Та	,	(u)	1.06	1.08	1.12	(b) (b)				0.37	0.12	(b) (b)
W ppb	190	(a)		910		(b)						(-)
Re ppb						. ,				24	24	(b)
Os ppb												
Ir ppb				6	7		7.8	(C)		0.126	0.113	(b)
Pt ppb						(b)						
Au ppb	2 77	(-)		3.9	2.2		2.2	(C)		0.009	0.36	(b)
Th ppm U ppm	3.77 0.99	(a) (a)		3.5 0.97	4.6 1	(b) (b)				0.58 0.2	0.24	(b) (b)
		• •	b) INAA, (c		I	(b)				0.2		(b)
	(, 00)			,								

Lunar Sample Compendium C Meyer 2009

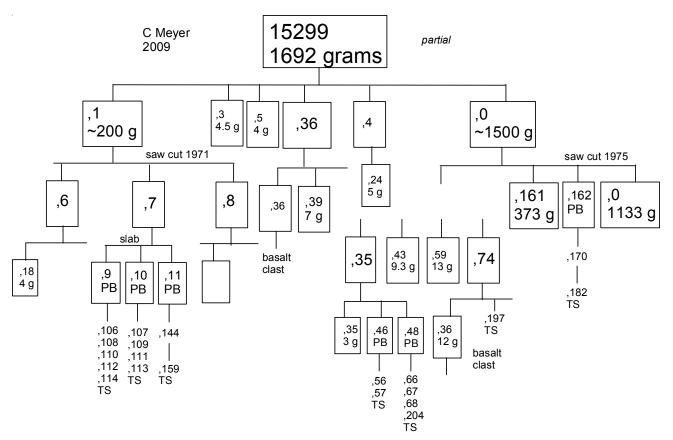


Figure 5: Saw cut through 15299,0. Large piece is about 8 cm across. S75-33048.



Figure 6: Subdivision of 15299,36. Cube is 1 cm. S74-32790.

Lunar Sample Compendium C Meyer 2009






Figure 7: Sudivision of 15299,1 showing slab (*,7*). *Slab is 1 cm thick. S71-60293.*

References for 15299

Baedecker P.A., Chou C.-L., Grudewicz E.B. and Wasson J.T. (1974) Volatile and siderophile trace elements in Apollo 15 samples: Geochemical implications and characterization of the long-lived and short-lived extralunar materials. *Proc.* 4th Lunar Sci. Conf. 1177-1195.

Brunfelt A.O., Heier K.S., Nilssen B., Steiennes E. and Sundvoll B. (1972) Elemental composition of Apollo 15 samples. *In* **The Apollo 15 Lunar Samples** (Chamberlain J.W. and Watkins C., eds.), 195-197. Lunar Science Institute, Houston.

Brunfelt A.O., Heier K.S., Nilssen B., Sundvoll B. and Steinnes E. (1973) Geochemistry Apollo 15 and 16 materials. *Proc.* 4th Lunar Sci. Conf. 1209-1218.

Butler P. (1971) Lunar Sample Catalog, Apollo 15. Curators' Office, MSC 03209

Dran J.C., Duraud J.P., Maurette M., Durrieu L., Jouret C. and Legressus C. (1972) Track metamorphism in extraterrestrial breccias. *Proc.* 3rd *Lunar Sci. Conf.* 2883-2903.

Filleux C., Spear R.H., Tombrello T.A. and Burnett D.S. (1978a) Direct measurement of surface carbon concentrations for lunar soil breccias. *Proc. 9th Lunar Planet. Sci. Conf.* 1599-1617.

Juan V.C., Chen J.C., Huang C.K., Chen P.Y. and Wang Lee C.M. (1972a) Petrology and chemistry of some Apollo 15 regoliths. *In* **The Apollo 15 Lunar Samples**, 116-122. Lunar Planetary Institute, Houston.

Juan V.C., Chen J.C., Huang C.K., Chen P.Y. and Wang Lee C.M. (1972b) Petrology and chemistry of some Apollo 15 crystalline rocks. *In* **The Apollo 15 Lunar Samples**, 110-115.

Kothari B.K. and Goel P.S. (1973) Nitrogen in lunar samples. *Proc.* 4th Lunar Sci. Conf. 1587-1596.

LSPET (1972a) The Apollo 15 lunar samples: A preliminary description. Science 175, 363-375.

LSPET (1972b) Preliminary examination of lunar samples. Apollo 15 Preliminary Science Report. NASA SP-289, 6-1-6-28.

McKay D.S., Morris R.V. and Wentworth S.J. (1984) Maturity of regolith breccias as revealed by ferromagnetic and petrographic indicies (abs). *Lunar Planet. Sci.* **XV**, 530-531. Lunar Planetary Institute, Houston.

McKay D.S., Bogard D.D., Morris R.V., Korotev R.L., Wentworth S.J. and Johnson P. (1989) Apollo 15 regolith breccias: Window to a KREEP regolith. *Proc.* 19th Lunar *Sci. Conf.* 19-41. Lunar Planetary Institute, Houston.

Merlivat L., Lelu M., Nief G. and Roth E. (1974a) Deuterium, hydrogen, and water content of lunar material. *Proc.* 5th Lunar Sci. Conf. 1885-1895.

Nagle J.S. (1982) Subcrater lithification of polymict regolith breccias. *Proc. 13th Lunar Planet. Sci. Conf. in* J. Geophys. Res. **87**, A131-A146.

Ryder G. (1985) Catalog of Apollo 15 Rocks (three volumes). Curatoial Branch Pub. # 72, JSC#20787

Silver L.T. (1973a) Uranium-Thorium-Lead isotopic relations in the remarkable debris blanket at Hadley-Apennine (abs). *Lunar Sci.* **IV**, 670-671. Lunar Planetary Institute, Houston.

Swann G.A., Hait M.H., Schaber G.C., Freeman V.L., Ulrich G.E., Wolfe E.W., Reed V.S. and Sutton R.L. (1971b) Preliminary description of Apollo 15 sample environments. U.S.G.S. Interagency report: 36. pp219 with maps

Swann G.A., Bailey N.G., Batson R.M., Freeman V.L., Hait M.H., Head J.W., Holt H.E., Howard K.A., Irwin J.B., Larson K.B., Muehlberger W.R., Reed V.S., Rennilson J.J., Schaber G.G., Scott D.R., Silver L.T., Sutton R.L., Ulrich G.E., Wilshire H.G. and Wolfe E.W. (1972) 5. Preliminary

Geologic Investigation of the Apollo 15 landing site. In Apollo 15 Preliminary Science Rpt. NASA SP-289. pages 5-1-112.

Taylor S.R., Gorton M.P., Muir P., Nance W., Rudowski R. and Ware N. (1973b) Lunar highlands composition: Apennine Front. *Proc.* 4th Lunar Sci. Conf. 1445-1459.

Wänke H., Baddenhausen H., Dreibus G., Jagoutz E., Kruse H., Palme H., Spettel B. and Teschke F. (1973) Multielement analysis of Apollo 15, 16 and 17 samples and the bulk composition of the moon. *Proc.* 4th *Lunar Sci. Conf.* 1461-1481.

Warren P.H., Jerde E.A. and Kallemeyn G.W. (1987) Pristine moon rocks: A large felsite and a metal-rich ferroan anorthosite. *Proc. 17th Lunar Planet. Sci. Conf.* in J. Geophys. Res. **90**, E303-E313.

Wentworth S.J. and McKay D.S. (1984) Density and porosity calculations for Apollo 15 and 16 regolith breccias (abs). *Lunar Planet Sci.* **XV**, 906-907. Lunar Planetary Institute, Houston.