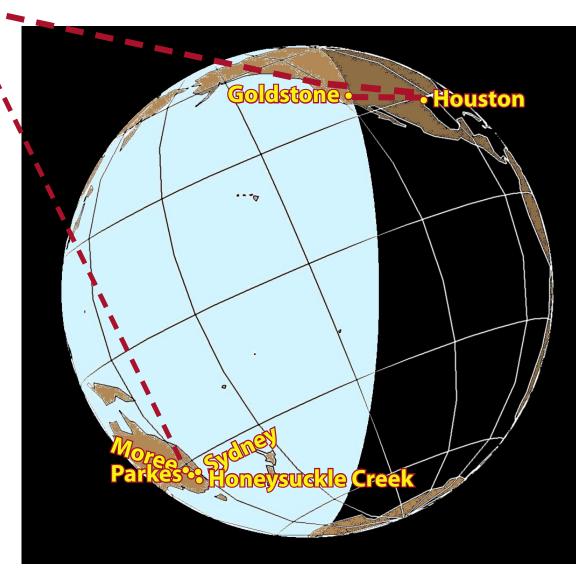
Comparison photographs of the Apollo 11 Lunar Television

as seen at Goldstone, Honeysuckle Creek, Parkes and Houston.

Where was the lunar TV received?

///



The Earth as viewed from Apollo 11 at the start of the EVA on 20 July (US time) 1969.

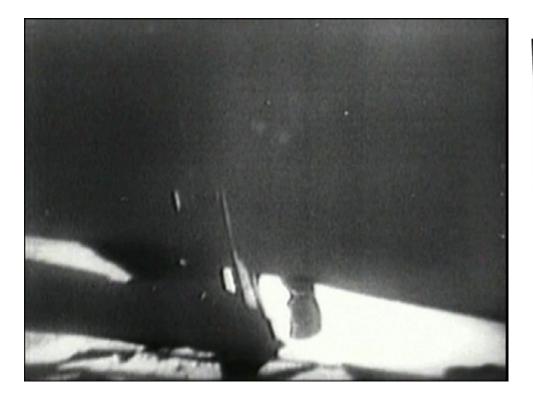
Three stations received the TV:

- Goldstone, California Apollo station using the DSN 64m dish,
- Honeysuckle Creek Apollo station Australia, 26m dish,
- Parkes Radio Telescope Australia, 64m dish.

Video from Honeysuckle Creek and Parkes was sent from Sydney to the OTC Moree earth station and then to the US via Intelsat. Video from Goldstone was sent to Houston by landline. As Neil Armstrong came down the ladder, the international TV audience saw very little.


The video on the slow scan monitor at Goldstone was much clearer than the scan converted video which reached Houston and was broadcast to the world.

After and Before Scan Conversion



Goldstone – scan converted video at Houston

Scan converted picture. Kinescope of TV at Houston.



Goldstone – slow scan TV monitor at Goldstone

Slow scan picture.

Polaroid, mounted camera – black bar produced by incorrect camera shutter speed. (NASA image S69-42583)

GET 109:22:59

Armstrong on the ladder – checks getting back up to the first step.

Compare the scan converted TV sent from Goldstone

with the same TV frame on the slow scan monitor at Honeysuckle Creek.

After and Before Scan Conversion





Goldstone – scan converted video at Houston

Scan converted picture. Kinescope of TV at Houston.

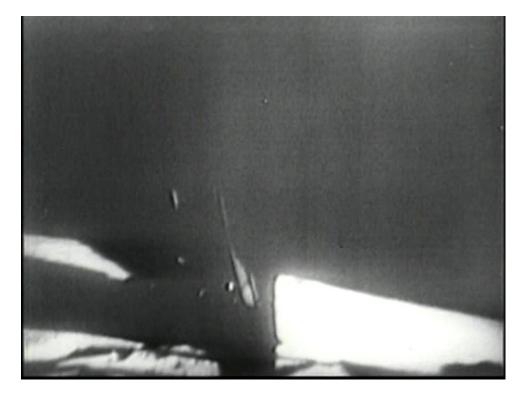
Honeysuckle Creek – slow scan TV monitor at Honeysuckle

Slow scan picture. Handheld 35mm SLR photo, taken at Honeysuckle Creek. (HSK-TV05)

GET 109:29:18 Armstrong installing the LEC on the secondary strut. Compare the scan converted TV sent from Goldstone

with a poor photo of the scan converted picture at Honeysuckle Creek.

Goldstone and Honeysuckle — Both Scan Converted



Goldstone – scan converted video at Houston

Scan converted picture, Kinescope of TV at Houston.



Honeysuckle Creek – scan converted video at Honeysuckle

Scan converted picture, Handheld 35mm SLR photo of monitor at Honeysuckle Creek. (HSK-TV01)

GET 109:22:40 Armstrong on the ladder.

Likewise, the TV as seen at Honeysuckle

is degraded by the time it reaches Houston.

After and Before Scan Conversion





Scan converted picture. Kinescope of TV at Houston.




Honeysuckle Creek – slow scan TV monitor at Honeysuckle

Slow scan picture. Handheld 35mm SLR photo, taken at Honeysuckle Creek. (HSK-TV03)

GET 109:25:30 Armstrong on the surface.

Honeysuckle Creek Scan Converted — as seen at both Houston and Honeysuckle



Honeysuckle Creek – scan converted video at Houston

Scan converted picture. Kinescope of TV at Houston.




Honeysuckle Creek – scan converted TV monitor at Honeysuckle

Scan converted picture.

Handheld 35mm SLR photo, taken at Honeysuckle Creek. (HSK-TV02)

GET 109:24:39 Armstrong on the footpad.

After and Before Scan Conversion



Goldstone – scan converted video at Houston.

Scan converted picture – sent in negative from Goldstone. ABC Network video feed from Houston.



Honeysuckle Creek – scan converted video at Houston.

Scan converted picture – from Honeysuckle. Kinescope of TV at Houston.



Honeysuckle Creek – slow scan TV monitor at Honeysuckle

Slow scan picture. Handheld 35mm SLR photo, taken at Honeysuckle Creek. (HSK-TV04)

GET 109:27:39

GET 109:27:40

GET 109:27:40

Armstrong deploys the Lunar Equipment Conveyor (LEC).

Even the excellent picture from the larger Parkes dish has lost some quality by the time it reaches Houston –

> compare with the pictures at Honeysuckle Creek.

After and Before Scan Conversion



Parkes – scan converted video at Houston


Scan converted picture. Kinescope of TV at Houston. Honeysuckle Creek – slow scan TV monitor at Honeysuckle

Slow scan picture. Handheld 35mm SLR photo, taken at Honeysuckle Creek. (HSK-TV06)

GET 109:31:00 Armstrong talking Aldrin down.

Parkes and Honeysuckle — Both Scan Converted





Parkes – scan converted video at Houston

Scan converted picture. Kinescope of TV at Houston.

Honeysuckle Creek – scan converted TV monitor at Honeysuckle

Scan converted picture. Handheld 35mm SLR photo, taken at Honeysuckle Creek. (HSK-TV14)

GET 110:02:50 Aldrin removes the cover of the Solar Wind Experiment.


And what was seen of the Parkes TV in Houston

compared with the only known Polaroid of the Parkes slow scan TV

(photographed at Sydney Video).

After and Before Scan Conversion





Parkes – scan converted video at Houston

Scan converted picture. Kinescope of TV at Houston.

Parkes – slow scan TV monitor at Sydney Video

Slow scan picture. 4 x 5" Polaroid taken at Sydney Video.

GET 109:52:40 Armstrong (foreground) and Aldrin unveil the plague. The slow scan video at Goldstone shows much greater shadow detail

than the scan converted Parkes picture as recorded at Houston.

After and Before Scan Conversion





Parkes – scan converted video at Houston

Scan converted picture. Kinescope of TV at Houston.

Goldstone – slow scan TV monitor at Goldstone

Slow scan picture. Mounted Polaroid, taken at Goldstone. (Photo with thanks to Bill Wood)

GET 110:41:48

Buzz (left) and Neil (right) as Buzz gives a reading on his oxygen levels.

Prepared by Colin Mackellar, Sydney, Australia – www.honeysucklecreek.net – December 2005

Points to consider when comparing the photographs

- Difference in antenna size and hence signal gain Honeysuckle Creek was 26m (85'); Parkes Radio Telescope and Goldstone DSS-14 each were 64m (210'). Parkes and Goldstone had an 8dB advantage over the smaller Honeysuckle antenna.
- **Different monitors** Slow scan 320 line 10fps versus the Scan converted NTSC 525 line 30fps.

• The photos taken under different conditions

- frames from kinescope recording made at the Houston Manned Space Flight Center in Houston.
- mounted Polaroid of slow scan monitor (Goldstone and Sydney Video)

 handheld Konica 35mm SLR photo of slow scan and scan converted monitors (Honeysuckle Creek) – with ambient light falling on the face of the monitors and room lights reflected also.

- **Degradation of video signal** from Honeysuckle and Parkes due to Australian domestic and trans-Pacific analogue satellite transmission.
- The NASA archive footage is kinescope rather than videotape.
- For some other stills taken at Honeysuckle, but not used here, see **www.honeysucklecreek.net/Apollo_11_EVA_stills**. Other than those Honeysuckle stills, this document contains every still photo of the tracking station monitors known as of December 2005.
- For a discussion of the TV, see www.honeysucklecreek.net/Apollo_11.
 (And see www.honeysucklecreek.net/dvds for details of the DVD of the Super 8 movie film shot at Honeysuckle during the EVA by Ed von Renouard.)

Acknowledgements

- **TV stills** taken from Mark Gray's Spacecraft Films DVD set of the NASA kinescope archive of the International TV Broadcast as recorded at Houston (except the TV still of Goldstone's picture at GET 109:27:39 taken from the ABC (US) Network recording of the EVA, as rebroadcast on "As it Happened" in 1989. Supplied by Bill Wood. NASA's archive footage has had the negative section corrected to positive.).
- Honeysuckle Creek 35mm stills photographed by Honeysuckle Creek Video Tech Ed von Renouard, scanned by Operations Supervisor John Saxon. Ed photographed both the the Fairchild 320 line slow scan monitor and the NTSC 525 line scan converted monitor. Some photographs were taken in real time, others immediately after the EVA from a replay of the scan converted Ampex video tapes.
- **Parkes still** Polaroid 4 x 5" photo taken at Sydney Video of the Fairchild 320 line slow scan monitor showing the Parkes slow scan TV, preserved by Bob Goodman. Scan provided by John Sarkissian at Parkes.

Goldstone stills

Image of Armstrong on ladder at 109:22:59 GET is NASA image S69-42583. Who took it is unknown – it appears to be a handheld photo taken of a scan converted monitor – possibly from a tape replay. The black bar across the photo suggest the shutter speed was incorrectly set, and the curved scan lines suggest it was taken fairly close to the convex surface of a CRT monitor.

Image at 110:41:48 GET – a ounted Polaroid taken at Goldstone by a Goddard PAO representative, preserved and scanned by Goldstone Unified S-band Lead Engineer Bill Wood.