

Annual Highlights of Results — from the — INTERNATIONAL SPACE STATION

Annual Highlights of Results from the International Space Station

Oct. 1, 2022 - Sept. 30, 2023

A product of the International Space Station Program Science Forum

This report was developed collaboratively by the members of ASI (Agenzia Spaziale Italiana), CSA (Canadian Space Agency), ESA (European Space Agency), JAXA (Japan Aerospace Exploration Agency), NASA, and Roscosmos. Visit the **Space Station Research Results Library** to find all previous and current editions of the *Annual Highlights of Results from the International Space Station*.



Executive Editor Jennifer Buchli

Managing Editors Pilar Archila, Ph.D. Jennifer Hamilton

Digital Editors Roger Weiss Ana Guzman

Graphic Designers Chris Getteau Barbara Lewis

Imagery Editor Raul Tijerina

Library Scientist Nekisha Perkins Subject Matter Expert Al Cofrin

Technical Editor Carrie Gilder

Video Editor Nicole Rose











Table of Contents

Introduction	1
Publication Highlights	
Biology and Biotechnology	10
Earth and Space Science	15
Human Research	20
Physical Sciences	25
Technology Development and Demonstration	29
List of Archived Space Station Publications	33
To Learn More	65



Letter From the Chief Scientist

In 2023, the International Space Station celebrated its 25th year of operations. Over the last 25 years, the space station has transformed into an orbiting laboratory with research capabilities that enable scientists from over 109 different nations to conduct over 3,300 groundbreaking experiments in an extreme and unique environment. The science enabled by the space station to date has led to transformative technologies through space-based innovations, improved human health on Earth and in space, supported technology developments for future exploration programs beyond low Earth orbit, and facilitated STEM-based programs to foster the development of tomorrow's leaders. Over the past year, the scientific resources for conducting research on station have been challenged by changes in flight plans and anomalies in transport vehicles, resulting in delays in science operations. Despite these challenges, approximately 500 investigations were conducted on space station and two Private Astronaut Missions were supported in 2023. This 2023 Annual Highlights of Results showcases a selection of breakthrough scientific achievements that represent the high quality and diverse research capabilities of the space station and investigative teams.

The International Space Station is planned to extend through 2030, after which it is expected commercially developed space stations will be viable destinations in low Earth orbit. The coming years of transition to commercial space stations will mark a new era of challenges to meet the growing needs of scientific research and commercial development. The station's scientific community embraces this new era of opportunity while continuing to maximize this one-of-a-kind orbiting laboratory for the benefit of humanity.

Jennifer Buchli, NASA, International Space Station Chief Scientist

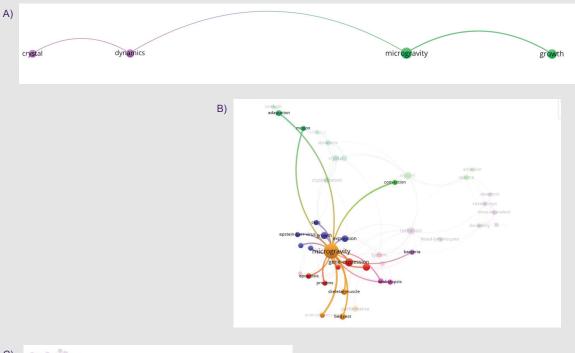
Dr. Meghan Everett, International Space Station Deputy Chief Scientist

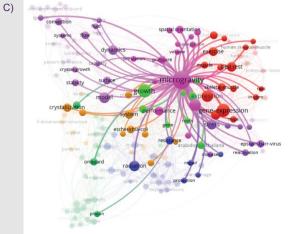
After 25 years of international collaboration operating the largest and most technologically advanced laboratory in low Earth orbit, the current decade of research results has seen thousands of researchers around the world completing their investigations, analyzing their data, and publishing their findings.

Through close examination of station client feedback obtained since 2002, station program managers, administration personnel, and technical staff have improved their processes and software tools to enhance communication with research teams for better in-flight data collection and sample return. These refinements affect experiment results and the conclusions researchers draw. The enhanced planning and coordination of investigation launch, stowage, crew time allocation, accessibility to station's research capabilities (i.e., facilities), and data delivery are critical to the effective operation of scientific projects for accurate results to be shared with the scientific community, sponsors, legislators, and the public.

Over 3,700 investigations have operated since Expedition 1, with more than 250 active research facilities, the participation of more than 100 countries, the work of more than 5,000 researchers, and over 4,000 publications. The growth in research (Figure 1) and international collaboration (Figure 2) has prompted the publication of over 560 research articles in top-tier scientific journals with about 75 percent of those groundbreaking studies occurring since 2018 (Figure 3).

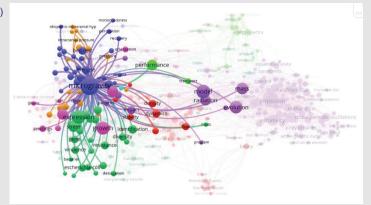
Bibliometric analyses conducted through VOSviewer¹ measure the impact of space station research by quantifying and visualizing networks of journals, citations, subject areas, and collaboration between authors, countries, or organizations. Using bibliometrics, a broad range of challenges in research management and research evaluation can be addressed. The network visualizations, stacked charts, and line graphs provided in this introduction demonstrate the growth and influence of station research.







D)

Figure 1. Bibliometric mapping of station research growth over time. Count of the keyword microgravity co-occurring at least five times with other research keywords at different time periods. A) 1999-2005: n=11; B) 2006-2011: n=49; C) 2012-2017 n=69; D) 2018-Sep. 2023: n=115. The node size represents the number of publications containing the research keywords (larger nodes = more publications), the distance between nodes represents relatedness between research keywords, and the colors represent different research areas.







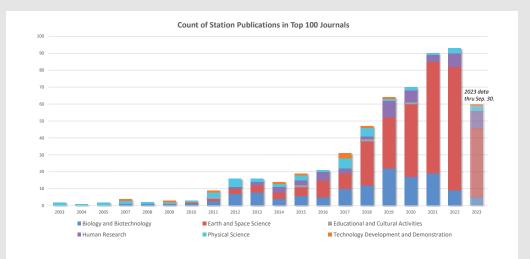


Figure 3. Count of publications reported in journals ranked in the top 100 according to global standards of Clarivate. A total of 567 top-tier publications through the end of FY-23 are shown by year and research category.

In this year's edition of the *Annual Highlights of Results*, we report findings from a wide range of topics in biology and biotechnology, physics, human research, Earth and space science, and technology development – including investigations about plant root orientation, tissue damage and repair, bubbles, lightning, fire dynamics, neutron stars, cosmic ray nuclei, imaging technology improvements, brain and vascular health, solar panel materials, grain flow, as well as satellite and robot control.

The findings highlighted here are only a small sample representative of the research conducted by the participating space agencies – ASI (Agenzia Spaziale Italiana), CSA (Canadian Space Agency), ESA (European Space Agency), JAXA (Japanese Aerospace Exploration Agency), Roscosmos, and NASA - on station in the past 12 months.

Many more studies in fiscal year (FY-23) revealed remarkable results, such as finding reduced fat accumulation in the bone marrow (MARROW), identifying gene mutations, that preserve muscle (Molecular Muscle), improving optical beams for enhanced communication between spacecraft and ground stations (SOLISS), detecting bacterial antibiotic resistance during spaceflight (Plazmida), observing abnormal cell division of human neural stem cells (STaARS Bioscience-4), among others. A full list of all the publications collected in FY-23 can be found at the end of this report.

A publicly accessible database of space station investigations and publications can be found in the Space Station Research Explorer (SSRE) website, and all editions of the *Annual Highlights of Results from the International Space Station* can be found through the Space Station Research Results Library.

Between Oct. 1, 2022, and Sept. 30, 2023, we identified a total of **330** articles associated with station research. Of these 330 articles, 268 appeared in peer-reviewed journals, 59 in conference proceedings, and 3 in gray literature such as books, magazines, technical reports, or patents. Articles are also categorized based on how authors obtained their results. There were 204 publications that reported direct implementation of the science aboard station (i.e., Results), 37 that reported development of the payload prior to operation on station (i.e., Flight Preparation), and 89 that emerged as follow-ups to station science (i.e., Derived). Because derived articles are new scientific studies generated from shared data, derived science is an additional return on the investment trusted to station science. For FY-23, this return on investment was 27 percent. Full definitions of these publication types (i.e., Results, Flight Preparation, and Derived) categories can be found on page 8 of this report.

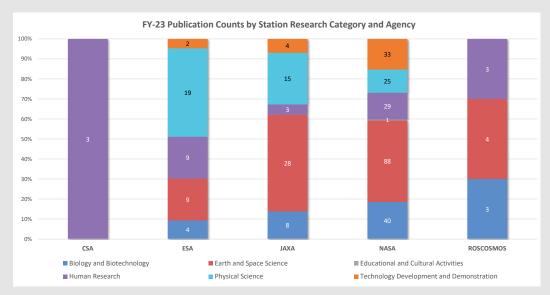


Figure 4. Count of publications by agency and station research category. A total of 330 articles were collected in FY-23.

Figure 4 shows a stacked chart with the count of articles collected in FY-23 broken out by space agency and research category. In summary, we found three articles for CSA, 43 articles for ESA, 58 articles for JAXA, 10 articles for Roscosmos, and 216 articles for NASA. Of the 330 articles collected in FY-23, 66 were articles published prior to Oct. 1, 2022.

MEASURING SPACE STATION IMPACTS

The significant impact of sustained international multidisciplinary research in microgravity can be observed through the findings published in world-class scientific journals that adhere to a rigorous scientific peer-review process.

With the assistance of *Clarivate*, a global database that collects publication and journal information for annual journal ranking and metrics, we identified the top findings produced by station researchers. One parameter, the journal's Eigenfactor Score², ranks each journal based on readership and influence, including the different citation standards of each discipline.

From Oct 1, 2022, to Sept 30, 2023, 78 articles appeared in top-tier journals. Of those 78 articles, 21 were reported in top 20 journals (see Table 1).

In addition to the research diversity and top-tier results obtained from station, a comparison of station science to global

Clarivate Analytics [®] Rank		Journal (Number of Publications in FY-23)			
ISS Publications in Top 20 Sources	1	Nature Communications (3)			
	2	Nature (2)			
	3	Scientific Reports (7)			
	4	Science (1)			
	5	PLoS ONE (1)			
	15	Physical Review Letters (5)			
	16	Science Advances (1)			
	18	International Journal of Molecular Sciences (6)			
ISS Publications in Top 100 Sources	25	Frontiers in Immunology (1)			
	30	Cell Reports (1)			
	31	Monthly Notices of the Royal Astronomical Society (22)			
	33	Astrophysical Journal (19)			
	36	Advanced Energy Materials (1)			
	42	Frontiers in Microbiology (2)			
	49	Sensors (1)			
	64	Geophysical Research Letters (2)			
	80	Remote Sensing (1)			
	89	Optics Express (1)			
	95	Frontiers in Plant Science (1)			

Table 1. A total of 78 articles were published in top-tier journals in FY-23: 21 articles in top 20 (green) and 57 articles in top 100 (yellow). Data ranked according to Clarivate Journal Citations Reports (JCR) Eigenfactor score.

and US standards of category-normalized citation impact (i.e., adjusted impact of a publication based on its research area) shows greater influence of station science since 2010 compared to other research endeavors taking place domestically or internationally. The authority of station research was particularly prominent in 2019, and it continues to hold its place in the scientific community to date. Figure 5 illustrates this important comparison.

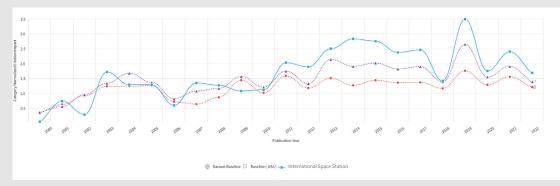


Figure 5. Citation impact (normalized by research area) of station science publications compared to national and global standards.

 West JD, Bergstrom TC, Bergstrom CT. The Eigenfactor Metrics™: A Network approach to assessing scholarly journals. College and Research Libraries. 2010;71(3). DOI: <u>10.5860/0710236</u>. The high impact of space station is in great part attributed to the researchers who conduct transformative science in low Earth orbit. As shown in Table 2, four studies published in FY-23 have already received much acclaim from others in their field.

Investigation	Category	Space Agency	Publication Title and Journal	Publication Type	Citations
Neutron star Interior Composition Explorer (NICER)*	Earth and Space Science	NASA-SMD	Polarized x-rays constrain the disk-jet geometry in the black hole x-ray binary Cygnus X-1, <i>Science.</i>	Derived	20
EML Batch 1 - NEQUISOL Experiment	Physical Science	ESA	Anomalous kinetics, patterns formation in recalescence, and final microstructure of rapidly solidified Al-rich Al-Ni alloys, <i>Acta Materialia</i> .	Results	13
Cold Atom Lab	Physical Science	NASA-BPS	A space-based quantum gas laboratory at picokelvin energy scales, <i>Nature Communications.</i>	Results	9
Mini-EUSO	Earth and Space Science	Roscosmos-ASI- ESA	Observation of night-time emissions of the Earth in the near UV range from the International Space Station with the Mini-EUSO detector, <i>Remote Sensing of</i> <i>Environment</i> .	Results	5

Table 2. List of articles published in FY-23 that have been widely recognized in a short period of time. *NICER reported two additional FY-23 publications with over 10 citations.

Advancements in technology and research on station have inspired students all over the world to pursue STEM careers, encouraged researchers to explore bold questions, and incentivized economies through the initiation of businesses in the space industry. While some of the most decisive steps toward space commercialization are recent, researchers from small and large companies, academic institutions, and government agencies have been conducting experiments in space since 2005 through the International Space Station National Lab. Today, the hard work is paying off. In FY-23, we collected 39 publications from investigations sponsored by National Lab with fascinating results in droplet behavior for the improvement of condensing systems (Drop Vibration), the reliable use of a genome examination and editing tool (Ax-1 CRSPR), the identification of specific gut bacteria involved in bone loss (Rodent Research-5), the use of neural networks for improved image analysis (Spaceborne Computer-2), and much more. In addition to the accomplishments of the International Partners and NASA on space station, National Lab's alternative route to send investigations to space have demonstrated that new paths can be explored to expand research in microgravity for the advancement of science and benefit of humanity.

EVOLUTION OF SPACE STATION RESULTS

The archive of Space Station investigations went online in 2004. Since that time, changes to methods for tracking investigations and publications have been implemented, including increased differentiation between research disciplines and a re-characterization of publication fields. Currently, the following publication types are included in the Program Science Toolbox:

- **Flight Preparation Results publications about the development work performed for the investigation, facility, or project prior to operation on the Space Station.**
- Station Results publications that provide information about the performance and results of the investigation, facility, or project as a direct implementation on station or on a vehicle to space station.
- Derived Results publications that use data from an investigation that operated on ISS, but the authors of the article are not members of the original investigation team. Derived Results articles have emerged as a direct outcome of the open-source data initiative, which gives access to raw data for new researchers to analyze and publish innovative results, expanding global knowledge and scientific benefits.
- Patents applications filed based on the performance and results of the investigation, facility, or project on station, or on a vehicle to space station.
- Related publications that lead to the development of the investigation, facility, or project.

LINKING SPACE STATION BENEFITS

Space Station research results lead to benefits for human exploration of space, benefits to humanity, and the advancement of scientific discovery. This year's *Annual Highlights of Results from the International Space Station* includes descriptions of just a few of the results that were published from across the ISS partnership during the past year.



Space station investigation results have yielded updated insights into how to live and work more effectively in space by addressing such topics as understanding radiation effects on crew health, combating bone and muscle loss, improving designs of systems that handle fluids in microgravity, and determining how to maintain environmental control efficiently.



Results from the space station provide new contributions to the body of scientific knowledge in the physical sciences, life sciences, and Earth and space sciences to advance scientific discoveries in multi-disciplinary ways.



Space station science results have Earth-based applications, including understanding our climate, contributing to the treatment of disease, improving existing materials, and inspiring the future generation of scientists, clinicians, technologists, engineers, mathematicians, artists, and explorers.

Advanced Plant Habitat (APH) flight unit at NASA's Kennedy Space Center in Florida. This is an exact replica of the unit that was delivered to space station for its first investigation, Plant Habitat-01. Developed by NASA and ORBITEC, the APH is the largest plant chamber built for NASA to conduct automated plant growth studies on station. NASA ID: jsc2020e003415.

46

10

8

J703

J70

1111111

The space station laboratory provides a platform for investigations in the biological sciences that explores the complex responses of living organisms to the microgravity environment. Lab facilities support the exploration of biological systems, from microorganisms and cellular biology to the integrated functions of multicellular plants and animals. From the beginning of station to date, more than 900 articles have been published in the area of Biology and Biotechnology.

The Billing Control of the Billing Control of

The NASA investigation Biotube-Magnetophoretically Induced Curvature in Roots (Biotube-MICRO) examines how plant amyloplasts, which are involved in the production

of starch and plant root orientation, respond to magnetic gradients in microgravity. On Earth, amyloplasts are dense particles that sediment in the direction of gravity, inducing the downward growth of plant roots. The presence of magnetic gradients additionally displaces amyloplasts and induces curvature.

In a recent study published in *Scientific Reports*, researchers used *Brassica rapa* seeds to understand the effect of magnetic gradients on transcriptional responses of genes related to growth, metabolism, auxin (hormones), and stress in microgravity. A strong magnetic gradient was generated using ferromagnetic wedges that exceeded the magnetic force to which plants respond. Researchers expected the roots to curve away from the wedges.




Figure 6. Germination and root curvature of *Brassica rapa* seeds in microgravity. *Image adopted from Hasenstein, Scientific Reports.*

Researchers compared the germination, root curvature, and transcription of 16 genes in four tissue types of seedlings grown in space versus seedlings grown on the ground in static and clinorotated conditions, taking into account the magnetic and non-magnetic fields in which the seeds were placed. Results showed that the presence of a magnetic field did not affect germination but did induce curvature (Figure 6). However, curvature also occurred in nonmagnetic chambers, presumably in response to hydrotropism. Magnetic fields in space also did not affect transcription activity involved in metabolism, indicating that magnetic fields are not detrimental to plants.

However, the size of amyloplasts increased in microgravity but decreased during the clinorotation condition on the ground. This outcome indicates that plants perceive gravity, but ground control experimentation is not a suitable replacement for research conducted under weightlessness. These results call for more investigation on the role of starch metabolism to develop scientists' understanding of how space affects plant root growth in a weightless environment.

It is worth highlighting that the crew was not involved in the operation of this experiment because all procedures were controlled remotely from the ground. High-tech systems on-board station allow researchers to monitor their experiments remotely and obtain reliable results without involving crew time.

Hasenstein KH, Park MR, John SP, Ajala C. High-gradient magnetic fields and starch metabolism: Results from a space experiment. Scientific Reports. 2022 October 29; 12(1): 18256. DOI: <u>10.1038/s41598-022-22691-2</u>.



The Roscosmos and NASA investigation Tissue Regeneration - Bone Defect (Rodent Research-4 CASIS) examines the processes,

changes, and outcomes of wound healing after exposure

to microgravity. Effective tissue repair after injury could result in fewer health complications and reduced costs. While the main objective of the overall investigation is to learn about regeneration and healing of bone tissue, a recent study published in *The International Journal of Molecular Sciences* focuses on the healing of skin tissue.

In the new study, researchers analyzed the connective tissue from the thigh dermis of 40 mice (10 in microgravity and 30 in multiple control groups) after ~23 days of spaceflight. Connective tissue in the dermis plays a significant role in adaptation to different gravity conditions, with its fibers (type-I and type-III collagens) providing the structure, strength, and elasticity for the skin. Mast cells in connective tissue assist in fiber reconstruction of the dermis and other internal organs through the secretion of proteins, enzymes, and growth factors.

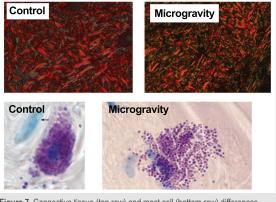


Figure 7. Connective tissue (top row) and mast cell (bottom row) differences between control and microgravity samples. *Image adopted from Shishkina, International Journal of Mofecular Life Sciences.*

Compared to control mice, experiment mice sent to space showed increased interfascicular spaces in the connective tissue, shorter and tangled fibers forming a cellular web, and more type-III fibers than type-I fibers (Figure 7). Disappearance of reticular fibers around the mast cells and more degranulation were also observed. Although the size of mast cells in the spaceflight group remained the same as that in controls, the mast cells showed protuberances as well as excess secretion of small granules after microgravity exposure. According to the researchers, these changes to mast cells may indicate a more active granule metabolism or an adaptation to gravity changes.

This pioneering study characterizes the structure of supporting connective tissue in mice after spaceflight. Its results are an initial step toward discovering the mechanisms of tissue remodeling, which could lead to the treatment of degenerated tissue through the development of pharmaceuticals that assist the renewal of connective tissue in diseased organs.



In 2021, the ESA investigation Space Omics Analysis of the Skin Microbiome of Diabetic Foot Ulcers (Ice Cubes #9 – Project Maleth) from the Mediterranean country

Malta, conducted its first biomedical science experiment in space to examine the effects of spaceflight and microgravity on human skin tissue microbiome.

Malta has a high prevalence of diabetes. Patients suffering from this disease have reduced blood flow to their extremities and develop nerve damage that results in weakness and numbness of the hands and feet. Consequently, up to 25 percent of patients develop diabetic foot ulcers (DFU) that can become infected. The microbiome present in

Shishkina VV, Kostin A, Volodkin A, Samoilova V, Buchwalow I, et al. The remodeling of dermal collagen fibrous structures in mice under zero gravity: The role of mast cells. International Journal of Molecular Sciences. 2023 January 18; 24(3): 1939. DOI: <u>10.3390/ijms24031939</u>.

these ulcers forms a biofilm that makes the host's immune system and systemic antibiotics unable to penetrate the ulcer, making it very difficult to treat. Infected and untreated DFUs may progress into bone infections (i.e., osteomyelitis) that would require amputation to save the patient.

Astronauts, like diabetics, develop thinner and drier skin susceptible to damage while their compromised immune system further delays wound recovery. The similarities in skin profiles between astronauts and diabetics allow researchers to understand bacterial diversity in DFUs under two environmental conditions, Earth and microgravity.



Figure 8. Mixed bacteria culture from a diabetic foot ulcer obtained before spaceaflight. NASA ID: jsc2021e0933545

In the most recent study published in *Heliyon*, researchers obtained six skin tissue samples (Figure 8) along with its microbiome from Type-

2 diabetes patients with DFUs with the goal of identifying differences in the microorganisms using 16S rRNA gene sequencing. Analyses revealed different sample structures between tissue types, more similarity and clustering in the Earth control samples, and more diversity of bacterial species without clustering in the microgravity samples. Additional analyses showed that certain bacteria survive, adapt, and thrive more in station's DFU tissue samples. In particular, a high abundance of *Pseudomonas* and *Morganella* was identified.

The data collected through this investigation is now part of the GeneLab repository. Subjecting skin tissue to microgravity helps researchers understand the adaptation and survival of disease-causing bacteria to improve wound healing in diabetic patients and astronauts under the stresses of disease or space.



Through multiple JAXA investigations on station – Transcriptome analysis and germ-cell development analysis of mice in the space (MHU-1), Mouse Habitat Unit

Technical Verification (MHU-4), and Mouse Habitat Unit-5 (MHU-5) – researchers are examining physiological and gene expression changes in mice after exposure to partial and full microgravity.

Although more than 40 percent of the human body's total mass is comprised of skeletal muscle, little is known about how different levels of mechanical loading and unloading impact the cellular and molecular processes of muscle fibers. Given that muscle wasting conditions are associated with loss of strength, deformity, disability, and increased mortality, this new station research could greatly benefit the development of countermeasures for

Gatt C, Tierney BT, Madrigal P, Mason CE, Beheshti A, et al. The Maleth program: Malta's first space mission discoveries on the microbiome of diabetic foot ulcers. Heliyon. 2022 December; 8(12): e12075. DOI: <u>10.1016/j.heliyon.2022.e12075</u>.

astronauts and treatments for patients on Earth.

In a study recently published in *Communications Biology*, researchers sought to investigate how skeletal muscle myofibers (slow-twitch and fast-twitch) in calf muscles responded to different levels of gravity (Earth artificial gravity, lunar gravity, and microgravity) to better understand protein regulation and degradation. In particular, researchers wanted to learn whether lunar gravity (i.e., one-sixth of Earth gravity) was enough to retain healthy muscle fibers. These results demonstrated that lunar gravity meets the minimum gravitational threshold needed to prevent full muscle atrophy. However, the transcriptome of mice in lunar gravity resembled that of mice in microgravity more than mice in artificial Earth gravity or ground controls. This result suggested that the expression of some genes is better regulated by a gravitational load higher than one-sixth gravity. Finally, researchers found that lunar gravity, like microgravity, induces slow-tofast myofiber transitions. That is, there was downregulation of genes associated with mitochondrial function and ATP production in

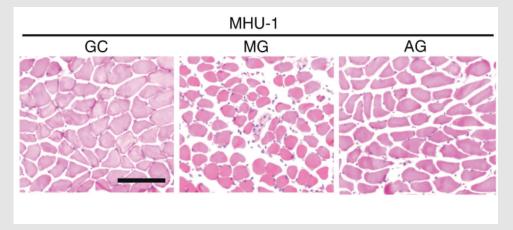


Figure 9. Cross-section of calf muscle in mice. Muscile fiber sfrom ground control (GC) and lunar gravity (AG) were more alike than to muscle fibers exposed to microgravity (MG). Image adopted from Hayashi, Communications Biology.

Researchers used the Multiple Artificial-gravity Research System (MARS) on the space station to manipulate the level of gravity and examine skeletal muscle changes in 24 young male mice after one month of exposure to the different gravitational loads.

Researchers conducted histological and RNA sequencing analyses approximately two days after landing and found a 40 percent reduction in myofiber size in the MG group but not in the AG or GC groups (Figure 9).

mice exposed to microgravity and lunar gravity, consequently affecting muscle metabolism to support contractions.

Through this study, researchers demonstrated that an artificial gravity system is critical to understanding the response of muscle fibers and improve therapies for skeletal muscle health in astronauts.

Hayashi T, Fujita R, Okada R, Hamada M, Suzuki R, et al. Lunar gravity prevents skeletal muscle atrophy but not myofiber type shifts in mice. Communications Biology. 2023 April 21; 6(1): 424. DOI: <u>10.1038/s42003-023-04769-3</u>.

Scanning electron image of monospecies biofilm isolated from the space station. The image was colored to visualize the bacterial cells (orange) embedded in the biofilm matrix (blue). The ESA-Biofilms investigation studies bacterial biofilm formation and antimicrobial properties of different metal surfaces under microgravity. NASA ID: jsc2023e010175

The position of the space station in low Earth orbit provides a unique vantage point for collecting Earth and space science data. From an average altitude of about 400 kilometers, details in such features as glaciers, agricultural fields, cities, and coral reefs in images taken from the space station can be combined with data from orbiting satellites and other sources to compile the most comprehensive information available. Even with the many satellites now orbiting in space, the space station continues to provide unique views of our planet and the Universe. From the beginning of station to date, more than 900 articles have been published in the area of Earth and Space Science.

The Roscomos-ASI-ESA investigation **Multiwavelength Imaging New Instrument for the Extreme Universe Space Observatory (Mini-EUSO)** is a state-of-the-art multipurpose telescope designed to

examine terrestrial, atmospheric, and cosmic ultraviolet emissions raining down on Earth. Its optical system of 36 multianode photomultiplier tubes capable of detecting single photons allow exceptional imaging during day/night and night/ day transitions (Figure 10). Mini-EUSO is the first mission of a larger program (JEM-EUSO) with about 300 scientists from 16 countries.

In FY-23, five publications described the advanced technology of the telescope. In one of the publications, released in the *Journal of Physics: Conference Series*, researchers demonstrated the proper functionality of Mini-EUSO, with regular collection of ultraviolet emissions data since 2019.




Figure 10. Mini-EUSO mock-up displaying three main compartments (optics, focal surface, and data acquisition). Image adopted from Marcelli, Journal of Physics: Conference Series.

Air showers, a cascade of ionized particles and electromagnetic radiation that produce a streak of fluorescent light when ultrahigh-energy cosmic rays enter the Earth's atmosphere, have been studied by ground telescopes located in the Northern and Southern hemispheres. Observing the fluorescent light from space with a telescope such as Mini-EUSO allows researchers to determine the energy of the cosmic rays, the arrival direction, and the position of the shower.

The high spatial and temporal resolution of Mini-EUSO provides the capability to study Transient Luminous Events (TLEs), Emission of Light and Very Low Frequency perturbations due to Electromagnetic Pulse Sources (ELVES), meteors, strange quark matter, space debris, marine phytoplankton bioluminescence, marine pollution, geomagnetic disturbances, ultra-high energy cosmic rays, and climate effects.

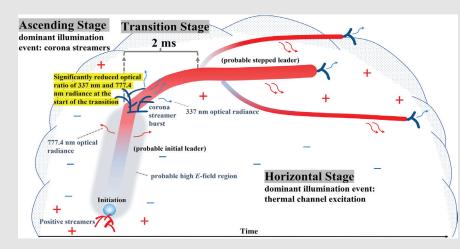


The ESA investigation Atmosphere-Space Interactions Monitor (ASIM), which has been installed externally on the

station's Columbus module since early 2018, monitors thunderstorm activity and its impact on the Earth's atmosphere and climate. From the

Earth's atmosphere and climate. From the top of station without cloud obstacles, ASIM can better detect different types of transient luminous events such as blue jets, red sprites, green ghosts, halos, and ELVES to provide indepth data of these high energy emissions.

Marcelli L, Battisti M, Belov A, Bertaina M, Cambiè G, et al. The Mini-EUSO telescope on board the ISS: in-flight operations and performances. Journal of Physics: Conference Series. 2022 November; 2374 (1): 012048. DOI: <u>10.1088/1742-6596/2374/1/012048</u>



electric charge in the main leader channel has reached its maximum.

Additional cloud-to-ground measurements reported similar transitions from upward and stepped leaders (i.e., lightning that develops downward in quick steps), suggesting a connection. Researchers

Figure 11. Diagram showing the stages of in-cloud lightening development. Image adopted from Huang Geophysical Research Letters.

This advanced technology provides weather information to alert communities, martime vessels, and aircraft in the path of dangerous storms. A NASA ScienceCast video further demonstrated all the benefits of this investigation.

In a new study published in the journal of Geophysical Research Letters, researchers combined radio signals and optical imaging to study the transition of 30 in-cloud flashes in detail. Researchers identified lightning changes that transitioned from upward leaders (i.e., positively charged "cold" lightning initiated and rising from a tall building, tower, or wind turbine) to scattered horizontal emissions across the clouds (Figure11). From space, this phenomenon was observed as blue radiance that rapidly dissipated at the onset of the transition compared to red radiance that remained virtually unchanged. An observation of reduced blue/red optical ratio coinciding with initial breakdown pulses (i.e., early electromagnetic field pulses emitted by lightning), led researchers to suggest that changes in the electromagnetic field form large currents of leader channels. Therefore, lightning transitions may begin when the

hypothesize that upward and stepped leaders have different physical properties.



The NASA investigation Neutron star Interior Composition Explorer (NICER) analyzes neutron stars, bright star residues that remain after the explosion of massive stars, providing new

insights into their nature and behavior. NICER also includes the Station Explorer for X-ray Timing and Navigation Technology (SEXTANT) to demonstrate a GPS-like capability by detecting bright millisecond pulses in the cosmos (i.e., pulsars) to enable autonomous navigation throughout the solar system and beyond.

In a new study published in *The Astrophysical Journal*, researchers updated mathematical models of timing accuracy to investigate the rotational period of six pulsars. This study was a significant undertaking from an international collaboration of six countries (Chile, the Netherlands, France, Germany, Poland, Japan, and the US). The accurate measurement of

Huang A, Cummer S, Pu Y, Chanrion O, Neubert T, et al. Transition in optical and radio features during the early development of negative intracloud leader. Geophysical Research Letters. 2022 November 28; 49(22): e2022GL100594. DOI: <u>10.1029/2022GL100594</u>.

pulsars' rotational period allows researchers to infer their properties and prompt their classification. Additionally, precise timing calculations allow researchers to examine the potential effects of pulsar rotation on gravitational waves.

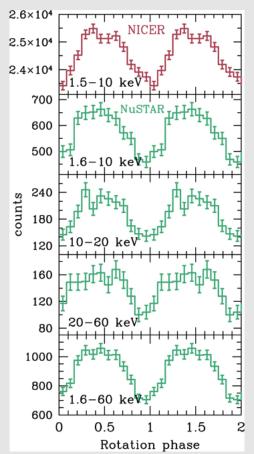


Figure 12. Two rotation cycles for one of the five pulsars examined by NICER and NuSTAR. Data from multiple space instruments allowed researchers to adjust previous calculations to better understand the spinning of neutron starts. *Image* adopted from Ho, The Astrophysical Journal.

Through calculations of multiple data obtained from NICER, Chandra, and NuSTAR, researchers reported new, corrected rotation numbers for two pulsars by considering when the actual pulse occurred and the time of arrival of the pulse to Earth (Figure 12). Additionally, the timing baselines of three pulsars were extended three to four times over previous calculations. For a young energetic pulsar, researchers detected 15 glitches over 4.5 years of data collection. These glitches in pulsar monitoring denote timing irregularities that may result from detached superfluid vortices.

These advances in precise measurement enhances the understanding of pulsar properties and their effects on our solar system and planet.



The JAXA investigation CALorimetric Electron Telescope (CALET) is a high-resolution particle detector able to distinguish different types of particles from cosmic rays and

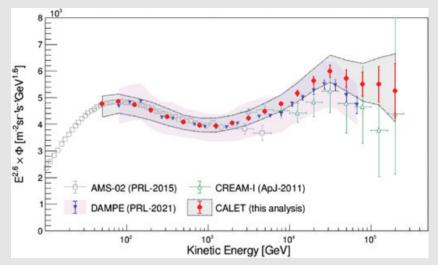
dark matter. It includes an imaging and a total absorption calorimeter to measure energy loss and to observe the paths of highenergy cosmic ray nuclei. The hardware was launched to station in 2015 and installed on the Japanese Experiment Module Exposure Facility. Analysis of CALET data provides new insight into the source of cosmic rays, the nature of energy particle acceleration mechanisms, and the characteristics of interstellar space in our galaxy.

In a new study published in *Physical Review Letters*, through an extensive collaboration between Japan, Italy, and the United States, researchers examined helium particles from a large energy interval (~40 Giga-electronvolts to ~250 Tera-electron-volts) collected from 2015 to 2022. CALET measurements demonstrated that the helium spectrum fluctuates from lower to higher energy, and its

Ho WC, Kuiper LM, Espinoza CM, Guillot S, Ray PS, et al. Timing six energetic rotation-powered X-ray pulsars, including the fast-spinning young PSR J0058-7218 and Big Glitcher PSR J0537-6910. The Astrophysical Journal. 2022 November 1; 939(1): 7pp. DOI: <u>10.3847/1538-</u> 4357/ac8743.

most significant deviation shows energy increases (Figure 13). These measurements agree with other space instruments such as PAMELA, AMS-02, DAMPE, and CREAM.

Unexpectedly, researchers found that at lower energies (slow-moving particles), there was a "hardening" of the spectrum – more helium nuclei than expected were found, whereas at higher energies (fast-moving particles), less helium was found. The presence of





these "features" (increase and decrease of the particle flux depending on the energy) allowed researchers to assess which statistical model best explained these trends.

This study allows researchers to understand how cosmic rays travel and propagate through the galaxy, providing additional discrimination between the theoretical models proposed to explain their behavior and improve our understanding of cosmic ray origins.

Adriani O, Akaike Y, Asano K, Asaoka Y, Berti E, et al. Direct measurement of the cosmic-ray helium spectrum from 40 GeV to 250 TeV with the Calorimetric Electron Telescope on the International Space Station. Physical Review Letters. 2023 April 27; 130(17): 171002. DOI: <u>10.1103/PhysRevLett.130.171002</u>.

The CSA investigation **Space Health** utilizes the **Bio-Monitor** system for physiological monitoring before, during, and after a mission to the space station to assess the effect of space travel on heart health. NASA ID: jsc2022e062020.

Æ

Space station research includes the study of risks to human health that are inherent in space exploration. Many research investigations address the mechanisms of these risks, such as the relationship to the microgravity and radiation environments as well as other aspects of living in space, including nutrition, sleep, and interpersonal relationships. Other investigations are designed to develop and test countermeasures to reduce these risks. Results from this body of research are critical to enabling missions to the lunar surface and future Mars exploration missions. From the beginning of station to date, more than 800 articles have been published in the area of Human Research.



The CSA investigation Cardiac and Vessel Structure and Function with Long-Duration Space Flight and Recovery (Vascular Echo) studies the effect of spaceflight on the stiffening of blood vessels,

which can lead to elevated blood pressure and the progression of cardiovascular conditions.

In a brief communication published in Aerospace Medicine and Human Performance, researchers compared two different types of ultrasound technologies (traditional 2D and advanced 3D) to see if imaging quality differences would reveal the effectiveness of a countermeasure used to reduce cephalad (headward) fluid shifts in space (i.e., venoconstrictive thigh cuffs). Due to its manual operation, traditional 2D ultrasound has resulted in measurement errors that impact the reproducibility of the studies.

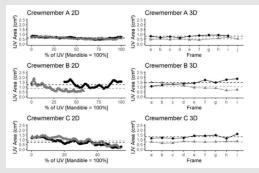


Figure 14. 2D and 3D imaging of the internal jugular vein in three crew members. 2D imaging was unreliable and it did not allow researchers to detect differences between baseline (black) and the effect of wearing thigh cuffs (gray). Image adopted from Patterson, Aerospace Medicine and Human Performance. In the study, researchers revealed that motorized and semi-automated 3D ultrasound identified a 35 percent size reduction of the internal jugular vein after three crewmembers wore thigh cuffs for four hours during spaceflight (Figure 14). These changes were missed by the 2D option. The finding indicates that 3D ultrasound can more adequately measure cardiovascular anatomy than 2D ultrasound and demonstrates that venous congestion (i.e., pooled blood in lower extremities not flowing to the heart) is effectively diminished by thigh cuffs.

The large probe head, constant scan speed, and fixed contact with crucial body parts make the motorized 3D ultrasound superior to standard 2D technologies. This research demonstrates that 3D ultrasound allows non-expert sonographers to take precise measurements of challenging body parts to accurately assess vascular changes during spaceflight.



The ASI instrument Light Ions Detector for ALTEA (LIDAL), installed in the Columbus module in January 2020,

was designed to measure cosmic particles, light and heavy ions from phosphorous

(P) to iron (Fe), in a wide range of energies. In a new study published in *Life Sciences in Space Research*, researchers report on the functionality of the instrument.

Patterson C, Greaves DK, Robertson AD, Hughson RL, Arbeille P. Motorized 3D ultrasound and jugular vein dimension measurement on the International Space Station. Aerospace Medicine and Human Performance. 2023 June 1; 94(6): 466-469. DOI: <u>10.3357/</u> <u>AMHP.6219.2023</u>.

LIDAL takes into account the position of the detector inside station, which was moved along station's axes X, Y, and Z, the geomagnetic region (high/low latitude), and time-of-flight (ToF) of detected ions. The time-of-flight parameter adds information about the kinetic energy or velocity of the particles, enhancing the recognition of ions fundamental to understanding the

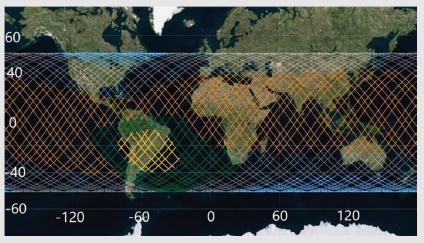


Figure 15. Regions of high latitude in blue, low latitude in orange and the excluded South Anomaly (SAA) region in yellow and green. *Image adopted from Di Fino, Life Sciences in Space Research*.

effects of radiation on the human body.

LIDAL upgrades the particle detection capabilities of a previous investigation, ALTEA, by using three Silicon Detector Units between two plastic scintillators for the fast timing of ToF measurement. These enhancements increase the sensitivity to cosmic ray ions for improved data acquisition.

Initial measurements of LIDAL with 17 months of data collection confirm the highly variable radiation field of station. Researchers found that the measurements of particles differ depending on the orientation of the detector due to the shielding arrangement of station. This study distinguished, for the first time, forward particles arriving to station from Earth and backward particles going to Earth from station. The radiation field peculiarities depended on whether particles were influenced by the Earth's shadow or passed through more mass inside the station as shown by LIDAL measurements. Additionally, flux and dose rate values are lowest at low latitudes and highest at high latitudes (Figure 15), but the total integrated dose is larger at low latitudes because the space station

spends more time near the equator.

The LIDAL detector system allows the conversion of measurements from particle charge and velocity to radiation risk indices to enable researchers to determine the level of radiation exposure for crewmembers and devise countermeasures.



The ESA and Roscosmos investigation **Brain-DTI** measures structural and functional changes in the brain after spaceflight to search for clues of adaptation to microgravity,

especially in areas of the brain involved in visual perception, balance, and orientation.

In a new study published in *Communications Biology*, researchers examined brain functional connectivity changes of cosmonauts (Figure 16) after spaceflight and eight months later to learn which changes remained and which changes reverted to baseline. Functional connectivity, estimated through resting-state functional MRI, refers to the coordinated function that exists between

Di Fino L, Romoli G, Amantini GS, Boretti V, Lunati L, et al. Radiation measurements in the International Space Station, Columbus module, in 2020-2022 with the LIDAL detector. Life Sciences in Space Research. 2023 May 6; epub: 30pp. DOI: <u>10.1016/j.</u> <u>Issr.2023.03.007</u>.

different regions of the brain. For example, distinct areas of the brain work in concert to enable walking or reading.

Previous studies have revealed structural and functional changes after months in microgravity. Some of these findings are associated with microgravity-induced fluid shifts, such as larger ventricles, redistribution of cerebrospinal fluid, while other findings rather suggest possible neural adaptation, including gray and white matter increases in sensorimotor areas, and reduced activity of the vestibular system. In the current work, the researchers explored functional connectivity changes in a resting state that suggested adaptation in areas of vestibular and motor function as well as multisensory integration.

An assessment of brain activity while at rest in 15 cosmonauts revealed decreased functional connectivity after spaceflight in the left posterior cingulate cortex, an area involved in change detection, longterm memory, and divergent thinking. This decreased connectivity persisted at the 8-month follow-up. Additional decreases observed in the bilateral insula, which processes salient stimuli, returned to preflight levels after the mission. Increased connectivity was found in the right angular gyrus and was sustained during the follow-up period. This region is involved in verticality processing as well as detecting mismatches between actual and expected sensory outcomes. The sense of verticality has gained importance in view of the planned missions to the Moon and Mars during which crew landing capabilities must be optimal. A final analysis showed that the changes in functional connectivity were independent of structural changes in the brain during flight. Together, changes were mostly found in higher-order brain regions, suggesting adaptation at the level of multimodal integration.



Figure 16. ESA astronaut Thomas Pesquet on the space station, showing on the tablet his brain scanned pre-flight for the BRAIN-DTI project.

These results demonstrate the adaptability and plasticity of the brain under extreme conditions and provide new insight into the workings of the central nervous system. This newfound knowledge may contribute to the development of targeted countermeasures or ways of monitoring brain adaptations to promote healthy brain function and adaptation, as well as improved treatments for vestibular disorders.



Findings from various research studies tracking astronaut health in space are archived in the International Space Station medical monitoring investigation. This collection contains a

wealth of knowledge regarding the effects of spaceflight on multiple body systems. A Roscosmos study classified as medical monitoring on station reported new findings about biomarkers of endothelial and immune function in the journal *npj Microgravity*.

The lining of blood vessels, known as the endothelium, plays an important role in blood circulation and vascular injury recovery. Endothelial cells serve metabolic and endocrine functions through the exchange of metabolites and hormones between

Jillings S, Pechenkova E, Tomilovskaya ES, Rukavishnikov IV, Jeurissen B, et al. Prolonged microgravity induces reversible and persistent changes on human cerebral connectivity. Communications Biology. 2023 January 13; 6(1): 46. DOI: <u>10.1038/s42003-022-04382-w</u>.

the bloodstream and surrounding tissues. Despite its importance to human health, little is known about the impact of spaceflight on the endothelium.

In the study, researchers examined the function of the endothelium and its interaction with the immune system by collecting indicators of blood flow and immune health (i.e., anticoagulant receptors, various white blood cells, and cytokine secretions). Blood samples were obtained from 15 crew members before and after spaceflight.

Results showed increases and decreases in different blood-based indicators after spaceflight (Figure 17). Notably, these varying changes characterized the state of the immune system. That is, higher concentrations of biomarkers indicating endothelial dysfunction correlated with increased production of proteins that regulate immune responses. These results suggest a tendency toward increased blood clotting upon return to Earth. Changes to biomarkers involved in both endothelial function and inflammation may in turn affect the immune response.

Understanding the effect of spaceflight on blood vessel damage and blood flow enables researchers to develop countermeasures that prevent coagulation during long duration missions to the Moon or Mars.

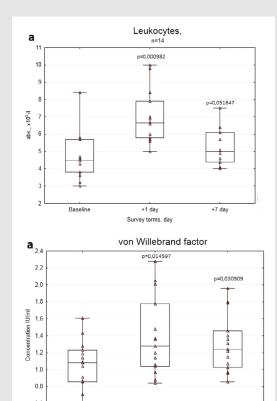




Figure 17. Data on von VVIIIebrand factor, a protein involved in blood flow arrest, and leukocyte concentrations before spaceflight (baseline), one day and seven days after spaceflight. Increased endothelial dysfunction tends to occur in tandem with increased production of multiple white cell types one day after spaceflight. *Image adopted from Kuzichkin, npj Microgravity*.

Kuzichkin DS, Nichiporuk IA, Zhuravleva OA, Markin AA, Rykova MP, et al. Endothelial dysfunction markers and immune response indices in cosmonauts' blood after long-duration space flights. npj Microgravity. 2022 November 2; 8(1): 1-9. DOI: 10.1038/s41526-022-00237-0.

A view of a transparent **FLUIDICS** sphere aboard space station. The FLUIDICS investigation studies the dynamics of liquid sloshing to better understand turbulence in spacecraft tanks and to optimize fuel use. NASA ID: iss066e146914.

Publication Highlights Physical Science

The presence of gravity greatly influences our understanding of physics and the development of fundamental mathematical models that reflect how matter behaves. The space station is the only laboratory where scientists can study long-term physical effects without the complications of gravity-related processes such as convection and sedimentation. This unique environment allows different physical properties to dominate systems, and scientists are harnessing these properties for a wide variety of investigations in the physical sciences. From the beginning of station to date, more than 700 articles have been published in the area of Physical Science.



The investigation The Materials International Space Station Experiment-13-NASA (MISSE-13-NASA)

encompasses a group of experiments that examine the

effect of the space environment on material quality. MISSE experiments fly similar materials on multiple missions to better understand degradation, predict durability, ensure feasibility of in-space manufacturing, and prepare for long-term use of materials in a harsh environment.

For 10 months, a promising low-cost, highperforming semiconductor material known as Metal Halide Perovskites (MHP) that absorbs sunlight and converts it into electrical energy was exposed to the space environment as encapsulated thin films. Confocal microscopy analysis conducted postflight on the ground showed localized surface defects (i.e., bubbles) that resulted from trapped moisture, and 13 percent of its surface was optically inactive. However, the surface flaws, carrier recombination lifespan, and response to solar exposure were repaired or improved after 15 hours of solar illumination of the sample (Figure 18).

These results demonstrate that MHPs in microgravity have a stable response to solar light, can be restored, and have a good charge lifespan that assists in overcoming the known longevity issues of MHP devices. Improved MHPs could lead to enhancements in solar cells, light emitting diodes, and optoelectron-

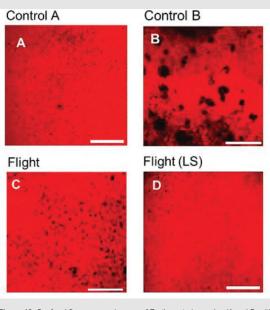


Figure 18. Confocal flourescence images of Earth control samples (A and B, with and without a layer of silicon dioxide, repectively), fligh (C) and flight sample after light exposure (D). *Images adopted from Delmas, Advanced Energy Materials*.

ic devices, which could in turn assist in the development of life support systems, telecommunications, and electric propulsion systems to support space exploration.



The JAXA investigation Hourglass examines the behavior of granular materials in various low-gravity environments aiming to enhance the design of spacecraft, landers, and other mobility systems.

The Moon, Mars, and asteroids in our solar system can be covered by a layer of loose material known as regolith. To ensure the

Delmas W, Erickson S, Arteaga J, Woodall M, Scheibner M, et al. Evaluation of hybrid perovskite prototypes after 10-month space flight on the International Space Station. Advanced Energy Materials. 2023 May 19; 13(19): 2203920. DOI: <u>10.1002/aenm.202203920</u>.

Publication Highlights Physical Science

proper functioning of the equipment developed for use on the celestial surface, it is essential to conduct a ground test that verifies the reaction force and the sinkage caused by loose regolith. Previous research has employed computerized simulations to predict equipment performance in the most challenging environments.

A recent study published in *npj Microgravity* provides verification of the hypothesis of granular flows by analyzing data from experiments conducted on the station under various levels of artificial gravity (0.063 to 2.0 times Earth's gravity).

The hourglass device was designed to control the flow of alumina beads, silica sand, Toyoura sand, and five variations of regolith simulants as analogous grains (Figure 19). Stable gravitational fields were generated by rotating a centrifuge and flipping an hour-



Alumina beads



Lunar regolith simulant

Figure 19. The state of Deposition after the hourglass is inverted and the granular particles have moved through the neck. *Image provided by Hourglass research team.*

glass-shaped instrument in the Japanese Experiment Module (JEM).

The researchers found that the low-gravity behavior of grains generally follows previously postulated physical laws of flow rate, but with some differences. And the researchers presumed that the bulk density of the flow is unstable but decreases with gravity. In addition, the researchers observed that the specific type of granular material and slant angle in the hourglass influenced the flow rate, with powder-like material adhering, depositing, and aggregating in the device.

These findings can improve simulations and inform the development of advanced technologies for successful roving on extraterrestrial bodies.



The ESA investigation FSL Soft Matter Dynamics -Hydrodynamics of Wet Foams (FOAM) examines changes to liquid foams, (e.g., soap and champagne) in microgravity. On Earth,

bubbles in liquids rapidly rise to the top and the liquid moves to the bottom of a container due to gravity. In microgravity, however, changes to the liquid foam are slower and can be studied in detail. Through this station research, investigators enhance the understanding of liquid foams to design better liquid systems in agriculture, brewery, detergent, and oil industries.

In a new study published in *Soft Matter*, researchers observed changes to the size and distribution of bubbles created in microgravity by mixing water with a pure and chemically stable foaming agent. Researchers tested several mixed samples using 11 different liquid amounts (e.g., 15 percent water, 20 percent water, up to 50 percent water) to identify which liquid percentage most effectively led to the growth and dispersion of the bubbles (transitioning from a soft gel-like network of packed bubbles to a more liquefied solution). A camera recorded the changes in the samples, and manual analyses of the images occurred on Earth.

Researchers revealed that small bubbles shrank and large bubbles grew even larger over time because of pressure dynamics in the bubbles (Figure 20). Additionally,

Ozaki S, Ishigami G, Otsuki M, Miyamoto H, Wada K, et al. Granular flow experiment using artificial gravity generator at International Space Station. npj Microgravity. 2023 August 8; 9(1): 1-13. DOI: <u>10.1038/s41526-023-00308-w</u>.

Publication Highlights Physical Science

researchers identified that bubbles transitioned from a crowded to a scattered arrangement when the mixture contained 39 percent liquid. This finding differed from their theoretical prediction of 31 percent liquid to observe such transition in microgravity. As packed bubbles separated and diffused, distorted




Figure 20. Changes in bubble size in a mixture of foaming agent and 25 percent liquid after approximately five and a half hours. Image adopted from Pasquet, Soft Matter.

polyhedral-shaped bubbles became more spherical and uniform. Weak interactions and reduced contact forces among bubbles may explain their separation and dispersion. Despite the uniqueness of these results, researchers also acknowledge similarities to phase separation in alloys and capillary pressure changes observed in biology.

By studying the mechanical properties of liquid foams, researchers can learn how to stabilize and enhance their shelf life. This research not only improves liquid systems but also contributes to the improvement of foam solidification in applications such as packaging, insulation, and car-collision prevention through metallic foams.

Pasquet M, Galvani N, Requier A, Cohen-Addad S, Hohler R, et al. Coarsening transitions of wet liquid foams under microgravity conditions. Soft Matter. 2023 August 8; 19(33): 6267-6279. DOI: <u>10.1039/d3sm00535f</u>.



A preflight view of JAXA's CubeSat WARP-01. The satellite, developed by the University of Tsukuba and Warpspace, was deployed during the JEM Small Satellite Orbital Deployer-16 (J-SSOD-16) micro-satellite deployment mission. NASA ID: jsc2020e049613.

Publication Highlights Technology Development and Demonstration

Future exploration — the return to the Moon and human exploration of Mars — presents many technological challenges. Studies on the space station can test a variety of technologies, systems, and materials that are needed for future exploration missions. Some technology development investigations have been so successful that the test hardware has been transitioned to operational status. Other results feed new technology development. From the beginning of station to date, more than 600 articles have been published in the area of Technology Development and Demonstration.



Guatemala's Quetzal-1 CubeSat satellite (Figure 21) was successfully deployed from the JEM Small Satellite Orbital Deployer-13 (J-SSOD-13) on space station. This investigation

demonstrated passive magnetic attitude control capabilities using the Earth's magnetic field to nullify rotations in six degrees of freedom and accurately control attitude and pointing. The passive Attitude Determination and Control System (ADCS) was used to allow ground target imagery over the mission's geographical zone of interest, Guatemala. In order to reduce the size required for the hardware, the Quetzal-1 Satellite used two hysteresis rods and a 0.74 ampere-meter squared permanent magnet.

The Singular Value Decomposition (SVD) method was implemented for attitude determination together with a three-axis magnetometer and two photodiodes on each of the satellite's six sides with only the Z axis showing effects by other magnetic components within the satellite hardware. Attitude control was successfully accomplished after ± 25 degrees per second rotations on each axis immediately after deployment. Anomalies included the magnetometer occasionally transmitting zero data when the temperature dropped below 10 degrees Celsius and changes to the magnet torque and oscillation amplitude values during South Atlantic Anomaly (SAA) passes.




Figure 21. Photo of Quetzal-1 prior to spaceflight. Image obtained from Quetzal-1 research team.

The capability to control satellite attitude stabilization and pointing with minimal hardware is a critical factor for future orbiting satellite designs where weight and volume are limiting factors.



The NASA investigation Spacecraft Fire Experiment-IV (Saffire-IV) examines fire spread

in different materials and under different conditions using the Cignus resupply

vehicle after it leaves station.

The danger of uncontrolled fire on a spacecraft can have devastating if not fatal consequences. Materials that fly on station go through a rigorous screening process to characterize their fire hazard. However, since there is no way to properly simulate those characteristics on the ground, it is necessary to observe and study actual flame conditions

Alvarez D, Aguilar-Nadalini A, Bagur JA, Ayerdi V, Zea L. Design and on-orbit performance of the attitude determination and passive control system for the Quetzal-1 CubeSat. Journal of Small Satellites. 2023 May/June; 12(2): 1231-1247. <u>Webpage</u>.

Publication Highlights Technology Development and Demonstration

in a microgravity environment. The Saffire-IV experiment provides the means to perform large scale studies of flames in microgravity conditions. The work published in the *Proceedings of the Combustion Institute* shows a methodology developed to determine the average temperature of flames spreading over a thin solid surface in microgravity using a testbed aboard a re-entering Cygnus spacecraft.

The testbed is safely ignited while the Cygnus spacecraft is undocked and safely away from the space station as it enters the Earth's atmosphere prior to burning up during re-

entry. The burn sample was 40.64 centimeter wide by 50 centimeter long and was mounted on a metal frame in the center of the flow tunnel and consisted of a thin fabric made of cotton and fiberglass called Sibal. Images of the testbed burning were taken along with data from four thermocouple and radiometers. The raw imagery was analyzed using twocolor broadband emission pyrometry (B2CP) as a method to measure high temperatures. The results from imagery analysis showed an average temperature of 1300 Kelvin, which remained constant during the flame spread (Figure 22).

This study provides a better understanding of flame properties in microgravity essential to validate numerical models and develop methods to prevent and respond to the occurrence of fire accidents that could endanger the success of a mission and the safety of the crew.

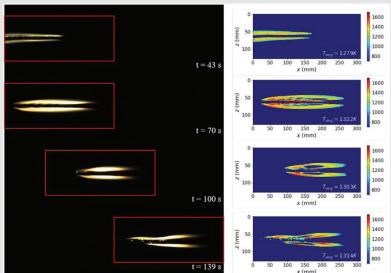


Figure 22. Camera snapshots at different times in the experiment and corresponding temperatures using broadband emissions pyrometry. Image adopted from Thomsen, Proceedings of the Combustion Institute.



The NASA investigation Astrobee Maneuvering by Robotic Manipulator Hopping (Astrobatics) aims to develop robotic hopping capabilities in an orbital environment (i.e., space

station or artificial satellites). While robotic hopping has already been demonstrated on an asteroid surface, robotic hopping in challenging environments where the surfaces are made of different materials or there are obstacles such as tools and wiring had not been tested until now.

In a recent study published in *Acta Astronatica*, researchers tested motion theory and methodology previously developed. In the applied study on station, the robots self-tossed from a grasped handrail or a free-floating condition to another distal or proximal surface using a mechanical arm that opens and closes the robot's gripper (Figure 23).

Thomsen M, Cruz JJ, Escudero F, Fuentes A, Fernandez-Pello AC, et al. Determining flame temperature by broadband two color pyrometry in a flame spreading over a thin solid in microgravity. Proceedings of the Combustion Institute. 2023 June 7; 39(3): 3909-3918. DOI: 10.1016/j.proci.2022.07.237.

Publication Highlights Technology Development and Demonstration

Results showed that proximal selftoss maneuvers on the space station had a greater range of motion, and displacement compared favorably to simulation models. However, tests on station showed a greater value of angular displacement, causing the robots to tumble off-axis compared to the simulation. While improvements in hardware and modeling are needed to fix this discrepancy, the results of this study demonstrate, for the first time, the successful self-toss locomotion of robots in a spacecraft.

Self-toss or hopping maneuvers allow robots to go across a spacecraft or celestial body surface to reach a work site without the need for propellant. These hopping maneuvers in microgravity represent a major step toward developing autonomous robots that can perform important and potentially dangerous tasks in space, reducing the risks to astronauts.




Figure 23. Test of Robot's gripper at NASA Ames Research Center. Image adopted from Kwok-Choon, Acta Astronautica.

Kwok Choon ST, Romano M, Hudson J. Orbital hopping maneuvers with Astrobee on-board the International Space Station. Acta Astronautica. 2023 June; 207: 62-76. DOI: <u>10.1016/j.actaastro.2023.02.034</u>.




Figure 24. Word Cloud of 31 recently ranked top-tier journals that have published station science since 2003. Larger words indicate more articles published in the journal.

BIOLOGY AND BIOTECHNOLOGY

Advanced Plant EXperiments-03-1 (APEX-

03-1) — Nakashima J, Pattathil S, Avci U, Chin S, Sparks JA, et al. Glycome profiling and immunohistochemistry uncover changes in cell walls of *Arabidopsis thaliana* roots during spaceflight. *npj Microgravity*. 2023 August 22; 9(1): 1-13. DOI: <u>10.1038/s41526-023-00312-0</u>.

Advanced Plant EXperiment-07 (APEX-07) —

Meyers AD, Land ES, Perera IY, Canaday E, Wyatt SE. Polyethersulfone (PES) membrane on agar plates as a plant growth platform for spaceflight. *Gravitational and Space Research*. 2022 January; 10(1): 30-36. DOI: <u>10.2478/gsr-2022-0004</u>.*

Analysis of a Novel Sensory Mechanism in Root Phototropism (<u>Tropi</u>) — Hughes AM, Vandenbrink JP, Kiss JZ. Efficacy of the random positioning machine as a terrestrial analogue to microgravity in studies of seedling phototropism. *Microgravity Science and Technology*. 2023 August 14; 35(4): 43. DOI: <u>10.1007/s12217-023-10066-9</u>.

BioScience-4 (STARS BioScience-4) — Shaka S, Carpo N, Tran V, Cepeda C, Espinosa-Jeffrey A. Space microgravity alters neural stem cell division: Implications for brain cancer research on Earth and in space. *International Journal of Molecular Sciences*. 2022 November 18; 23(22): 14320. DOI: 10.3390/ijms232214320.

BioScience-4 (<u>STaARS BioScience-4</u>) — Tran V, Carpo N, Cepeda C, Espinosa-Jeffrey A. Oligodendrocyte progenitors display enhanced proliferation and autophagy after space flight. *Biomolecules*. 2023 February; 13(2): 201. DOI: 10.3390/biom13020201.

Biotube-Magnetophoretically Induced Curvature in Roots (Biotube-MICRO) — Hasenstein KH, Park MR, John SP, Ajala C. Highgradient magnetic fields and starch metabolism: Results from a space experiment. *Scientific Reports*. 2022 October 29; 12(1): 18256. DOI: 10.1038/s41598-022-22691-2. Characterization of Biofilm Formation, Growth, and Gene Expression on Different Materials and Environmental Conditions in Microgravity (Space Biofilms) — Flores P, McBride SA, Galazka JM, Varanasi KK, Zea L. Biofilm formation of *Pseudomonas aeruginosa* in spaceflight is minimized on lubricant impregnated surfaces. *npj Microgravity*. 2023 August 16; 9(1): 1-14. DOI: 10.1038/s41526-023-00316-w.

Characterization of Biofilm Formation, Growth, and Gene Expression on Different Materials and Environmental Conditions in Microgravity (Space Biofilms) — Hupka M, Kedia R, Schauer R, Shepard B, Granados-Presa M, et al. Morphology of *Penicillium rubens* biofilms formed in space. *Life*. 2023 April; 13(4): 1001. DOI: 10.3390/life13041001.

Clustered Regularly Interspaced Short Palindromic Repeats (CRISPR) Space Diagnostics (Ax-1 CRISPR) — Alon DM, Mittelman K, Stibbe E, Countryman S, Stodieck LS, et al. CRISPR-based genetic diagnostics in microgravity. *Biosensors and Bioelectronics*. 2023 October 1; 237: 115479. DOI: <u>10.1016/j.</u> <u>bios.2023.115479.</u>

Development of the On-Board Monitoring System for Microorganisms in Potable Water on Manned Spacecraft (Micro Monitor) — Ichijo T, Uchii K, Sekimoto K, Minakami T, Sugita T, et al. Bacterial bioburden and community structure of potable water used in the International Space Station. *Scientific Reports.* 2022 September 29; 12(1): 16282. DOI: <u>10.1038/s41598-022-19320-3</u>.*

Determining Muscle Strength in Space-flown Caenorhabditis elegans (Micro-16) — Soni P, Anupom T, Lesanpezeshki L, Rahman M, Hewitt Jeet, al. Microfluidics-integrated spaceflight hardware for measuring muscle strength of *Caenorhabditis elegans* on the International Space Station. *npj Microgravity*. 2022 November 7; 8(1): 1-12. DOI: 10.1038/s41526-022-00241-4.

Effect of the Space Environment on the Neural Integration System and Aging of the Model Animal C. elegans (<u>Neural Integration System</u> / <u>Molecular Muscle</u>) — Kim B, Alcantara, Jr. AV, Moon J, Higashitani A, Higashitani N, et al. Comparative analysis of muscle atrophy during spaceflight, nutritional deficiency and disuse in the nematode *Caenorhabditis elegans*. International Journal of Molecular Sciences. 2023 August 10; 24(16): 12640. DOI: 10.3390/ijms241612640.

GeneLAB — Barker RJ, Kruse CP, Johnson CM, Saravia-Butler AM, Fogle H, et al. Meta-analysis of the space flight and microgravity response of the Arabidopsis plant transcriptome. *npj Microgravity*. 2023 March 20; 9(1): 21. DOI: <u>10.1038/s41526-</u> <u>023-00247-6</u>.

GeneLAB — Barker RJ, Lombardino J, Rasmussen K, Gilroy S. Test of Arabidopsis space transcriptome: A discovery environment to explore multiple plant biology spaceflight experiments. *Frontiers in Plant Science*. 2020 March 4; 11: 147. DOI: <u>10.3389/fpls.2020.00147</u>.*

Growth of Large, Perfect Protein Crystals for Neutron Crystallography (<u>Perfect Crystals</u>)

— Lutz WE, Azadmanesh J, Lovelace JJ, Kolar C, Coates L, Weiss KL, et al. Perfect Crystals: Microgravity capillary counterdiffusion crystallization of human manganese superoxide dismutase for neutron crystallography. *npj Microgravity*. 2023 June 3; 9(1): 39. DOI: <u>10.1038/</u> <u>s41526-023-00288-x</u>.

Human Muscle Contraction Response in Microgravity (<u>Human Muscle-on-Chip</u>) —

Parafati M, Giza S, Shenoy T, Mojica-Santiago JA, Hopf M, et al. Human skeletal muscle tissue chip autonomous payload reveals changes in fiber type and metabolic gene expression due to spaceflight. *npj Microgravity*. 2023 September 15; 9(1): 77. DOI: <u>10.1038/s41526-023-00322-y</u>.

International Space Station Summary of Research Performed (ISS Summary of

Research) — Bauer JN, Bussen M, Wise PM, Wehland M, Schneider S, et al. Searching the literature for proteins facilitates the identification of biological processes, if advanced methods of analysis are linked: A case study on microgravitycaused changes in cells. *Expert Review of Proteomics*. 2016 June 17; 13(7): 697-705. DOI: 10.1080/14789450.2016.1197775.*

International Space Station Summary of Research Performed (ISS Summary of

Research) — Corydon TJ, Schulz H, Richter P, Strauch SM, Bohmer M, et al. Current knowledge about the impact of microgravity on gene regulation. *Cells*. 2023 January; 12(7): 1043. DOI: <u>10.3390/cells12071043</u>.

International Space Station Internal

Environments (ISS Internal Environments / Exploration ECLSS: WPA Upgrades) — Castro CL, Velez Justiniano Y, Stahl-Rommel SE, Nguyen HN, Almengor A, et al. Genome sequences of bacteria isolated from the International Space Station water systems. *Microbiology Resource Announcements*. 2023 June 7; 12(7): e00158-23. DOI: 10.1128/mra.00158-23.

International Space Station Internal

Environments (ISS Internal Environments) — Foote A, Schutz K, Zhao Z, DiGianivittorio P, Korwin-Mihavics BR, et al. Characterizing biofilm interactions between *Ralstonia insidiosa* and *Chryseobacterium gleum. Microbiology Spectrum.* 2023 April 13; 11(2): e0410522. DOI: <u>10.1128/</u> <u>spectrum.04105-22</u>.

International Space Station Internal

Environments (ISS Internal Environments) — Moukhamedieva L, Ozerov D, Pakhomova A. The distribution of trace contaminants in the manned space station atmosphere. *Acta Astronautica*. 2022 December; 201: 597-601. DOI: <u>10.1016/j.</u> actaastro.2022.09.053.

International Space Station Internal

Environments (ISS Internal Environments) — Quagliariello A, Cirigliano A, Rinaldi T. Bacilli in the International Space Station. *Microorganisms*. 2022 November 22; 10(12): 2309. DOI: <u>10.3390/</u> <u>microorganisms10122309</u>.

International Space Station Internal Environments (ISS Internal Environments)

— Rybalchenko OV, Orlova OG, Kapustina
 VV, Popova EV, Kutnik IV. [Trends in formation of microbial communities by probiotic bacteria
 Lactobacillus plantarum 8PA-3 on various
 carriers in the space flight environment].
 Aviakosmicheskaia i Ekologicheskaia Meditsina (Aerospace and Environmental Medicine). 2022;
 56(5): 85-95. DOI: <u>10.21687/0233-528X-2022-56-</u>
 <u>5-85-95</u>.

International Space Station Internal

Environments (ISS Internal Environments) — Velez Justiniano Y, Lim CH, Dunlap DS, Sysoeva TA. Genome sequences of three common bacterial isolates from wastewater from the Water Processor Assembly at the International Space Station. *Microbiology Resource Announcements*. 2023 January 4; 12(1): e01189-22. DOI: <u>10.1128/</u> mra.01189-22.

International Space Station-Microbial Observatory of Pathogenic Viruses, Bacteria, and Fungi (ISS-MOP) Project (Microbial

<u>Tracking-2</u>) — Simpson AC, Eedara VV, Singh NK, Damle N, Parker CW, et al. Comparative genomic analysis of *Cohnella hashimotonis* sp. nov. isolated from the International Space Station. *Frontiers in Microbiology*. 2023 June 15; 14: 1166013. DOI: 10.3389/fmicb.2023.1166013. International Space Station-Microbial Observatory of Pathogenic Viruses, Bacteria, and Fungi (ISS-MOP) Project / Human Exploration Research Opportunities - Differential Effects on Homozygous Twin Astronauts Associated with Differences in Exposure to Spaceflight Factors (Microbial <u>Tracking-2 / Twins Study</u>) — Tierney BT, Singh NK, Simpson AC, Hujer AM, Bonomo RA, et al. Multidrug-resistant *Acinetobacter pittii* is adapting to and exhibiting potential succession aboard the International Space Station. *Microbiome*. 2022 December 12; 10(1): 210. DOI: <u>10.1186/s40168-022-01358-0</u>.

International Space Station Summary of Research Performed (ISS Summary of Research) — Dawar A, Warmoota R. Influence of microgravity on the physiology, pathogenicity and antibiotic efficacy of microorganisms. *Journal for Research in Applied Sciences and Biotechnology*. 2022 December 1; 1(5): 24-35. DOI: <u>10.55544/</u> jrasb.1.5.3.

International Space Station Summary of Research Performed (ISS Summary of Research) — Ogneva IV. Single cell in a gravity field. *Life*. 2022 October; 12(10): 1601. DOI: 10.3390/life12101601.

International Space Station Summary of Research Performed (ISS Summary of

Research) — Wright H, Williams A, Wilkinson A, Harper L, Savin K, et al. An analysis of publicly available microgravity crystallization data: Emergent themes across crystal types. *Crystal Growth and Design*. 2022 October 31; 22(12): 6849-6852. DOI: <u>10.1021/acs.cgd.2c01056</u>.

Investigation of the Osteoclastic and Osteoblastic Responses to Microgravity Using Goldfish Scales / International Space Station Summary of Research Performed (Fish Scales /ISS Summary of Research) — Hirayama J, Hattori A, Takahashi A, Furusawa Y, Tabuchi Y, et al. Physiological consequences of space flight, including abnormal bone metabolism, space radiation injury, and circadian clock dysregulation: Implications of melatonin use and regulation as a countermeasure. *Journal of Pineal Research*. 2023 January; 74(1): e12834. DOI: <u>10.1111/jpi.12834</u>.

Japan Aerospace Exploration Agency Protein Crystallization Growth (JAXA PCG) — Okuda-Shimazaki J, Yoshida H, Lee I, Kojima K, Suzuki N, Tsugawa W, et al. Microgravity environment grown crystal structure information based engineering of direct electron transfer type glucose dehydrogenase. *Communications Biology*. 2022 December 6; 5(1): 1-13. DOI: <u>10.1038/s42003-022-</u> <u>04286-9</u>.

JAXA Mouse Habitat Unit — Shimizu R, Hirano I, Hasegawa A, Suzuki M, Otsuki A, et al. Nrf2 alleviates spaceflight-induced immunosuppression and thrombotic microangiopathy in mice. *Communications Biology*. 2023 August 25; 6(1): 875. DOI: <u>10.1038/s42003-023-05251-w</u>.

Magnetic 3D Bioprinter — Ermolaeva SA, Parfenov VA, Karalkin PA, Khesuani YD, Domnin PA. Experimentally created magnetic force in microbiological space and on-Earth studies: Perspectives and restrictions. *Cells*. 2023 January; 12(2): 338. DOI: <u>10.3390/cells12020338</u>.

MELISSA ON board DAnish Utilisation flight (MELONDAU) — Fahrion J, Dussap C, Leys N. Assessment of batch culture conditions for cyanobacterial propagation for a bioreactor in space. *Frontiers in Astronomy and Space Sciences*. 2023 April 27; 10: 15pp. DOI: <u>10.3389/</u> fspas.2023.1178332. Microbial Tracking Payload Series (Microbial Observatory-1) — Singh NK, Wood JM, Patane J, Silva Moura LM, et al. Characterization of metagenome-assembled genomes from the International Space Station. *Microbiome*. 2023 June; 11(1): 125. DOI: 10.1186/s40168-023-01545-7.

Muscle Atrophy of Muscle Sparing in Transgenic Mice (Rodent Research-1 (CASIS)) — Vigil C, Daubenspeck A, Coia H, Smith J, Mauzy C. Matrix-assisted laser desorption/ionization analysis of the brain proteome of microgravityexposed mice from the International Space Station. *Frontiers in Space Technologies*. 2022 November 16; 3: 971229. DOI: 10.3389/frspt.2022.971229.

Phase II Real-time Protein Crystal Growth on Board the International Space Station (RTPCG-2) — Quirk S, Lieberman RL. Structure and activity of a thermally stable mutant of *Acanthamoeba* actophorin. *Acta Crystallographica Section F: Structural Biology Communications*. 2022 April 1; 78(4): 150-160. DOI: <u>10.1107/</u> <u>S2053230X22002448</u>.*

RNA Interference and Protein Phosphorylation in Space Environment Using the Nematode Caenorhabditis elegans (CERISE) — Zhao L, Zhang G, Tang A, Huang B, Mi D. Microgravity alters the expressions of DNA repair genes and their regulatory miRNAs in space-flown Caenorhabditis elegans. Life Sciences in Space Research. 2023 May; 37: 25-38. DOI: <u>10.1016/j.</u> Issr.2023.02.002.

Rodent Research Hardware and Operations Validation (Rodent Research-1) — Veliz AL, Mamoun L, Hughes L, Vega R, Holmes B, et al. Transcriptomic effects on the mouse heart following 30 days on the International Space Station. *Biomolecules*. 2023 February; 13(2): 371. DOI: 10.3390/biom13020371.

Rodent Research Hardware and Operations Validation (Rodent Research-1) — Vitry G, Finch R, McStay G, Beheshti A, Dejean S, et al. Muscle atrophy phenotype gene expression during spaceflight is linked to a metabolic crosstalk in both the liver and the muscle in mice. *iScience*. 2022 September 24; 105213. DOI: <u>10.1016/j.</u> isci.2022.105213.*

Rodent Research Hardware and Operations Validation / Effects of the Space Environment on the Blood and Lymphatic Vessels of the Head and Neck, the Knee and Hip Joints, and the Eyes / Space Flight Environment Induces Remodeling of Vascular Network and Glia-Vascular Communication in Mouse Retina (Rodent Research-1 / Rodent Research-9 / Rodent Research-18) — Baranowski RW, Braun JL, Hockey BL, Yumol JL, Geromella MS, et al. Toward countering muscle and bone loss with spaceflight: GSK3 as a potential target. *iScience*. 2023 July 21; 26(7): 107047. DOI: <u>10.1016/j.</u> isci.2023.107047.

Role of Environmental Stress-responsive Transcription Factor Nrf2 in Space Stress

(Mouse Habitat Unit -3 (Mouse Stress Defense)) — Han Y, Shi S, Liu S, Gu X. Effects of spaceflight on the spleen and thymus of mice: Gene pathway analysis and immune infiltration analysis. *Mathematical Biosciences and Engineering: MBE*. 2023 March 3; 20(5): 8531-8545. DOI: <u>10.3934/</u> mbe.2023374.

Science for the Improvement of Future Space Exploration (ISS Exploration) — Alvarado KA, Garcia Martinez JB, Brown MM, Christodoulou X, et al. Food production in space from CO2 using microbial electrosynthesis. *Bioelectrochemistry*. 2023 February; 149: 108320. DOI: <u>10.1016/j.</u> <u>bioelechem.2022.108320</u>.

Seedling Growth-1, 2, and 3 — Medina F, Manzano A, Herranz R, Kiss JZ. Red light enhances plant adaptation to spaceflight and Mars g-levels. Life. 2022 October; 12(10): 1484. DOI: 10.3390/life12101484. Space Flight Environment Induces Remodeling of Vascular Network and Glia-Vascular Communication in Mouse Retina (Rodent <u>Research-18</u>) — Mao XW, Stanbouly S, Holley JM, Pecaut MJ, Crapo J. Evidence of spaceflightinduced adverse effects on photoreceptors and retinal function in the mouse eye. *International Journal of Molecular Sciences*. 2023 April 17; 24(8): 7362. DOI: <u>10.3390/ijms24087362</u>.

Space Omics Analysis of the Skin Microbiome of Diabetic Foot Ulcers (SpaceOMIX) (Ice Cubes #9 - Project Maleth) — Gatt C, Tierney BT, Madrigal P, Mason CE, Beheshti A, et al. The Maleth program: Malta's first space mission discoveries on the microbiome of diabetic foot ulcers. *Heliyon*. 2022 December; 8(12): e12075. DOI: 10.1016/j.heliyon.2022.e12075.

Studies on gravity-controlled growth and development in plants using true microgravity conditions (Auxin Transport) — Yamazaki C, Yamazaki T, Kojima M, Takebayashi Y, Sakakibara H, et al. Comprehensive analyses of plant hormones in etiolated pea and maize seedlings grown under microgravity conditions in space: Relevance to the International Space Station experiment "Auxin Transport". *Life Sciences in Space Research.* 2023 February; 36: 138-146. DOI: <u>10.1016/j.Issr.2022.10.005</u>.

Systemic Therapy of NELL-1 for Osteoporosis (Rodent Research-5) — Bedree JK, Kerns K, Chen T, Lima BP, Liu G, et al. Specific host metabolite and gut microbiome alterations are associated with bone loss during spaceflight. *Cell Reports.* 2023 May 30; 42(5): 112299. DOI: 10.1016/j.celrep.2023.112299.

Systemic Therapy of NELL-1 for Osteoporosis (Rodent Research-5) — Ha P, Kwak J, Zhang Y, Shi J, Tran L, et al. Bisphosphonate conjugation enhances the bone-specificity of NELL-1-based systemic therapy for spaceflight-induced bone loss in mice. *npj Microgravity*. 2023 September 18; 9(1): 1-15. DOI: <u>10.1038/s41526-023-00319-7</u>.

Tissue Regeneration-Bone Defect (Rodent

Research-4 (CASIS)) — Shishkina VV, Kostin A, Volodkin A, Samoilova V, Buchwalow I, et al. The remodeling of dermal collagen fibrous structures in mice under zero gravity: The role of mast cells. *International Journal of Molecular Sciences*. 2023 January 18; 24(3): 1939. DOI: <u>10.3390/</u> <u>iims24031939</u>.

Transcriptome analysis and germ-cell development analysis of mice in the space / JAXA Mouse Habitat Unit Technical Verification / JAXA Mouse Habitat Unit-5 (MHU-1 Mouse Epigenetics/ Mouse Habitat Verification / Mouse Habitat Unit - 5) — Hayashi T, Fujita R, Okada R, Hamada M, Suzuki R, et al. Lunar gravity prevents skeletal muscle atrophy but not myofiber type shift in mice. *Communications Biology*. 2023 April 21; 6(1): 424. DOI: 10.1038/s42003-023-04769-3.

Transfer of Plasmid DNA During Conjugation in Spaceflight (Plasmid) — Ilyin VC, Orlov OI, Skedina M, Korosteleva A, Molodtsova D, et al. Mathematical model of antibiotic resistance determinants' stability under space flight conditions. *Astrobiology*. 2023 March 31; 23(4): 407-414. DOI: 10.1089/ast.2022.0076.

Transfer of Plasmid DNA During Conjugation in Spaceflight (Plasmid) — Ilyin VC, Skedina M, Solovieva ZO, Artamonov A. Databases of the evolution of the microbiome and its drug susceptibility in astronauts and hermetic facility operators. *Journal of Space Safety Engineering*. 2023 June; 10(2): 161-165. DOI: <u>10.1016/j.</u> jsse.2023.03.011.

Using Brachypodium distachyon to Investigate Monocot Plant Adaptation to Spaceflight (<u>APEX-06</u>) — Su S, Levine HG, Masson P. *Brachypodium distachyon* seedlings display accession-specific morphological and transcriptomic responses to the microgravity environment of the International Space Station. *Life*. 2023 March; 13(3): 626. DOI: <u>10.3390/</u> <u>life13030626</u>.

Wound Healing and Sutures in Unloading

Conditions (<u>Suture In Space</u>**)** — Cialdai F, Bacci S, Zizi V, Norfini A, Balsamo M, et al. Optimization of an ex-vivo human skin/vein model for long-term wound healing studies: Ground preparatory activities for the 'Suture in Space' experiment onboard the International Space Station. *International Journal of Molecular Sciences*. 2022 November 16; 23(22): 14123. DOI: <u>10.3390/</u><u>iims232214123</u>.

EARTH AND SPACE SCIENCE

Alpha Magnetic Spectrometer - 02 (AMS-02) — Aguilar-Benitez M, Cavasonza LA, Ambrosi G, Arruda MF, et al. Temporal structures in electron spectra and charge sign effects in galactic cosmic rays. *Physical Review Letters*. 2023 April 17; 130(6): 161001. DOI: <u>10.1103/</u> <u>PhysRevLett.130.161001</u>.

Alpha Magnetic Spectrometer - 02 (AMS-02) — Berdugo J, AMS-02Collaboration. AMS highlights. 37th International Cosmic Ray Conference (ICRC 2021), Online - Berlin, Germany; 2022 March 18. 016. DOI: 10.22323/1.395.0016.*

Alpha Magnetic Spectrometer - 02 (AMS-02) — Chang YH, AMS-02 Collaboration. Latest results from the AMS experiment. JPS Conference Proceedings; 2023. DOI: 10.7566/ JPSCP.39.011006.

Alpha Magnetic Spectrometer - 02 (AMS-02)

— Chen Y, Paniccia M, AMS-02Collaboration. Properties of iron primary cosmic rays: Results from the Alpha Magnetic Spectrometer. *37th International Cosmic Ray Conference (ICRC 2021),* Online - Berlin, Germany; 2022 March 18. 129. DOI: <u>10.22323/1.395.0129</u>.*

Alpha Magnetic Spectrometer - 02 (AMS-

02) — Donato F, DiMauro M, Manconi S. On the interpretation of the latest AMS-02 cosmic ray electron spectrum. 37th International Cosmic Ray Conference (ICRC 2021), Online - Berlin, Germany; 2022 March 18. 154. DOI: 10.22323/1.395.0154.*

Alpha Magnetic Spectrometer - 02 (<u>AMS-02</u>) — Faldi F, Bertucci B, Tomassetti N, Vagelli V. Realtime monitoring of solar energetic particles outside the ISS with the AMS-02 instrument. *Rendiconti Lincei. Scienze Fisiche e Naturali.* 2023 June; 34: 339-345. DOI: <u>10.1007/s12210-023-01156-2</u>.

Alpha Magnetic Spectrometer - 02 (AMS-

02) — Korsmeier M, Cuoco A. The role of systematic uncertainties on our understanding of cosmic-ray diffusion: An analysis of AMS-02 data from lithium to oxygen. *37th International Cosmic Ray Conference (ICRC 2021)*, Online - Berlin, Germany; 2022 March 18. 176. DOI: 10.22323/1.395.0176.*

Alpha Magnetic Spectrometer - 02 (AMS-02) —

Liu Z, Paniccia M, Zhang C, AMS-02Collaboration. Properties of cosmic aluminum nuclei: Results from the Alpha Magnetic Spectrometer. *37th International Cosmic Ray Conference (ICRC 2021),* Online - Berlin, Germany; 2022 March 18. 110. DOI: <u>10.22323/1.395.0110</u>.*

Alpha Magnetic Spectrometer - 02 (AMS-02)

Molero M, Casaus J, Mana C, VelascoFrutos MA. Anisotropy of positron and electron fluxes measured with the Alpha Magnetic Spectrometer on the ISS. 37th International Cosmic Ray Conference (ICRC 2021), Online
 Berlin, Germany; 2022 March 18. 120. DOI: 10.22323/1.395.0120.*

Alpha Magnetic Spectrometer - 02 (AMS-02)

— Vagelli V, Graziani M. The AMS-02 detector on the ISS - Status and highlights after 11 years on orbit. *Journal of Physics: Conference Series*. 2023 February; 2429(1): 012002. DOI: <u>10.1088/1742-6596/2429/1/012002</u>.

Alpha Magnetic Spectrometer - 02 (AMS-02)

VelascoFrutos MA, Casaus J, Mana C, Molero M. Anisotropy of protons and light primary nuclei in cosmic rays measured with the Alpha Magnetic Spectrometer on the ISS. 37th International Cosmic Ray Conference (ICRC 2021), Online
 Berlin, Germany; 2022 March 18. 108. DOI: 10.22323/1.395.0108.*

Alpha Magnetic Spectrometer - 02 (AMS-

02) — Yan Q, Choutko V. Properties of heavy secondary fluorine cosmic rays results from the Alpha Magnetic Spectrometer. *37th International Cosmic Ray Conference (ICRC 2021)*, Online - Berlin, Germany; 2022 March 18. 104. DOI: 10.22323/1.395.0104.*

Alpha Magnetic Spectrometer - 02 (AMS-02)

— Yan Q, Choutko V. Properties of secondary cosmic ray nuclei: Eleven-year results from the Alpha Magnetic Spectrometer. *Proceedings of 38th International Cosmic Ray Conference* — *PoS (ICRC2023)*, Nagoya, Japan; 2023 July 25. 078. DOI: <u>10.22323/1.444.0078</u>.

An Educational CubeSat Developed at the Technical University of Moldova (<u>TUMnanoSAT</u>) — Bostan V, Secrieru N, Ilco V, Melnic V, Martiniuc A, et al. Tumnanosat nanosatellite and Kibocube program. 2020 13th International Conference on Communications (COMM), Bucharest, Romania; 2020 June 18. 503-508. DOI: <u>10.1109/</u> COMM48946.2020.9142025.*

Astrobiology Exposure and Micrometeoroid Capture Experiments (<u>Tanpopo</u>) — Kawaguchi Y, Sugino T, Tabata MJ, Okudaira K, Imai E, et al. Fluorescence imaging of microbe-containing particles shot from a two-stage Light-gas gun into an aerogel. Origins of life and evolution of the biosphere: The Journal of the International Society for the Study of the Origin of Life. 2014 August 3; 44: 43-60. DOI: <u>10.1007/s11084-014-9361-x</u>.*

Atmosphere-Space Interactions Monitor

(ASIM) — Huang A, Cummer S, Pu Y, Chanrion O, Neubert T, et al. Transition in optical and radio features during the early development of negative intracloud leader. *Geophysical Research Letters*. 2022 November 28; 49(22): e2022GL100594. DOI: 10.1029/2022GL100594.

Atmosphere-Space Interactions Monitor

(ASIM) — Li D, Luque A, Lehtinen NG, Gordillo-Vasquez FJ, Neubert T, et al. Multi-pulse corona discharges in thunderclouds observed in optical and radio bands. *Geophysical Research Letters*. 2022 July 16; 49(13): e2022GL098938. DOI: 10.1029/2022GL098938.*

Atmosphere-Space Interactions Monitor (ASIM)

— Neubert T, Gordillo-Vasquez FJ, Huntrieser H. Optical observations of thunderstorms from the International Space Station: Recent results and perspectives. *npj Microgravity*. 2023 February 4; 9(1): 12. DOI: <u>10.1038/s41526-023-00257-4</u>.

Atmosphere-Space Interactions Monitor

(ASIM) — Skeie CA, Ostgaard N, Mezentsev A, Bjorge-Engeland I, Marisaldi M, et al. The temporal relationship between terrestrial gamma-ray flashes and associated optical pulses from lightning. *Journal of Geophysical Research: Atmospheres.* 2022 September 16; 127(17): e2022JD037128. DOI: <u>10.1029/2022JD037128</u>.*

Biofilm Inhibition On Flight Equipment and On Board the ISS Using Microbiologically Lethal Metal Surfaces (ESA-Biofilms) — Siems K, Muller D, Maertens L, Ahmed A, VanHoudt

R, et al. Testing laser-structured antimicrobial surfaces under space conditions: The design of the ISS experiment BIOFILMS. *Frontiers in Space Technologies*. 2022 January 3; 2: 18pp. DOI: 10.3389/frspt.2021.773244.*

Biofilm Inhibition On Flight Equipment and On Board the ISS Using Microbiologically Lethal Metal Surfaces (<u>ESA-Biofilms</u>) —

Siems K, Runzheimer K, Rehm A, Schwengers O, HeidlervonHeilborn D, et al. Phenotypic and genomic assessment of the potential threat of human spaceflight-relevant *Staphylococcus capitis* isolates under stress conditions. *Frontiers in Microbiology*. 2022 November 3; 13: 1007143. DOI: <u>10.3389/fmicb.2022.1007143</u>.

CALorimetric Electron Telescope (CALET) —

Adriani O, Akaike Y, Asano K, Asaoka Y, Berti E, et al. Charge-sign dependent cosmic-ray modulation observed with the Calorimetric Electron Telescope on the International Space Station. *Physical Review Letters*. 2023 May 25; 130(21): 211001. DOI: <u>10.1103/PhysRevLett.130.211001</u>.

CALorimetric Electron Telescope (CALET) -

Adriani O, Akaike Y, Asano K, Asaoka Y, Berti E, et al. Cosmic-ray boron flux measured from 8.4 GeV/n to 3.8 TeV/n with the calorimetric electron telescope on the International Space Station. *Physical Review Letters*. 2022 December 16; 129(25): 251103. DOI: <u>10.1103/PhysRevLett.129.251103</u>.

CALorimetric Electron Telescope (CALET) —

Adriani O, Akaike Y, Asano K, Asaoka Y, Berti E, et al. Direct measurement of the cosmic-ray helium spectrum from 40 GeV to 250 TeV with the Calorimetric Electron Telescope on the International Space Station. *Physical Review Letters*. 2023 April 27; 130(17): 171002. DOI: 10.1103/PhysRevLett.130.171002.

CALorimetric Electron Telescope (CALET)

— Brogi P, Kobayashi K, CALETCollaboration. Measurement of the energy spectrum of cosmicray helium with CALET on the International Space Station. 37th International Cosmic Ray Conference (ICRC 2021), Online - Berlin, Germany; 2022 March 18. 101. DOI: <u>10.22323/1.395.0101</u>.*

CALorimetric Electron Telescope (CALET) —

Ficklin AW, Bruno A, Blum LW, de Nolfo GA, Guzik TG, et al. Statistical analysis into the drivers behind relativistic electron precipitation events observed by CALET on the International Space Station. *Proceedings of 38th International Cosmic Ray Conference — PoS (ICRC2023)*, Nagoya, Japan; 2023 July 25. 176. DOI: <u>10.22323/1.444.0176</u>.

CALorimetric Electron Telescope (CALET) —

Ficklin AW, Cannady N, Rauch BF, Zober WV, Hams T, et al. Ultra-heavy cosmic ray analysis with CALET on the International Space Station: Established and developing procedures. *37th International Cosmic Ray Conference (ICRC 2021),* Online - Berlin, Germany; 2022 March 18. 069. DOI: <u>10.22323/1.395.0069</u>.*

CALorimetric Electron Telescope

(CALET) — Kobayashi K, Marrocchesi PS, CALETCollaboration. Extended measurement of the proton spectrum with CALET on the International Space Station. *37th International Cosmic Ray Conference (ICRC 2021)*, Online - Berlin, Germany; 2022 March 18. 098. DOI: 10.22323/1.395.0098.*

CALorimetric Electron Telescope (CALET) —

Maestro P, Cannady N, Hams T, Krizmanic JF, Link JT, et al. Energy spectra of carbon and oxygen cosmic rays with CALET on the International Space Station. *37th International Cosmic Ray Conference (ICRC 2021),* Online - Berlin, Germany; 2022 March 18. 093. DOI: <u>10.22323/1.395.0093</u>.*

CALorimetric Electron Telescope (CALET) —

Marrocchesi PS, CALETCollaboration. New results from the first 5 years of CALET observations on the International Space Station. *37th International Cosmic Ray Conference (ICRC 2021),* Online - Berlin, Germany; 2022 March 18. 010. DOI: 10.22323/1.395.0010.*

CALorimetric Electron Telescope (CALET)

— Miyake S, Cannady N, Hams T, Krizmanic JF, Sakai K, et al. Solar modulation during the descending phase of solar cycle 24 observed with CALET on the International Space Station. *37th International Cosmic Ray Conference (ICRC 2021),* Online - Berlin, Germany; 2022 March 18. 1270. DOI: <u>10.22323/1.395.1270</u>.*

CALorimetric Electron Telescope (CALET)

— Miyake S, Munakata K, Akaike Y, CALET Collaboration. Cosmic-ray modulation during solar cycles 24-25 transition observed with CALET on the International Space Station. *Proceedings of 38th International Cosmic Ray Conference* — *PoS (ICRC2023)*, Nagoya, Japan; 2023 July 25. 1253. DOI: <u>10.22323/1.444.1253</u>.

CALorimetric Electron Telescope (CALET)

— Mori M, Cannady N, Hams T, Krizmanic JF, Sakai K, et al. High-energy gamma-ray observations above 10 GeV with CALET on the International Space Station. *37th International Cosmic Ray Conference (ICRC 2021),* Online - Berlin, Germany; 2022 March 18. 619. DOI: 10.22323/1.395.0619.*

CALorimetric Electron Telescope (CALET) —

Motz HM, Adriani O, Akaike Y, Asano K, Asaoka Y, et al. Investigating the Vela SNR's emission of electron cosmic rays with CALET at the International Space Station. *37th International Cosmic Ray Conference (ICRC 2021),* Online - Berlin, Germany; 2022 March 18. 100. DOI: 10.22323/1.395.0100.*

CALorimetric Electron Telescope

(CALET) — Stolzi F, Checchia C, Akaike Y, CALETCollaboration. Measurement of the iron spectrum with CALET on the International Space Station. 37th International Cosmic Ray Conference (ICRC 2021), Online - Berlin, Germany; 2022 March 18. 109. DOI: 10.22323/1.395.0109.*

CALorimetric Electron Telescope (CALET)

— Tamura T, Akaike Y, Kobayashi K, CALET Collaboration. Status of the operations of CALET for 7.5 years on the International Space Station. *Proceedings of 38th International Cosmic Ray Conference* — *PoS (ICRC2023)*, Nagoya, Japan; 2023 July 25. 094. DOI: <u>10.22323/1.444.0094</u>.

CALorimetric Electron Telescope (CALET) —

Torii S, Akaike Y, Cannady N, Hams T, Krizmanic JF, et al. Precise measurement of the cosmic-ray electron and positron spectrum with CALET on the International Space Station. *37th International Cosmic Ray Conference (ICRC 2021)*, Online - Berlin, Germany; 2022 March 18. 105. DOI: 10.22323/1.395.0105.*

Coronal Diagnostic Experiment (CODEX)

— Reginald NL, Newmark J, Rastaetter L. A Technique to Measure Coronal Electron Density, Temperature, and Velocity Above 2.5R from Sun Center Using Polarized Brightness Spectrum. *Solar Physics*. 2023 May 30; 298(5): 73. DOI: <u>10.1007/</u> <u>s11207-023-02160-3</u>.

Cosmic Ray Energetics and Mass for the International Space Station (<u>ISS-CREAM</u>) –

Chen Y, Anderson T, Coutu S, LaBree T, Link JT, et al. On-orbit energy calibration of the calorimeter on the ISS-CREAM instrument using the Boronated Scintillator Detector. *37th International Cosmic Ray Conference (ICRC 2021),* Online - Berlin, Germany; 2022 March 18. 074. DOI: <u>10.22323/1.395.0074</u>.*

Cosmic Ray Energetics and Mass for the International Space Station (ISS-CREAM)

— Choi G, Aggarwal S, Amare Y, Angelaszek D, Bowman DP, et al. Analysis result of the high-energy cosmic-ray proton spectrum from the ISS-CREAM experiment. *37th International Cosmic Ray Conference (ICRC 2021),* Online - Berlin, Germany; 2022 March 18. 094. DOI: 10.22323/1.395.0094.*

Cosmic Ray Energetics and Mass for the International Space Station (ISS-CREAM)

 Nutter SL, Anderson T, Chen Y, Coutu S, LaBree T, et al. Analysis results from the cosmic ray energetics and mass instrument for the International Space Station (ISS-CREAM). 37th International Cosmic Ray Conference (ICRC 2021), Online - Berlin, Germany; 2022 March 18. 103.
 DOI: 10.22323/1.395.0103.*

Cosmic Ray Energetics and Mass for the International Space Station (<u>ISS-CREAM</u>) —

Sakai K, Nutter SL, Anderson T, Chen Y, Coutu S, et al. ISS-CREAM detector performance and tracking algorithms. *37th International Cosmic Ray Conference (ICRC 2021)*, Online - Berlin, Germany; 2022 March 18. 080. DOI: 10.22323/1.395.0080.*

Cosmic Ray Energetics and Mass for the

International Space Station (<u>ISS-CREAM</u>) — Seo E, Aggarwal S, Amare Y, Angelaszek D, Bowman DP, et al. Results from the cosmic ray energetics and mass for the International Space Station (ISS-CREAM) experiment. 37th International Cosmic Ray Conference (ICRC 2021), Online - Berlin, Germany; 2022 March 18. 095. DOI: <u>10.22323/1.395.0095</u>.*

Cloud-Aerosol Transport System (CATS)

— Ren G, Pan B, Wang J, An D, Yang M, et al. Spatiotemporal distribution of dust aerosol optical properties from CALIPSO and CATS observations in Xinjiang, China. *Journal of Atmospheric and Solar-Terrestrial Physics*. 2023 February; 243: 106006. DOI: <u>10.1016/j.jastp.2023.106006</u>.

Earth Surface Mineral Dust Source Investigation (EMIT) — Green RO, Mahowald N, Thompson DR, Ung C, Brodrick P, et al. Performance and early results from the Earth Surface Mineral Dust Source Investigation (EMIT) imaging spectroscopy mission. 2023 IEEE Aerospace Conference, Big Sky, Montana; 2023 March 4-11. 1-10. DOI: 10.1109/AERO55745.2023.10115851.

ECOsystem Spaceborne Thermal Radiometer Experiment on Space Station (ECOSTRESS) — Doughty CE, Keany JM, Wiebe BC, Rey-Sanchez C, Carter KR, et al. Tropical forests are approaching critical temperature thresholds. *Nature*. 2023 August 23; 621: 105-111. DOI: 10.1038/s41586-023-06391-z.

ECOsystem Spaceborne Thermal Radiometer Experiment on Space Station (ECOSTRESS)

— Hu T, Hulley GC, Mallick K, Szantoi Z, Hook SJ. Comparison between the ASTER and ECOSTRESS global emissivity datasets. International Journal of Applied Earth Observation and Geoinformation. 2023 April 1; 118: 103227. DOI: <u>10.1016/j.jag.2023.103227</u>.

ECOsystem Spaceborne Thermal Radiometer Experiment on Space Station / Orbiting Carbon Observatory-3 (ECOSTRESS / OCO-3) — Zhang Z, Cescatti A, Wang Y, Gentine P, Xiao J, et al. Large diurnal compensatory effects mitigate the response of Amazonian forests to atmospheric warming and drying. *Science Advances*. 2023 May 26; 9(21): eabq4974. DOI: <u>10.1126/sciadv.</u> abq4974.

Biology and Mars Experiment (Expose-R2

/ EXPOSE-R R3D) — Dachev TP, Litvak ML, Benton ER, Ploc O, Tomov BT, et al. The neutron dose equivalent rate measurements by R3DR/R2 spectrometers on the International Space Station. *Life Sciences in Space Research*. 2023 January 11; epub: DOI: <u>10.1016/j.lssr.2023.01.001</u>.

EXPOSE-R2-BIOlogy and Mars EXperiment

(EXPOSE-R2-BIOMEX) — Podolich OV, Zubova GV, Orlovska IV, Kukharenko OE, Shyryna TV, et al. *Komagataeibacter oboediens* changes outer membrane vesicle-associated activities after exposure on the International Space Station. *Biopolymers and Cell.* 2023 June; 39(2): 131-145. DOI: <u>10.7124/bc.000A8D</u>.

Global Ecosystem Dynamics Investigation

(GEDI) — Cobb AR, Dommain R, Sukri RS, Metali F, Bookhagen B, et al. Improved terrain estimation from spaceborne lidar in tropical peatlands using spatial filtering. *Science of Remote Sensing*. 2023 June 1; 7: 100074. DOI: <u>10.1016/j.</u> <u>srs.2022.100074</u>.

Global Ecosystem Dynamics Investigation

(GEDI) — Dubayah R, Armston J, Healey S, Bruening JM, Patterson PL, et al. GEDI launches a new era of biomass inference from space. *Environmental Research Letters*. 2022 August; 17(9): 095001. DOI: <u>10.1088/1748-9326/ac8694</u>.*

Global Ecosystem Dynamics Investigation

(GEDI) — Kashongwe HB, Roy DP, Skole DL. Examination of the amount of GEDI data required to characterize central Africa tropical forest aboveground biomass at REDD+ project scale in Mai Ndombe province. *Science of Remote Sensing*. 2023 June 1; 7: 100091. DOI: <u>10.1016/j.</u> <u>srs.2023.100091</u>.

Global Ecosystem Dynamics Investigation

(GEDI) — Ngo Y, Ho Tong Minh D, Baghdadi N, Fayad I. Tropical forest top height by GEDI: From sparse coverage to continuous data. *Remote Sensing*. 2023 February 10; 15(4): 975. DOI: 10.3390/rs15040975.

Global Ecosystem Dynamics Investigation

(GEDI) — Oliveira PV, Zhang X, Peterson B, Ometto JP. Using simulated GEDI waveforms to evaluate the effects of beam sensitivity and terrain slope on GEDI L2A relative height metrics over the Brazilian Amazon Forest. *Science of Remote Sensing*. 2023 June; 7: 100083. DOI: <u>10.1016/j.</u> <u>srs.2023.100083</u>.

Global Ecosystem Dynamics Investigation (GEDI) — Wang Y, Long D, Li X. High-temporalresolution monitoring of reservoir water storage

of the Lancang-Mekong River. *Remote Sensing* of *Environment*. 2023 July 1; 292: 113575. DOI: 10.1016/j.rse.2023.113575.

International Space Station Archaeological Project - Sampling Quadrangle Assemblages Research Experiment (<u>SQuARE</u>) — Walsh JS, Gorman A, Salmond W. Visual displays in space station culture: An archaeological analysis. *Current Anthropology*. 2021 December; 62(6): 804-818. DOI: <u>10.1086/717778</u>.*

International Space Station Summary of Research Performed (ISS Summary of Research) — Heider E, Pesquet T. The Thomas Pesquet Proxima Mission: An overview of accomplishments and science results. 73rd International Astronautical Congress (IAC), Paris, France; 2022 September 18-22. 25pp.*

Mini-EUSO — Bertaina ME, Barghini D, Battisti M, Belov A, Bianciotto M, et al. Implications of Mini-EUSO measurements for a space-based observation of UHECRs. *EPJ Web of Conferences.* 2023 April; 283: 8pp. DOI: <u>10.1051/epjconf/202328306008</u>

Mini-EUSO — Casolino M, Barghini D, Battisti M, Blaksley C, Belov A, et al. Observation of night-time emissions of the Earth in the near UV range from the International Space Station with the Mini-EUSO detector. *Remote Sensing of Environment.* 2023 January; 284: 113336. DOI: 10.1016/j.rse.2022.113336

Mini-EUSO — Marcelli, L. Results and performance of the Mini-EUSO telescope on board the ISS. *Proceedings of 38th International Cosmic Ray Conference* — *PoS (ICRC2023)*, Nagoya, Japan; 2023 September. 18pp. DOI: <u>10.22323/1.444.0001</u>

Mini-EUSO — Marcelli L, Battisti M, Belov A, Bertaina M, Cambiè G, et al. The Mini-EUSO telescope on board the ISS: in-flight operations and performances. *Journal of Physics: Conference Series.* 2022 November; 2374 (1): 012048. DOI: 10.1088/1742-6596/2374/1/012048

Monitor of All-sky X-ray Image (MAXI) — Ozaki M, Shiokawa K, Kataoka R, Mlynczak MG, Paxton LJ, et al. Localized mesospheric ozone destruction corresponding to isolated proton aurora coming from Earth's radiation belt. *Scientific Reports*. 2022 October 11; 12(1): 16300. DOI: <u>10.1038/s41598-</u> <u>022-20548-2</u>.

Monitor of All-sky X-ray Image (MAXI) — Somalwar JJ, Ravi V, Dong DZ, Chen Y, Breen S, et al. A candidate relativistic tidal disruption event at 340 Mpc. *The Astrophysical Journal*. 2023 March; 945(2): 142. DOI: <u>10.3847/1538-4357/</u> acbafc.

Monitor of All-sky X-ray Image (MAXI) — Wang C, Liao J, Guan J, Liu Y, Li C, et al. The long-term monitoring results of Insight-HXMT in the first 4 yr galactic plane scanning survey. *The Astrophysical Journal Supplement Series*. 2023 April; 265(2): 52. DOI: <u>10.3847/1538-4365/acba94</u>.

Monitor of All-sky X-ray Image (MAXI)

 Wisniewicz M, Gondek-Rosinska D,
 Slowikowska A, Zdziarski AA, Janiuk A. Longterm Quasiperiodicity in LMXB 4U 1636–536. *The Astrophysical Journal*. 2023 February; 944(2): 214.
 DOI: <u>10.3847/1538-4357/aca6e9</u>. Monitor of All-sky X-ray Image (MAXI) — Torregrosa A, Rodes-Roca JJ, Torrejon JM, Sanjurjo-Ferrin G, Bernabeu G. Cen X-3 as seen by MAXI during six years. *Revista Mexicana de Astronomía y Astrofísica*. 2022 October 1; 58(2): 355-373. DOI: <u>10.22201/</u> <u>ia.01851101p.2022.58.02.15</u>.

Monitor of All-sky X-ray Image / Neutron star Interior Composition Explorer (MAXI / NICER)

— Alizai K, Chenevez J, Cumming A, Degenaar N, Falanga M, et al. A catalog of unusually long thermonuclear bursts on neutron stars. *Monthly Notices of the Royal Astronomical Society*. 2023 May; 521(3): 3608–3624. DOI: <u>10.1093/mnras/stad374</u>.

Monitor of All-sky X-ray Image / Neutron star Interior Composition Explorer (MAXI / NICER) — Bhowmick R, Debnath D, Chatterjee K, Jana A, Nath SK. Properties of MAXI J1348-630 during its second outburst in 2019. *Galaxies*. 2022 October; 10(5): 95. DOI: <u>10.3390/galaxies10050095</u>.

Monitor of All-sky X-ray Image / Neutron star Interior Composition Explorer (MAXI /

NICER) — Debnath D, Chatterjee K, Nath SK, Chang HK, Bhowmick R. Properties of 2017–18 'failed' outburst of GX 339-4. Advances in Space Research. 2023 April 15; 71(8): 3508-3520. DOI: 10.1016/j.asr.2022.12.011.

Monitor of All-sky X-ray Image / Neutron star Interior Composition Explorer (MAXI / NICER)

Heiland SR, Chatterjee A, Safi-Harb S, Jana A,
Heyl J. Accretion properties and estimation of spin of galactic black hole candidate Swift J1728.9–3613 with NuSTAR during its 2019 outburst.
Monthly Notices of the Royal Astronomical Society.
2023 September; 524(3): 3834-3845. DOI: 10.1093/mnras/stad2142.

Monitor of All-sky X-ray Image / Neutron star Interior Composition Explorer (MAXI / NICER)

— Mandal M, Pal S. Timing and spectral studies of the X-ray pulsar 2S 1417–624 during the outburst in 2021. *Astrophysics and Space Science*. 2022 November 23; 367(11): 112. DOI: <u>10.1007/s10509-022-04150-6</u>.

Monitor of All-sky X-ray Image / Neutron star Interior Composition Explorer (MAXI / NICER) — Neustadt JM, Hinkle JT, Kochanek CS, Reynolds MT, Mathur S, et al. Multiple flares in the changinglook AGN NGC 5273. *Monthly Notices of the Royal Astronomical Society*. 2023 May 21; 521(3): 3810-3829. DOI: 10.1093/mnras/stad725.

Neutron star Interior Composition Explorer (NICER) — Andreoni I, Coughlin MW, Perley DA, Yao Y, Lu W, et al. A very luminous jet from the disruption of a star by a massive black hole. *Nature*. 2022 November 30; 612: 430-434. DOI: 10.1038/s41586-022-05465-8.

Neutron star Interior Composition Explorer

(NICER) — Balakrishnan M, Draghis PA, Miller JM, Bright J, Fender RP, et al. The black hole candidate Swift J1728.9–3613 and the supernova remnant G351.9–0.9. *The Astrophysical Journal*. 2023 April; 947(1): 38. DOI: <u>10.3847/1538-4357/acc1c9</u>.

Neutron star Interior Composition Explorer

(NICER) — Casten S, Strohmayer TE, Bult PM. Hydrogen-triggered X-Ray bursts from SAX J1808.4-3658? The onset of nuclear burning. *The Astrophysical Journal*. 2023 May; 948(2): 117. DOI: 10.3847/1538-4357/acc24f.

Neutron star Interior Composition Explorer (NICER) — Chen CJ, Zhang BB. FRB–SRB–XRB: Geometric and relativistic beaming constraints of fast radio bursts from the Galactic magnetar SGR J1935+2154. *Monthly Notices of the Royal Astronomical Society*. 2023 March 11; 519(4): 6284-6296. DOI: <u>10.1093/mnras/stac3747</u>.

Neutron star Interior Composition Explorer

(NICER) — Coe MJ, Monageng IM, Kennea JA, Buckley DA, Evans PA, et al. SXP 15.6 – an accreting pulsar close to spin equilibrium?. *Monthly Notices of the Royal Astronomical Society*. 2022 July 11; 513(4): 5567-5574. DOI: <u>10.1093/mnras/</u> <u>stac1208</u>.*

Neutron star Interior Composition Explorer

(NICER) — Dou L, Jiang N, Wang T, Shu X, Yang H, et al. X-ray view of a merging supermassive black hole binary candidate SDSS J1430+2303: Results from the first ~200 days of observations. *Astronomy & Astrophysics*. 2022 September 1; 665: L3. DOI: <u>10.1051/0004-6361/202244450</u>.*

Neutron star Interior Composition Explorer (NICER) — ElHanafy W. Impact of Rastall gravity on mass, radius, and sound speed of the pulsar PSR J0740+6620. *The Astrophysical Journal*. 2022 November; 940(1): 51. DOI: <u>10.3847/1538-4357/</u> ac9410.

Neutron star Interior Composition Explorer

(NICER) — Gasealahwe KV, Monageng IM, Fender RP, Woudt PA, Motta SE, et al. The 2019 outburst of AMXP SAX J1808.4–3658 and radio follow up of MAXI J0911–655 and XTE J1701–462. *Monthly Notices of the Royal Astronomical Society*. 2023 May 11; 521(2): 2806-2813. DOI: <u>10.1093/mnras/</u> <u>stad649</u>.

Neutron star Interior Composition Explorer

(NICER) — Haberl F, Vasilopoulous G, Maitra C, Valdes F, Lang D, et al. eRASSt J040515.6-745202, an X-ray burster in the Magellanic Bridge. *Astronomy & Astrophysics*. 2023 January; 669(A66): 10pp. DOI: <u>10.1051/0004-6361/202245015</u>.

Neutron star Interior Composition Explorer

(NICER) — Hamaguchi K, Reep JW, Airapetian V, Toriumi S, Gendreau KC, et al. Delayed development of cool plasmas in X-ray flares from the young sun-like star κ 1 Ceti. *The Astrophysical Journal*. 2023 February; 944(2): 163. DOI: 10.3847/1538-4357/acae8b.

Neutron star Interior Composition Explorer

(NICER) — Hinkle JT, Kochanek CS, Shappee BJ, Vallely PJ, Auchettl K, et al. TESS shines light on the origin of the ambiguous nuclear transient ASASSN-18el. *Monthly Notices of the Royal Astronomical Society*. 2023 May 21; 521(3): 3517-3526. DOI: 10.1093/mnras/stad746.

Neutron star Interior Composition Explorer

(NICER) — Ho WC, Kuiper LM, Espinoza CM, Guillot S, Ray PS, et al. Timing six energetic rotation-powered X-ray pulsars, including the fastspinning young PSR J0058-7218 and Big Glitcher PSR J0537-6910. *The Astrophysical Journal*. 2022 November 1; 939(1): 7pp. DOI: <u>10.3847/1538-</u> <u>4357/ac8743</u>.

Neutron star Interior Composition Explorer

(NICER) — Hou X, Ge M, Ji L, Zhang S, You Y, et al. Fan-beamed X-ray emission from 1 to above 130 keV from the Ultraluminous X-ray pulsar RX J0209.6-7427 in the small magellanic cloud. *The Astrophysical Journal*. 2022 October; 938(2): 149. DOI: 10.3847/1538-4357/ac8c93.

Neutron star Interior Composition Explorer

(NICER) — Illiano G, Papitto A, Sanna A, Bult PM, Ambrosino F, et al. Timing analysis of the 2022 outburst of SAX J1808.4-3658: Hints of orbital decay. *The Astrophysical Journal Letters*. 2023 January; 942(2): L40. DOI: <u>10.3847/2041-8213/</u> acad81.

Neutron star Interior Composition Explorer

(NICER) — Jaisawal GK, Vasilopoulous G, Naik S, Maitra C, Malacaria C, et al. On the cyclotron absorption line and evidence of the spectral transition in SMC X-2 during 2022 giant outburst. *Monthly Notices of the Royal Astronomical Society*. 2023 March 23; 521(3): 3951-3961. DOI: <u>10.1093/</u> <u>mnras/stad781</u>.

Neutron star Interior Composition Explorer

(NICER) — Jia S, Qu J, Lu F, Zhang L, Zhang S, et al. Study on the properties of NBOs in two Z sources Cyg X-2 and Sco X-1 with NICER data. *Monthly Notices of the Royal Astronomical Society.* 2023 March 23; 521: 4792–4800. DOI: <u>10.1093/</u> <u>mnras/stad876</u>.

Neutron star Interior Composition Explorer

(NICER) — Karaferias AS, Vasilopoulous G, Petropoulou M, Jenke PA, Wilson-Hodge CA, et al. A Bayesian approach for torque modelling of BeXRB pulsars with application to super-Eddington accretors. *Monthly Notices of the Royal Astronomical Society*. 2023 March; 520(1): 281-299. DOI: 10.1093/mnras/stac3208.

Neutron star Interior Composition Explorer

(NICER) — Kashyap U, Chakraborty M, Bhattacharyya S, Ram B. Broadband spectrotemporal investigation of neutron star low-mass X-raybinary GX 349+2. *Monthly Notices of the Royal Astronomical Society*. 2023 May 30; 523(2): 2788-2806. DOI: <u>10.1093/mnras/stad1606</u>.

Neutron star Interior Composition Explorer

(NICER) — Krawczynski HS, Muleri F, Dovciak M, Veledina A, RodriquezCavero N, et al. Polarized x-rays constrain the disk-jet geometry in the black hole x-ray binary Cygnus X-1. *Science*. 2022 November 11; 378(6620): 650-654. DOI: <u>10.1126/</u> <u>science.add5399</u>.

Neutron star Interior Composition Explorer

(NICER) — Kushwaha A, Jayasurya K, Agrawal VK, Nandi A. IXPE and NICER view of black hole X-ray binary 4U 1630–47: First significant detection of polarized emission in thermal state. *Monthly Notices of the Royal Astronomical Society*. 2023 September 1; 524(1): L15-L20. DOI: <u>10.1093/</u>mnrasl/slad070.

Neutron star Interior Composition Explorer

(NICER) — Liu J, Ji L, Ge M. The Spin-down Accretion Regime of Galactic Ultraluminous X-Ray Pulsar Swift J0243.6+6124. *The Astrophysical Journal*. 2023 June; 950(1): 42. DOI: 10.3847/1538-4357/accf83.

Neutron star Interior Composition Explorer

(NICER) — Liu Z, Malyali A, Krumpe M, Homan D, Goodwin AJ, et al. Deciphering the extreme X-ray variability of the nuclear transient eRASSt J045650.3-203750. A likely repeating partial tidal disruption event. *Astronomy & Astrophysics*. 2023 January; 669(A75): 26pp. DOI: <u>10.1051/0004-6361/202244805</u>.

Neutron star Interior Composition Explorer

(NICER) — Liu J, Vasilopoulous G, Ge M, Ji L, Weng SS, et al. Comparing the super-Eddington accretion of SMC X-3 and RX J0209.6-7427 with Swift J0243.6+6124. *Monthly Notices of the Royal Astronomical Society*. 2022 December 11; 517(3): 3354-3361. DOI: 10.1093/mnras/stac2746.

Neutron star Interior Composition Explorer (NICER) — Lu Y, Li ZS, Pan YY, Yu W, Chen YP, et al. Type I X-ray bursts' spectra and fuel composition from the atoll and transient source 4U 1730–22. Astronomy & Astrophysics. 2023 February 1; 670: A87. DOI: <u>10.1051/0004-</u> 6361/202244984.

Neutron star Interior Composition Explorer

(NICER) — Ma X, Zhang L, Tao L, Bu Q, Qu J, et al. A detailed view of low-frequency quasi-periodic oscillation in the broadband 0.2–200 keV with Insight-HXMT and NICER. *The Astrophysical Journal*. 2023 May; 948(2): 116. DOI: 10.3847/1538-4357/acc4c3.

Neutron star Interior Composition Explorer

(NICER) — Malacaria C. Timing the X-ray pulsating companion of the hot-subdwarf HD 49798 with NICER. *Monthly Notices of the Royal Astronomical Society*. 2023 May 30; 523(2): 3043-3048. DOI: 10.1093/mnras/stad1611.

Neutron star Interior Composition Explorer

(NICER) — Malacaria C, Ducci L, Falanga M, Altamirano D, Bozzo E, et al. The unaltered pulsar: GRO J1750-27, a supercritical X-ray neutron star that does not blink an eye. *Astronomy & Astrophysics*. 2023 January; 669(A38): 11pp. DOI: 10.1051/0004-6361/202245123.

Neutron star Interior Composition Explorer (NICER) — Malyali A, Liu Z, Merloni A, Rau A,

Buchner J, et al. eRASSt J074426.3+291606: prompt accretion disc formation in a 'faint and slow' tidal disruption event. *Monthly Notices of the Royal Astronomical Society*. 2023 April; 520(3): 4209-4225. DOI: <u>10.1093/mnras/stad046</u>.

Neutron star Interior Composition Explorer

(NICER) — Malyali A, Liu Z, Rau A, Grotova I, Merloni A, et al. The rebrightening of a ROSAT -selected tidal disruption event: repeated weak partial disruption flares from a quiescent galaxy? *Monthly Notices of the Royal Astronomical Society*. 2023 April; 520(3): 3549-3559. DOI: <u>10.1093/</u> <u>mnras/stad022</u>.

Neutron star Interior Composition Explorer

(NICER) — Marshall HL, Ng M, Rogantini D, Heyl J, Tsygankov SS, et al. Observations of 4U 1626–67 with the Imaging X-Ray Polarimetry Explorer. *The Astrophysical Journal*. 2022 November 20; 940(70): 13. DOI: 10.3847/1538-4357/ac98c2.

Neutron star Interior Composition Explorer

(NICER) — Ng M, Remillard RA, Steiner JF, Chakrabarty D, Pasham DR. Spectral evolution of ultraluminous X-ray pulsar NGC 300 ULX-1. *The Astrophysical Journal*. 2022 December 1; 940(2): 138. DOI: <u>10.3847/1538-4357/ac9965</u>.

Neutron star Interior Composition Explorer

(NICER) — Omama T, Tsujimoto M, Ebisawa K, Mizumoto M. X-ray time lag evaluation of MAXI J1820+070 with a differential cross-correlation analysis. *The Astrophysical Journal*. 2023 March; 945(2): 92. DOI: <u>10.3847/1538-4357/acba00</u>.

Neutron star Interior Composition Explorer

(NICER) — Partington ER, Cackett EM, Kara E, Kriss GA, Barth AJ, et al. AGN STORM 2. III. A NICER view of the variable X-ray obscurer in Mrk 817. *The Astrophysical Journal*. 2023 April; 947(1): 2. DOI: <u>10.3847/1538-4357/acbf44</u>.

Neutron star Interior Composition Explorer

(NICER) — Pasham DR, Lucchini M, Laskar T, Gompertz BP, Srivastav S, et al. The birth of a relativistic jet following the disruption of a star by a cosmological black hole. *Nature Astronomy*. 2023 January; 7: 88-104. DOI: <u>10.1038/s41550-022-</u> <u>01820-x</u>.

Neutron star Interior Composition Explorer

(NICER) — Payne AV, Auchettl K, Shappee BJ, Kochanek CS, Boyd PT, et al. Chandra, HST/STIS, NICER, Swift, and TESS Detail the Flare Evolution of the Repeating Nuclear Transient ASASSN -14ko. *The Astrophysical Journal*. 2023 July 10; 951(2): 134. DOI: <u>10.3847/1538-4357/acd455</u>.

Neutron star Interior Composition Explorer

(NICER) — Peirano V, Mendez M, Garcia F, Belloni TM. Dual-corona Comptonization model for the type-b quasi-periodic oscillations in GX 339-4. *Monthly Notices of the Royal Astronomical Society*. 2023 February 11; 519(1): 1336-1348. DOI: 10.1093/mnras/stac3553.

Neutron star Interior Composition Explorer

(NICER) — Prabhakar G, Mandal S, R BG, Nandi A. Wideband study of the brightest black hole X-ray binary 4U 1543-47 in the 2021 outburst: Signature of disk-wind regulated accretion. *Monthly Notices of the Royal Astronomical Society*. 2023 April; 520(4): 4889-4901. DOI: <u>10.1093/mnras/stad080</u>.

Neutron star Interior Composition Explorer

(NICER) — Rai B, Paul B, Tobrej M, Ghising M, Tamang R, et al. Spectral properties of the Be/Xray pulsar 2S 1553-542 during type II outbursts. *Journal of Astrophysics and Astronomy*. 2023 April 28; 44(1): 39. DOI: <u>10.1007/s12036-023-09928-w</u>.

Neutron star Interior Composition Explorer

(NICER) — Rawat D, Mendez M, Garcia F, Altamirano D, Karpouzas K, et al. The comptonizing medium of the black hole X-ray binary MAXI J1535-571 through type-C quasiperiodic oscillations. *Monthly Notices of the Royal Astronomical Society*. 2023 March 21; 520(1): 113-128. DOI: <u>10.1093/mnras/stad126</u>.

Neutron star Interior Composition Explorer

(NICER) — Rout SK, Vadawale S, Garcia JA, Connors RM. Revisiting the galactic X-ray binary MAXI J1631–479: Implications for high inclination and a massive black hole. *The Astrophysical Journal*. 2023 February; 944(1): 68. DOI: 10.3847/1538-4357/acaaa4.

Neutron star Interior Composition Explorer

(NICER) — Saha D, Mandal M, Pal S. Swift J1728.9-3613 is a black hole X-ray binary: A spectral and timing study using NICER. *Monthly Notices of the Royal Astronomical Society*. 2023 February 11; 5119(1): 519-529. DOI: <u>10.1093/</u> <u>mnras/stac3575</u>.

Neutron star Interior Composition Explorer

(NICER) — Salmi T, Vinciguerra S, Choudhury D, Riley TE, Watts AL, et al. The radius of PSR J0740+6620 from NICER with NICER background estimates. *The Astrophysical Journal*. 2022 December; 941(2): 150. DOI: <u>10.3847/1538-4357/ac983d</u>.

Neutron star Interior Composition Explorer

(NICER) — Shahbaz T, Paice JA, Rajwade KM, Veledina A, Gandhi P, et al. A rapid optical and X-ray timing study of the neutron star X-ray binary Swift J1858.6–0814. *Monthly Notices of the Royal Astronomical Society*. 2023 March; 520(1): 542– 559. DOI: <u>10.1093/mnras/stad163</u>.

Neutron star Interior Composition Explorer

(NICER) — Serim MM, Donmez CK, Serim D, Ducci L, Baykal A, et al. Timing analysis of Swift J0243.6+6124 with NICER and Fermi/GBM during the decay phase of the 2017–2018 outburst. *Monthly Notices of the Royal Astronomical Society*. 2023 July 11; 522(4): 6115-6122. DOI: <u>10.1093/</u> <u>mnras/stad1407</u>.

Neutron star Interior Composition Explorer

(NICER) — Wevers T, Coughlin ER, Pasham DR, Guolo M, Sun Y, et al. Live to die another day: The rebrightening of AT 2018fyk as a repeating partial tidal disruption event. *The Astrophysical Journal Letters*. 2023 January; 942(2): L33. DOI: 10.3847/2041-8213/ac9f36.

Neutron star Interior Composition Explorer

(NICER) — Yao Y, Lu W, Guolo M, Pasham DR, Gezari S, et al. The tidal disruption event AT2021ehb: Evidence of relativistic disk reflection, and rapid evolution of the disk–corona system. *The Astrophysical Journal*. 2022 September; 937(1): 8. DOI: <u>10.3847/1538-4357/ac898a</u>.*

Neutron star Interior Composition Explorer

(NICER) — Yoneda H, Bosch-Ramon V, Enoto T, Khangulyan D, Ray PS, et al. Unveiling properties of the nonthermal X-ray production in the gammaray binary LS 5039 using the long-term pattern of its fast X-ray variability. *The Astrophysical Journal*. 2023 May; 948(2): 77. DOI: <u>10.3847/1538-4357/</u> acc175.

Neutron star Interior Composition Explorer (NICER) — Younes GA, Baring MG, Harding AK, Enoto T, Wadiasingh Z, et al. Magnetar spin-down glitch clearing the way for FRB-like bursts and a pulsed radio episode. *Nature Astronomy*. 2023 March; 7: 339-350. DOI: <u>10.1038/s41550-022-</u> <u>01865-y</u>.

Orbiting Carbon Observatory-3 (OCO-3) — Bell E, O'Dell CW, Taylor TE, Merrelli A, Nelson RR, et al. Exploring bias in the OCO-3 snapshot area mapping mode via geometry, surface, and aerosol effects. *Atmospheric Measurement Techniques*. 2023 January 12; 16(1): 109-133. DOI: <u>10.5194/</u> <u>amt-16-109-2023</u>.

STP-H5-Lightning Imaging Sensor (STP-H5

LIS) — Fadli S, Rawal BS. Hybrid quantumclassical machine learning for near real-time space to ground communication of ISS Lightning Imaging Sensor data. 2023 *IEEE 13th Annual Computing and Communication Workshop and Conference (CCWC)*, Las Vegas, Nevada; 2023 March 8-11. 0114-0122. DOI: <u>10.1109/</u> <u>CCWC57344.2023.10099338</u>.

STP-H5-Lightning Imaging Sensor (STP-H5

LIS) — Gautam A, Singh V, Gautam AS, Kumar PR, Soni PS, et al. Lightning development over the distinct climate regions of Uttarakhand, India. *Indian Journal of Science and Technology*. 2023 March 4; 16(9): 632-639. DOI: <u>10.17485/IJST/</u><u>v16i9.1886</u>.

STP-H5-Lightning Imaging Sensor (STP-H5

LIS) — Kalapuge V, Maduranga D, Alahacoon N, Edirisinghe M, Abeygunawardana R, et al. Overview of lightning trend and recent lightning variability over Sri Lanka. *ISPRS International Journal of Geo-Information*. 2023 February; 12(2): 67. DOI: <u>10.3390/ijgi12020067</u>.

Stratospheric Aerosol and Gas Experiment

III-ISS (SAGE III-ISS) — Bhatta S, Pandit AK, Loughman R, Vernier J. Three-wavelength approach for aerosol-cloud discrimination in the SAGE III/ISS aerosol extinction dataset. *Applied Optics*. 2023 May; 62(13): 3454-3466. DOI: 10.1364/AO.485466. Stratospheric Aerosol and Gas Experiment III-ISS (<u>SAGE III-ISS</u>) — Cisewski M, Zawodny JM, Gasbarre J, Eckman R, Topiwala N, et al. The Stratospheric Aerosol and Gas Experiment (SAGE III) on the International Space Station (ISS) mission. *Sensors, Systems, and Next-Generation Satellites XVIII*, Amsterdam, Netherlands; 2014 November 11. 59-65. DOI: 10.1117/12.2073131.*

Stratospheric Aerosol and Gas Experiment III-ISS (<u>SAGE III-ISS</u>) — Natarajan M, Damadeo RP, Flittner DE. Solar occultation measurement of mesospheric ozone by SAGE III/ISS: impact of variations along the line of sight caused by photochemistry. *Atmospheric Measurement Techniques*. 2023 January 10; 16(1): 75-87. DOI: 10.5194/amt-16-75-2023.

Synchronized Position Hold, Engage, Reorient, Experimental Satellites-Zero-

Robotics (SPHERES-Zero-Robotics) — Nag S, Hoffman JA, de Weck O. Collaborative and educational crowdsourcing of spaceflight software using SPHERES Zero Robotics. *International Journal of Space Technology Management and Innovation*. 2012 June; 2(2): 1-23. DOI: <u>10.4018/</u> <u>ijstmi.2012070101</u>.*

Tel Aviv University Satellite-1 (TAUSAT-1) — Verker R, Keren E, Refaeli N, Carmiel Y, Bolker A, et al. Measurements of material erosion in space by atomic oxygen using the on-orbit material degradation detector. *Acta Astronautica*. 2023 October; 211: 818-826. DOI: <u>10.1016/j.</u> actaastro.2023.07.020.

HUMAN RESEARCH

Advanced Resistive Exercise Device / Cycle Ergometer with Vibration Isolation and Stabilization System (<u>ARED / CEVIS</u>) — Scott JM, Feiveson AH, English KL, Spector ER, Sibonga JD, et al. Effects of exercise countermeasures on multisystem function in long duration spaceflight astronauts. *npj Microgravity*. 2023 February 3; 9(1): 11. DOI: 10.1038/s41526-023-00256-5.

Biochemical Profile / Nutritional Status Assessment / Dietary Intake Can Predict and Protect Against Changes in Bone Metabolism during Spaceflight and Recovery (Biochem Profile / Nutrition / Pro K) — Stroud JE, Gale MS, Zwart SR, Heer MA, Smith SM, et al. Longitudinal metabolomic profiles reveal sex-specific adjustments to long-duration spaceflight and return to Earth. *Cellular and Molecular Life Sciences*. 2022 November 1; 79(11): 578. DOI: <u>10.1007/</u> s00018-022-04566-x.

Biomedical Analyses of Human Hair Exposed to a Long-term Space Flight (Hair) — Sakharkar A, Yang J. Designing a novel monitoring approach for the effects of space travel on astronauts' health. *Life*. 2023 February 18; 13(2): 576. DOI: <u>10.3390/</u> <u>life13020576</u>.

Brain-DTI (Brain-DTI) — Jillings S, Pechenkova E, Tomilovskaya ES, Rukavishnikov IV, Jeurissen B, et al. Prolonged microgravity induces reversible and persistent changes on human cerebral connectivity. *Communications Biology*. 2023 January 13; 6(1): 46. DOI: <u>10.1038/s42003-022-04382-w</u>.

Brain-DTI (Brain-DTI) — Romanella SM, Mencarelli L, Seyedmadani K, Jillings S, Tomilovskaya ES, et al. Optimizing transcranial magnetic stimulation for spaceflight applications. *npj Microgravity*. 2023 March 28; 9(1): 26. DOI: 10.1038/s41526-023-00249-4.

Cardiac and Vessel Structure and Function with Long-Duration Space Flight and Recovery (Vascular Echo) — Patterson C, Greaves DK, Robertson AD, Hughson RL, Arbeille P. Motorized 3D ultrasound and jugular vein dimension measurement on the International Space Station. *Aerospace Medicine and Human Performance*. 2023 June 1; 94(6): 466-469. DOI: <u>10.3357/</u> AMHP.6219.2023. Cardiac Atrophy and Diastolic Dysfunction During and After Long Duration Spaceflight: Functional Consequences for Orthostatic Intolerance, Exercise Capability and Risk for Cardiac Arrhythmias (Integrated Cardiovascular) — Shibata S, Wakeham DJ, Thomas JD, Abdullah SM, Platts SH, et al. Cardiac effects of long-duration space flight. Journal of the American College of Cardiology. 2023 August 22; 82(8): 674-684. DOI: 10.1016/j.jacc.2023.05.058.

Effect of Gravitational Context on EEG Dynamics: A Study of Spatial Cognition, Novelty Processing and Sensorimotor Integration (Neurospat) — Fiedler P, Haueisen J, Cebolla Alvarez AM, Cheron G, Cuesta P, et al. Noise characteristics in spaceflight multichannel EEG. *PLOS ONE*. 2023 February 17; 18(2): e0280822. DOI: <u>10.1371/journal.pone.0280822</u>.

Effect of Gravitational Context on EEG Dynamics: A Study of Spatial Cognition, Novelty Processing and Sensorimotor Integration (Neurospat) — Pusil S, Zegarra-Valdivia J, Cuesta P, Laohathai C, et al. Effects of spaceflight on the EEG alpha power and functional connectivity. *Scientific Reports*. 2023 June 11; 13(1): 9486. DOI: <u>10.1038/s41598-023-34744-1</u>.

European Crew Personal Active Dosimeter (ESA-Active-Dosimeters) — Straube U, Berger T, Dieckmann M. The ESA Active Dosimeter (EAD) system onboard the International Space Station (ISS). Zeitschrift für Medizinische Physik. 2023 May 22; epub: 29pp. DOI: <u>10.1016/j.</u> zemedi.2023.03.001.

Exhaled Nitric Oxide-1 (NOA-1) — Karlsson LL, Van Muylem A, Linnarsson D. Lung diffusing capacity for nitric oxide in space: microgravity gas density interactions. *Frontiers in Physiology*. 2023 May 9; 14: 9pp. DOI: <u>10.3389/</u> fphys.2023.1161062.

Fluid Shifts Before, During and After Prolonged Space Flight and Their Association with Intracranial Pressure and Visual Impairment (Fluid Shifts) — Pardon LP, Greenwald SH, Ferguson CR, Patel NB, Young MH, et al. Identification of factors associated with the development of optic disc edema during spaceflight. JAMA Ophthalmology. 2022 October 27; 140(12): 1193-1200. DOI: <u>10.1001/</u> jamaophthalmol.2022.4396.

International Space Station Medical Monitoring (ISS Medical Monitoring) — Gibson CR, Mader TH, Lipsky W, Brown DM, Jennings R, et al. Implantable collamer lens use in a spaceflight participant during short duration spaceflight. *Aerospace Medicine and Human Performance*. 2023 January; 94(1): 48-50. DOI: <u>10.3357/</u> <u>AMHP.6150.2023</u>.

International Space Station Medical Monitoring (ISS Medical Monitoring) — Kuzichkin DS, Nichiporuk IA, Zhuravleva OA, Markin AA, Rykova MP, et al. Endothelial dysfunction markers and immune response indices in cosmonauts' blood after long-duration space flights. *npj Microgravity*. 2022 November 2; 8(1): 1-9. DOI: <u>10.1038/s41526-</u> <u>022-00237-0</u>.

International Space Station Medical Monitoring (ISS Medical Monitoring) — Makarov IA, Alferova IV, Bogomolov VV, Voronkov YI, Anikeev DA. OCT diagnostics of optic nerve edema in space flight: Analyses of the retina, optic disc, and neuroretinal circle thicknesses. *Human Physiology*. 2022 December 1; 48(6): 748-758. DOI: <u>10.1134/</u> <u>S0362119722700086</u>.

International Space Station Medical Monitoring (ISS Medical Monitoring) — Shamei A, Soskuthy M, Stavness I, Gick B. Postural adaptation to microgravity underlies fine motor impairment in astronauts' speech. *Scientific Reports*. 2023 May 22; 13(1): 8231. DOI: <u>10.1038/s41598-023-</u> <u>34854-w</u>. International Space Station Medical Monitoring

(ISS Medical Monitoring) — Stepanova SI, Galichiy VA, Nesterov VF, Saraev IF. [Topics of cosmonauts' work and rest management on board the International Space Station]. *Aviakosmicheskaia i Ekologicheskaia Meditsina* (*Aerospace and Environmental Medicine*). 2012 November-December; 46(6): 14-18.*

International Space Station Medical Monitoring (ISS Medical Monitoring) — Thamer S, Stevanovic M, Buckey, Jr. JC. Pre-flight body weight effects on urinary calcium excretion in space. *npj Microgravity*. 2023 June 14; 9(1): 45. DOI: <u>10.1038/s41526-023-00291-2</u>.

International Space Station Medical Monitoring (ISS Medical Monitoring) — Valencia WE, Mason SS, Brunstetter TJ, Sargsyan AE, Schaefer CM, et al. Evaluation of optic disc edema in longduration spaceflight crewmembers using retinal photography. *Journal of Neuro-Ophthalmology*. 2023 September; 43(3): 364-369. DOI: <u>10.1097/</u> WNO.000000000001787.

International Space Station Summary of Research Performed (ISS Summary of

Research) — Bharindwal S, Goswami N, Jha P, Pandey S, Jobby R. Prospective use of probiotics to maintain astronaut health during spaceflight. *Life*. 2023 March 8; 13(3): 727. DOI: <u>10.3390/</u> <u>life13030727</u>.

International Space Station Summary of Research Performed (ISS Summary of Research) — Blue BS. The effect of microgravity on parathyroid hormone secretion: A meta-analysis. *Journal of Endocrinology and Metabolism*. 2023 February 25; 13(1): 1-12. DOI: <u>10.14740/jem849</u>.

International Space Station Summary of Research Performed (ISS Summary of Research) — Kim DS, Vaquer S, Mazzolai L, Roberts LN, Pavela JH, et al. The effect of microgravity on the human venous system and blood coagulation: a systematic review. *Experimental Physiology*. 2021 March 21; 106(5): 1149-1158. DOI: 10.1113/EP089409.*

International Space Station Summary of Research Performed (ISS Summary of

Research) — Lu V, Zeidan AR, Mi KL, Miller KB, Norman RB, et al. Brain aging hallmarks: A primer for future studies on space radiation effects NASA STI program report series. *NASA Technical Publication*; 2022 October 11.

International Space Station Summary of Research Performed (ISS Summary of

Research) — Marotta D, Stoudemire J, Clements TS, Loring JF, Grisanti P, et al. Space renaissance and neurodegeneration. *Spaceflight and the Central Nervous System: Clinical and Scientific Aspects*; 2022. DOI: <u>10.1007/978-3-031-18440-</u> <u>6 9</u>.

International Space Station Summary of Research Performed (ISS Summary

of Research) — Nguyen CN, Urquieta E. Contemporary review of dermatologic conditions in space flight and future implications for longduration exploration missions. *Life Sciences in Space Research*. 2023 February; 36: 147-156. DOI: <u>10.1016/j.Issr.2022.10.004</u>.

International Space Station Summary of Research Performed (ISS Summary of Research) — Schmidt MA, Goodwin TJ. Personalized medicine in human space flight: Using Omics based analyses to develop individualized countermeasures that enhance astronaut safety and performance. *Metabolomics*. 2013 June 27; 9: 1134-1156. DOI: <u>10.1007/s11306-013-0556-3</u>.*

International Space Station Summary of Research Performed (ISS Summary of

Research) — Tozzo P, Delicati A, Caenazzo L. Skin microbial changes during space flights: A systematic review. *Life*. 2022 October; 12(10): 1498. DOI: <u>10.3390/life12101498</u>.

Light lons Detector for ALTEA (LIDAL) — Di Fino L, Romoli G, Amantini GS, Boretti V, Lunati L, et al. Radiation measurements in the International Space Station, Columbus module, in 2020-2022 with the LIDAL detector. *Life Sciences in Space Research*. 2023 May 6; epub: 30pp. DOI: <u>10.1016/j.</u> Issr.2023.03.007. **Light Ions Detector for ALTEA (LIDAL)** — Romoli G, Di Fino L, Amantini GS, Boretti V, Lunati L, et al. LIDAL, a time-of-flight radiation detector for the International Space Station: Description and ground calibration. *Sensors*. 2023 January; 23(7): 3559. DOI: <u>10.3390/s23073559</u>.

Mechanisms of Sensory-Motor Coordination in Weightlessness (Motocard) — Shishkin N, Kitov VV, Sayenko D, Tomilovskaya ES. Sensory organization of postural control after long term space flight. *Frontiers in Neural Circuits*. 2023 April 17; 17: 1135434. DOI: <u>10.3389/</u> fncir.2023.1135434.

Medical Proteome Analysis of Osteoporosis and Bone Mass-related Proteins Using the Kibo Japanese Experiment Module of International Space Station (<u>Medical Proteomics</u>) — Egashira K, Ino Y, Nakai Y, Ohira T, Akiyama T, et al. Identification of gravity-responsive proteins in the femur of spaceflight mice using a quantitative proteomic approach. *Journal of Proteomics*. 2023 July 22; 288: 104976. DOI: <u>10.1016/j.</u> jprot.2023.104976.

<u>Muscle Biopsy</u> — Blottner D, Moriggi M, Trautmann G, Hastermann M, Capitanio D, et al. Space omics and tissue response in astronaut skeletal muscle after short and long duration missions. *International Journal of Molecular Sciences*. 2023 January; 24(4): 4095. DOI: 10.3390/ijms24044095.

Nutritional Status Assessment / Validation of Procedures for Monitoring Crewmember

Immune Function (Nutrition / Integrated Immune) — Zheng M, Charvat JM, Zwart SR, Mehta SK, Crucian BE, et al. Time-resolved molecular measurements reveal changes in astronauts during spaceflight. *Frontiers in Physiology*. 2023 July 14; 14: 1219221. DOI: 10.3389/fphys.2023.1219221.

Physiological Factors Contributing to Postflight Changes in Functional Performance (Functional Task Test) — Clement GR, Moudy SC, Macaulay TR, Bishop MO, Wood SJ. Mission-critical tasks for assessing risks from vestibular and sensorimotor adaptation during space exploration. *Frontiers in Physiology*. 2022 November 25; 13: 9pp. DOI: 10.3389/fphys.2022.1029161.

Prospective Observational Study of Ocular Health in ISS Crews (<u>Ocular Health</u>) — Ferguson CR, Pardon LP, Laurie SS, Young MH, Gibson CR, et al. Incidence and progression of chorioretinal folds during long-duration spaceflight. *JAMA Ophthalmology*. 2023 February 1; 141(2): 168-175. DOI: <u>10.1001/jamaophthalmol.2022.5681</u>.

Recovery of Functional Sensorimotor Performance Following Long Duration Space Flight (Field Test) — Rosenberg MJ, Reschke MF, Tomilovskaya ES, Wood SJ. Multiple field tests on landing day: Early mobility may improve postural recovery following spaceflight. *Frontiers in Physiology*. 2022 September 14; 13: 921368. DOI: 10.3389/fphys.2022.921368.*

Spaceflight Effects on Neurocognitive Performance: Extent, Longevity, and Neural Bases (<u>NeuroMapping</u>) — McGregor HR, Hupfeld KE, Pasternak O, Beltran NE, De Dios YE, et al. Impacts of spaceflight experience on human brain structure. *Scientific Reports*. 2023 June 8; 13(1): 7878. DOI: <u>10.1038/s41598-023-33331-8</u>.

Stability of Pharmacotherapeutic (<u>Stability-</u><u>Pharmacotherapeutic</u>) — Reichard JF, Phelps SE, Lehnhardt KR, Young MH, Easter BD. The effect of long-term spaceflight on drug potency and the risk of medication failure. *npj Microgravity*. 2023 May 5; 9(1): 35. DOI: <u>10.1038/s41526-023-00271-</u><u>6</u>.

Study of Processes for Informational Support of In-Flight Medical Support using an Onboard Medical Information System Integrated into the Information Control System of the ISS Russian Segment (BIMS) (BIMS) — Orlov OI, Popova II, Revyakin YG. [Upgrading methodology and hardand software for obtaining telemedicine video information in space flights]. Aviakosmicheskaia *i Ekologicheskaia Meditsina (Aerospace and Environmental Medicine)*. 2023; 57(2): 14-19. DOI: 10.21687/0233-528X-2023-57-2-14-19.

Studying the Variations of the Radiation Environment Along the Flight Path and in Compartments of the International Space Station and Time History of Dose Accumulation in a Spherical and Torso Phantoms Located Inside and Outside the Station-BUBBLE (<u>Matryeshka-R BUBBLE</u>) — Mitrikas VG. [Effective radiation doses of the Russian members of the main ISS missions]. *Aviakosmicheskaia i Ekologicheskaia Meditsina (Aerospace and Environmental Medicine)*. 2022 June 2; 56(4): 21-26. DOI: 10.21687/0233-528X-2022-56-4-21-26.*

The effect of long-term microgravity exposure on cardiac autonomic function by analyzing 48-hours electrocardiogram (<u>Biological</u> <u>Rhythms 48hrs</u>) — Otsuka K, Cornelissen G, Kubo Y, Shibata K, Mizuno K, et al. Methods for assessing change in brain plasticity at night and psychological resilience during daytime between repeated long-duration space missions. *Scientific Reports*. 2023 July 5; 13(1): 10909. DOI: <u>10.1038/</u> <u>s41598-023-36389-6</u>.

The MARROW study (Bone Marrow Adipose Reaction: Red Or White?) (Marrow) — Liu T, Melkus G, Ramsay T, Sheikh A, Laneuville O, et al. Bone marrow adiposity modulation after long duration spaceflight in astronauts. *Nature Communications*. 2023 August 9; 14(1): 4799. DOI: 10.1038/s41467-023-40572-8.

The MARROW study (Bone Marrow Adipose Reaction: Red Or White?) (Marrow) —

Stratis D, Trudel G, Rocheleau L, Pelchat M, Laneuville O. The transcriptome response of astronaut leukocytes to long missions aboard the International Space Station reveals immune modulation. *Frontiers in Immunology*. 2023 June 22; 14: 1171103. DOI: <u>10.3389/</u> <u>fimmu.2023.1171103</u>.

Time Perception in Microgravity — Kuldavletova O, Navarro Morales DC, Quarck G, Denise P, Clement GR. Spaceflight alters reaction time and duration judgment of astronauts. *Frontiers in Physiology*. 2023 March 17; 14: 10pp. DOI: 10.3389/fphys.2023.1141078.

Time Perception in Microgravity — Navarro-Morales DC, Kuldavletova O, Quarck G, Denise P, Clement GR. Time perception in astronauts on board the International Space Station. *npj Microgravity*. 2023 January 19; 9(1): 6. DOI: 10.1038/s41526-023-00250-x.

Vision Impairment and Intracranial Pressure

(VIIP) — Fall DA, Lee AG, Bershad E, Kramer LA, Mader TH, et al. Optic nerve sheath diameter and spaceflight: Defining shortcomings and future directions. *npj Microgravity*. 2022 October 6; 8(1): 1-11. DOI: <u>10.1038/s41526-022-00228-1</u>.

Vision Impairment and Intracranial Pressure

(VIIP) — Stern C, Yucel YH, zu Eulenburg P, Pavy Le Traon A, et al. Eye-brain axis in microgravity and its implications for Spaceflight Associated Neuro-ocular Syndrome. *npj Microgravity*. 2023 July 20; 9(1): 1-8. DOI: <u>10.1038/s41526-023-00300-4</u>.

PHYSICAL SCIENCES

3D Silicon Detector Telescope / Studying the Variations of the Radiation Environment Along the Flight Path and in Compartments of the International Space Station and Time History of Dose Accumulation in a Spherical and Torso Phantoms Located Inside and Outside the Station-BUBBLE (<u>TriTel / Matryeshka-R</u> <u>BUBBLE</u>) — Lishnevskii AE, Ivanova OA, Inozemtsev KO, Hirn A, Apathy I, et al. [Monitoring radiation loads and quality factor of ionizing space radiation in the ISS service module with the use of research equipment "Tritel"]. *Aviakosmicheskaia i Ekologicheskaia Meditsina (Aerospace and Environmental Medicine)*. 2022 June 2; 56(4): 89-94. DOI: 10.21687/0233-528X-2022-56-4-89-94.*

3D Silicon Detector Telescope / Studying the Variations of the Radiation Environment Along the Flight Path and in Compartments of the International Space Station and Time History of Dose Accumulation in a Spherical and Torso Phantoms Located Inside and Outside the Station-BUBBLE (<u>TriTel / Matryeshka-R</u> <u>BUBBLE</u>) — Lishnevskii AE, Shurshakov VA, Kartashov DA. Preliminary results of data processing of the TRITEL dosimeter as part of the Matryoshka-R space experiment onboard the Russian segment of the International Space Station. *Cosmic Research*. 2023 February; 61(1): 70-79. DOI: <u>10.1134/S001095252322001X</u>.

Advanced Combustion via Microgravity Experiments (<u>ACME</u>) — Chien Y, Stocker DP, Hegde UG, Dunn-Rankin D. Electric-field effects on methane coflow flames aboard the international space station (ISS): ACME E-FIELD flames. *Combustion and Flame*. 2022 December 1; 246: 112443. DOI: <u>10.1016/j.</u> <u>combustflame.2022.112443</u>.

Advanced Combustion via Microgravity

Experiments (ACME / Flame Design) — Frolov SM. Spherical diffusion flame in microgravity conditions: First results of joint Russian-American space experiment Flame Design - Adamant. 9TH International Symposium on Nonequilibrium Processes, Plasma, Combustion, and Atmospheric Phenomena, Sochi, Russia; 2021 October 5-9. 135-152. DOI: <u>10.30826/NEPCAP9B-13</u>.*

Advanced Protein Crystallization Facility / Protein Crystallization Diagnostics Facility

(APCF / PCDF) — Stapelmann J, Smolik G, Lautenschlager P, Lork W, Pletser V. Towards protein crystal growth on the International Space Station (ISS)—innovative tools, diagnostics and applications. *Journal of Crystal Growth*. 2001 November 1; 232(1): 468-472. DOI: 10.1016/ S0022-0248(01)01082-X.*

Advanced Twin Lifting and Aerobic System / International Space Station Summary of Research Performed (ATLAS / ISS Summary of Research) — Pant P, Rajawat AS, Goyal SB, Potgantwar A, Bedi P, et al. Al based technologies for International Space Station and space data. 2022 11th International Conference on System Modeling & Advancement in Research Trends (SMART), Moradabad, India; 2022 December. 19-25. DOI: 10.1109/SMART55829.2022.10046956.

Asymmetric Sawtooth and Cavity-Enhanced Nucleation-Driven Transport (PFMI-ASCENT) -

Sridhar K, Narayanan V, Bhavnani S. Asymmetric Sawtooth and Cavity-Enhanced Nucleation-Driven Transport (ASCENT) Experiment aboard the International Space Station – Microgravity outcomes. 2023 22nd IEEE Intersociety Conference on Thermal and Thermomechanical Phenomena in Electronic Systems (ITherm), Orlando, FL; 2023 May 30. 1-7. DOI: <u>10.1109/</u> ITherm55368.2023.10177649.

Atomic Clock Ensemble in Space (ACES)

 Gersl J. Relativistic theory for time and frequency transfer through flowing media with an application to the atmosphere of Earth. *Astronomy* & *Astrophysics*. 2023 May; 673: A144. DOI: 10.1051/0004-6361/202345994. Bose Einstein Condensate Cold Atom Lab (BECCAL) — Marburger JP, Wenzlawski A, Rosendo E, Sellami F, Hellmig O, et al. A highly stable optical bench system for the NASA-DLR BECCAL mission. *International Conference on Space Optics* — *ICSO 2022*, Dubrovnik, Croatia; 2022 October 3-7. 170. DOI: <u>10.1117/12.2690882</u>.

BRazing of Aluminum alloys IN Space (BRAINS) (SUBSA-BRAINS) — Wu Y, Lazaridis K, Krivilyov MD, Mesarovic SD, Sekulic DP. Effects of gravity on the capillary flow of a molten metal. *Colloids and Surfaces A: Physicochemical and Engineering Aspects.* 2023 January 5; 656(Part A): 130400. DOI: 10.1016/j.colsurfa.2022.130400.

Burning Rate Emulator (BRE) — Dehghani P, de Ris JL, Quintiere JG. Demonstrating steady burning for small flat materials in microgravity in a quiescent ambient. *Proceedings of the Combustion Institute*. 2023 June 7; 39(3): 3949-3958. DOI: 10.1016/j.proci.2022.08.107.

Burning Rate Emulator (BRE) — Dehghani P, Quintiere JG. Theoretical analysis and predictions of burning in microgravity using a burning emulator. *Combustion and Flame*. 2021 November; 233: 111572. DOI: <u>10.1016/j.</u> combustflame.2021.111572.*

Capillary Flow Experiment - 2 (CFE-2) — McCraney JT, Bostwick JB, Weislogel MM, Steen PH. Bubble migration in containers with interior corners under microgravity conditions. *Experiments in Fluids*. 2023 July 27; 64(8): 140. DOI: <u>10.1007/</u> <u>s00348-023-03677-w</u>.

Cold Atom Lab — Gaaloul N, Meister M, Corgier R, Pichery A, Boegel P, et al. A space-based quantum gas laboratory at picokelvin energy scales. *Nature Communications*. 2022 December 12; 13(1): 7889. DOI: 10.1038/s41467-022-35274-6.

Columnar-to-Equiaxed Transition in

Solidification Processing (CETSOL) — Abou-Khalil L, Thompson ZT, Reinhart G, Stan T, Sturz L, et al. Three-dimensional investigation of fragment distribution in Al – 7 wt.% Si solidified in microgravity. *Acta Materialia*. 2023 May 15; 250: 118882. DOI: <u>10.1016/j.actamat.2023.118882</u>.

Columnar-to-Equiaxed Transition in

Solidification Processing (CETSOL) — Williams TJ, Beckermann C. Benchmark Al-Cu solidification experiments in microgravity and on Earth. *Metallurgical and Materials Transactions A*. 2023 February; 54: 405-422. DOI: <u>10.1007/s11661-022-</u> 06909-6.

Columnar-Equiaxed Transition in Solidification Processing for the Transparent Alloys

Instrument (Transparent Alloys - CETSOL) — Sturz L, Schraml M, Mockel P, Kohler W, Witusiewicz VT, et al. Influence of Soret effect on the pre-solidification state in the neopentylglycol-(D)camphor system during microgravity experiments. *Journal of Crystal Growth*. 2023 January; 601(1): 126953. DOI: <u>10.1016/j.</u> jcrysgro.2022.126953.

Crystal growth mechanisms associated with the macromolecules adsorbed at a growing interface - Microgravity effect for self-

oscillatory growth - 2 (<u>Ice Crystal 2</u>) — Miura H, Furukawa Y. Spontaneous oscillatory growth of ice crystals in supercooled water under a microgravity environment: Theoretical hypothesis on the effect of antifreeze glycoprotein. *Journal of Crystal Growth*. 2023 February 1; 603: 127044. DOI: 10.1016/j.jcrysgro.2022.127044.

Demonstration of Small Optical Communication

System (SOLISS) — Trinh PV, Kolev DR, Shiratama K, Carrasco-Casado A, Munemasa Y, et al. Experimental verification of fiber coupling characteristics for FSO downlinks from the International Space Station. *Optics Express*. 2023 February 27; 31(5): 9081-9097. DOI: <u>10.1364/</u> <u>OE.484512</u>. Detection, Monitoring, and Study of Terrestrial Gamma Ray Flashes (TGRF) in Low Earth Orbit Using a Rapid Acquisition Atmospheric Detector (RAAD) Consisting of Photo-multiplier Tubes (PMT) and Silicon Photo-multipliers (SiPM) (Light-1) — Di Giovanni A, Arneodo F, Alkindi LR, Oikonomou P, Kalos S, et al. The scientific payload of LIGHT-1: A 3U CubeSat mission for the detection of Terrestrial Gammaray Flashes. Nuclear Instruments and Methods in Physics Research Section A: Accelerators, Spectrometers, Detectors and Associated Equipment. 2023 March 1; 1048: 167992. DOI: 10.1016/j.nima.2022.167992.

DEvice for the study of Critical Llquids and Crystallization - Directional Solidification Insert (DECLIC-DSI) — Song Y, Mota FL, Tourret D, Ji K, Billia B, et al. Cell invasion during competitive growth of polycrystalline solidification patterns. *Nature Communications*. 2023 April 19; 14(1): 2244. DOI: 10.1038/s41467-023-37458-0.

Dose Distribution Inside the International Space Station - 3D / Dose Distribution Inside ISS -Dosimetry for Biological Experiments in Space (DOSIS-3D / DOSIS-DOBIES) — Matthia D, Burmeister S, Przybyla B, Berger T. Active radiation measurements over one solar cycle with two DOSTEL instruments in the Columbus laboratory of the International Space Station. *Life Sciences in Space Research*. 2023 April 12; epub: 21pp. DOI: 10.1016/j.lssr.2023.04.002.

Effects of Impurities on Perfection of Protein Crystals, Partition Functions, and Growth Mechanisms (Advanced Nano Step) — Suzuki Y, Ninomiya A, Fukuyama S, Shimaoka T, Nagai M, et al. Highly purified glucose isomerase crystals under microgravity conditions grow as fast as those on the ground do. *Crystal Growth and Design*. 2022 December 7; 22(12): 7074-7078. DOI: <u>10.1021/</u> acs.cgd.2c00751.

Electromagnetic Levitator Batch 2 -Investigation of Thermophysical Properties of Liquid Semiconductors in the Melt and in the Undercooled State under Microgravity Conditions (EML Batch 2 - SEMITHERM) — Bracker GP, Luo Y, Damaschke B, Samwer K, Hyers RW. Examining the influence of turbulence on viscosity measurements of molten germanium under reduced gravity. *npj Microgravity*. 2022 November 24; 8(1): 1-4. DOI: <u>10.1038/s41526-022-</u> 00238-z.

Electrostatic Levitation Furnace (ELF) —

Ishikawa T, Paradis P, Koyama C. Thermophysical property measurements of refractory oxide melts with an Electrostatic Levitation Furnace in the International Space Station. *Frontiers in Materials*. 2022 July 22; 9: 11pp. DOI: <u>10.3389/fmats.2022.954126</u>.*

Electrostatic Levitation Furnace (ELF) — Nawer J, Ishikawa T, Oda H, Koyama C, Matson DM. Uncertainty quantification of thermophysical property measurement in space and on Earth: A study of liquid Platinum using electrostatic levitation. *Journal of Astronomy and Space Sciences*. 2023 September 15; 40(3): 93-100. DOI: 10.5140/JASS.2023.40.3.93.

Electrostatic Levitation Furnace (ELF) — Nawer J, Ishikawa T, Oda H, Koyama C, Saruwatari H, et al. A quantitative comparison of thermophysical property measurement of CMSX-4® Plus (SLS) in microgravity and terrestrial environments. *High Temperatures-High Pressures*. 2023 February; 52(3-4): 323-339. DOI: <u>10.32908/http.v52.1407</u>.

Electrostatic Levitation Furnace (ELF) — Nawer J, Ishikawa T, Oda H, Saruwatari H, Koyama C, et al. Uncertainty analysis and performance evaluation of thermophysical property measurement of liquid Au in microgravity. *npj Microgravity*. 2023 May 24; 9(1): 1-9. DOI: 10.1038/s41526-023-00277-0. **Electrostatic Levitation Furnace (ELF)** — Nawer J, Matson DM. Quantifying facility performance during thermophysical property measurement of liquid Zr using Electrostatic Levitation. *High Temperatures-High Pressures*. 2022 July; 52(2): 123-138. DOI: <u>10.32908/http.v52.1315</u>.*

Electrostatic Levitation Furnace (ELF) — Oda H, Shimonishi R, Koyama C, Ito T, Ishikawa T. Determining the density of molten Y2O3 using an electrostatic levitation furnace in the International Space Station. *High Temperatures-High Pressures*. 2023 January; 52(3-4): 341-350. DOI: <u>10.32908/</u> <u>http.v52.1375</u>.

Electrostatic Levitation Furnace (ELF) —

Taguchi S, Hasome H, Shimizu S, Ishiwata R, Inoue R, et al. Proposal of temperature correction of molten oxide based on its emissivity for measurement of temperature dependence of its density using ELF in ISS. *International Journal of Microgravity Science and Application*. 2023 January 31; 40(1): 400101. DOI: <u>10.15011/</u> jasma.40.400101.

Elucidating the Ammonia Electrochemical Oxidation Mechanism via Electrochemical Techniques at the ISS (Ammonia Electrooxidation Lab at the ISS (AELISS)) — Morales-Navas C, Martinez-Rodriguez RA, Vidal-Iglesias FJ, Pena-Duarte A, et al. Autonomous electrochemical system for ammonia oxidation reaction measurements at the International Space Station. *npj Microgravity*. 2023 March 8; 9(1): 1-6. DOI: <u>10.1038/s41526-023-00265-4</u>.

EML Batch 1 - NEQUISOL Experiment —

Galenko PK, Toropova LV, Alexandrov DV, Phanikumar G, Assadi H, et al. Anomalous kinetics, patterns formation in recalescence, and final microstructure of rapidly solidified Al-rich Al-Ni alloys. *Acta Materialia*. 2022 December; 241: 118384. DOI: <u>10.1016/j.actamat.2022.118384</u>.

Flow Boiling and Condensation Experiment (FBCE) — Lee J, Kim S, Mudawar I. Assessment of computational method for highly subcooled flow boiling in a horizontal channel with one-sided heating and improvement of bubble dispersion. *International Journal of Thermal Sciences*. 2023 February; 184: 107963. DOI: <u>10.1016/j.</u>

<u>ijthermalsci.2022.107963</u>.

Flow Boiling and Condensation Experiment

(FBCE) — Lee H, Mudawar I, Hasan MM. Experimental and theoretical investigation of annular flow condensation in microgravity. *International Journal of Heat and Mass Transfer*. 2013 June; 61: 293-309. DOI: <u>10.1016/j.</u> <u>ijheatmasstransfer.2013.02.010</u>.*

Flow Boiling and Condensation Experiment

(FBCE) — Mudawar I, Darges SJ, Devahdhanush VS. Parametric experimental trends, interfacial behavior, correlation assessment, and interfacial lift-off model predictions of critical heat flux for microgravity flow boiling with subcooled inlet conditions – Experiments onboard the International Space Station. *International Journal of Heat and Mass Transfer.* 2023 October 1; 124296. DOI: 10.1016/j.ijheatmasstransfer.2023.124296.

Flow Boiling and Condensation Experiment

(FBCE) — Mudawar I, Devahdhanush VS, Darges SJ, Hasan MM, Nahra HK, et al. Heat transfer and interfacial flow physics of microgravity flow boiling in single-side-heated rectangular channel with subcooled inlet conditions – Experiments onboard the International Space Station. *International Journal of Heat and Mass Transfer*. 2023 June 15; 207: 123998. DOI: <u>10.1016/j.</u> <u>ijheatmasstransfer.2023.123998</u>.

Flow Boiling and Condensation Experiment

(FBCE) — Mudawar I, Lee J. Experimental and computational investigation into hydrodynamic and heat transfer characteristics of subcooled flow boiling on the International Space Station. *International Journal of Heat and Mass Transfer*. 2023 June 15; 207: 124000. DOI: <u>10.1016/j.</u> ijheatmasstransfer.2023.124000. Flow Boiling and Condensation Experiment

(FBCE) — Park I, O'Neill LE, Kharangate CR, Mudawar I. Assessment of body force effects in flow condensation, Part I: Experimental investigation of liquid film behavior for different orientations. *International Journal of Heat and Mass Transfer*. 2017 March; 106: 295-312. DOI: 10.1016/j.ijheatmasstransfer.2016.05.065.*

FSL Soft Matter Dynamics - Hydrodynamics of Wet Foams (FOAM) — Galvani N, Pasquet M, Mukherjee A, Requier A, Cohen-Addad S, et al. Hierarchical bubble size distributions in coarsening wet liquid foams. *Proceedings of the National Academy of Sciences.* 2023 September 14; 120(38): 1-23. DOI: <u>10.1073/pnas.2306551120</u>

FSL Soft Matter Dynamics - Hydrodynamics of Wet Foams (FOAM) — Pasquet M, Galvani N, Pitois O, Cohen-Addad S, Hohler R, et al. Aqueous foams in microgravity, measuring bubble sizes. *Comptes Rendus Mécanique*. 2023 May 12; 351(S2): 1-23. DOI: <u>10.5802/crmeca.153</u>.

FSL Soft Matter Dynamics - Hydrodynamics of Wet Foams (FOAM) — Pasquet M, Galvani N, Requier A, Cohen-Addad S, Hohler R, et al. Coarsening transitions of wet liquid foams under microgravity conditions. *Soft Matter*. 2023 August 8; 19(33): 6267-6279. DOI: <u>10.1039/d3sm00535f</u>.

Fundamental Research on International Standard of Fire Safety in Space - Base for Safety of Future Manned Missions (FLARE) — Guo F, Kawaguchi S, Hashimoto N, Fujita O. Effect of pyrolysis kinetic parameters on the overload ignition of polymer insulated wires in microgravity. *Proceedings of the Combustion Institute*. 2023 June 7; 39(3): 3939-3947. DOI: <u>10.1016/j.</u> <u>proci.2022.08.087</u>.

Hourglass (Hourglass) — Ozaki S, Ishigami G, Otsuki M, Miyamoto H, Wada K, et al. Granular flow experiment using artificial gravity generator at International Space Station. *npj Microgravity*. 2023 August 8; 9(1): 1-13. DOI: <u>10.1038/s41526-023-</u> <u>00308-w</u>.

Inertial Spreading with Vibration and Water Coalescence (Drop Vibration) — McCraney JT, Kern V, Daniel S, Bostwick JB, Steen PH. Oscillations of Drops with Mobile Contact Lines on the International Space Station: Elucidation of Terrestrial Inertial Droplet Spreading. *Physical Review Letters*. 2022 August 16; 129(8): DOI: 10.1103/PhysRevLett.129.084501.*

Inertial Spreading with Vibration and Water Coalescence (<u>Drop Vibration</u>) — McCraney JT, Ludwicki J, Bostwick JB, Daniel S, Steen PH. Coalescence-induced droplet spreading: experiments aboard the International Space Station. *Physics of Fluids*. 2022 December 13; 34: 122110. DOI: <u>10.1063/5.0125279</u>.

International Space Station Hybrid Electronic Radiation Assessor (ISS HERA) — Stoffle NN, Campbell-Ricketts T, Castro AJ, Gaza R, et al. HERA: A Timepix-based radiation detection system for Exploration-class space missions. *Life Sciences in Space Research*. 2023 March 21; epub: DOI: 10.1016/j.lssr.2023.03.004.

Electromagnetic Levitator Batch 2 and 3 / International Space Station Summary of Research Performed (<u>MULTIPHAS</u> / <u>CCEMLCC</u> / <u>ELFSTONE</u> / <u>LIPHASE</u> / <u>NEQUISOL</u> / <u>PARSEC</u> / <u>QUASI</u> / ISS Summary of Research) — Matson DM, Battezzati L, Galenko PK, Gandin C, Gangopadhyay AK, et al. Electromagnetic levitation containerless processing of metallic materials in microgravity: Rapid solidification. *npj Microgravity*. 2023 August 15; 9(1): 1-14. DOI: <u>10.1038/s41526-023-00310-2</u>.

Materials International Space Station Experiment-13-NASA (<u>MISSE-13-NASA</u>) — Delmas W, Erickson S, Arteaga J, Woodall M, Scheibner M, et al. Evaluation of hybrid perovskite prototypes after 10-month space flight on the International Space Station. *Advanced Energy Materials*. 2023 May 19; 13(19): 2203920. DOI: 10.1002/aenm.202203920.

Materials International Space Station Experiment-16-Commercial (MISSE-16-

<u>Commercial</u>) — Plis EA, Bengtson MT, Engelhart DP, Badura GP, Cowardin HM, et al. Spacecraft materials degradation under space-simulated low Earth orbit (LEO) environment. *AIAA SCITECH 2023 Forum*, National Harbor, MD & Online; 2023 January 23. 11pp. DOI: <u>10.2514/6.2023-1956</u>.

Materials International Space Station Experiment-16-Commercial (MISSE-16-

<u>Commercial</u>) — Plis EA, Bengtson MT, Engelhart DP, Badura GP, Cowardin HM, et al. Ground testing of the 16th Materials International Space Station Experiment Materials. *Journal of Spacecraft and Rockets*. 2023 March; 60(2): 385-390. DOI: <u>10.2514/1.A35502</u>.

Materials International Space Station Experiment-16-Commercial (MISSE-16-

<u>Commercial</u>) — Shah JR, Bengtson MT, Plis EA, Hoffmann RC, Ferguson DC, et al. Spacecraft material characterization using reflectane spectra extracted from RGB/IR color images. *AIAA SCITECH 2023 Forum,* National Harbor, MD & Online; 2023 January 23. 9pp. DOI: <u>10.2514/6.2023-1957</u>.

Material Science on Solidification of

Concrete (<u>Concrete Hardening</u>**)** — Mueller JT, Rattenbacher B, Tell K, Rosch C, Welsch T, et al. Space hardware for concrete sample production on ISS "MASON concrete mixer". *npj Microgravity*. 2023 July 21; 9(1): 1-9. DOI: <u>10.1038/s41526-023-</u><u>00304-0</u>.

Metastable Solidification of Composites: Novel Peritectic Structures and In-Situ Composites for the Transparent Alloys Instrument (<u>Transparent</u> <u>Alloys - METCOMP</u>) — Ludwig A, Mogeritsch JP. In situ study of peritectic couple growth under purely diffusive conditions. *Metallurgical and Materials Transactions A*. 2023 April 26; 54: 4179– 4187. DOI: <u>10.1007/s11661-023-07052-6</u>.

Metastable Solidification of Composites: Novel Peritectic Structures and In-Situ Composites for the Transparent Alloys Instrument (<u>Transparent</u> <u>Alloys - METCOMP</u>) — Ludwig A, Mogeritsch JP. Observations of peritectic couple growth for a hyper-peritectic alloy under microgravity conditions. *IOP Conference Series: Material Science and Engineering*. 2023 January; 1274(1): 012032. DOI: 10.1088/1757-899X/1274/1/012032.

Microgravity Investigation of Cement

Solidification (MICS) — Saseendran V, Yamamoto N, Collins PJ, Radlinska A, Pineda EJ, et al. Reconstruction of tricalcium silicate microstructures for repeating unit cell analysis. *AIAA SCITECH* 2023 Forum, National Harbor, MD & Online; 2023 January 23-27. 13. DOI: 10.2514/6.2023-2025.

<u>Multiscale Boiling</u> — Bucci M, Zupancic M, Garivalis AI, Sielaff A, Di Marco P, et al. The role of the electric field in the departure of vapor bubbles in microgravity. *Physics of Fluids*. 2023 January 4; 35(1): 017109. DOI: <u>10.1063/5.0127123</u>.

Multiscale Boiling — Raza MQ, von Kockritz M, Sebilleau J, Colin C, Zupancic M, et al. Coalescence-induced jumping of bubbles in shear flow in microgravity. *Physics of Fluids*. 2023 February 24; 35(2): 023333. DOI: 10.1063/5.0138200.

Observation of Liquid Behavior in Partial G

Environment (Liquid Behavior) — Chino S, Murakami G, Kusano M, Kurose K, Sakamoto Y, et al. Behaviors of liquid partially filled in sealed vessels under normal gravity conditions – Toward on-orbit experiment aboard the ISS. *International Journal of Microgravity Science and Application*. 2023 April 30; 40(2): 400202. DOI: <u>10.15011/</u> jasma.40.400202.

Packed Bed Reactor Experiment and Packed Bed Reactor Experiment -2 (PBRE / PBRE-2)

— Taghavi M, Motil BJ, Nahra HK, Balakotaiah V. The international space station packed bed reactor experiment: capillary effects in gas-liquid twophase flows. *npj Microgravity*. 2023 July 18; 9(1): 55. DOI: <u>10.1038/s41526-023-00302-2</u>. Plasma Kristall-4 (PK-4) — Joshi E, Pustylnik MY, Thoma MH, Thomas HM, Schwabe M. Recrystallization in string-fluid complex plasmas. *Physical Review Research*. 2023 March 2; 5(1): L012030. DOI: <u>10.1103/</u> PhysRevResearch.5.L012030.

Plasma Kristall-4 (PK-4) — Zhukhovitskii DI. Dust ionization and dust acoustic waves in the DC low-pressure gas discharge under microgravity conditions. *Plasma Physics Reports*. 2022 October 1; 48(10): 162-1065. DOI: <u>10.1134/</u> <u>\$1063780X22600554</u>.

Radiation Environment Monitor (Radiation Environment Monitor) — Kroupa M, Campbell-Ricketts T, George SP, Bahadori AA, et al. Particle showers detected on ISS in Timepix pixel detectors. *Life Sciences in Space Research*. 2023 February 26; epub: 20pp. DOI: <u>10.1016/j.</u> Issr.2023.02.004.

Resonance Induced Instability for Surface Tension determination (RIIST) (ELF-Resonanceinduced Instability) — Brosius N, Livesay J, Karpinski Z, Singiser R, SanSoucie M, et al. Characterization of oscillation modes in levitated droplets using image and non-image based techniques. *npj Microgravity*. 2023 January 18; 9(1): 1-7. DOI: <u>10.1038/s41526-023-00254-7</u>.

<u>SODI-DCMIX</u> — Shevtsova V, Santos CI, Sechenyh V, Legros J, Mialdun A. Diffusion and soret in ternary mixtures. Preparation of the DCMIX2 experiment on the ISS. *Microgravity Science and Technology*. 2014. 25: 283. DOI: 10.1007/s12217-013-9349-6.*

Space Test Program-Houston 7-Falcon Neuro (<u>STP-H7-Falcon Neuro</u>) — Arja S, Marcireau A, Balthazor RD, McHarg MG, Afshar S, et al. Density invariant contrast maximization for neuromorphic Earth observations. *CVPR 2023 Workshop on Event-based Vision*, Vancouver, BC, Canada; 2023 June 18-22. 11pp. DOI: <u>10.48550/</u> arXiv.2304.14125

Structure analyses and particle interaction studies of Colloid by laser diffractometry in microgravity (Kikuchi-Kossel) — Miki H, Ishigami T, Yamanaka J, Okuzono T, Toyotama A, et al. Clustering of charged colloidal particles in the microgravity environment of space. *npj Microgravity*. 2023 April 29; 9(1): 33. DOI: <u>10.1038/</u> <u>s41526-023-00280-5</u>.

Thermo-physical Properties of Liquid and Heterogeneous Solidification Behavior of Powder Metals for 3D Printer (<u>Hetero-3D</u>) –

Hanada C, Aoki H, Ueta Y, Kadoi K, Mabuchi Y, et al. Suppression of Bubble Formation in Levitated Molten Samples of Ti6Al4V with TiC for Hetero-3D at the International Space Station (ISS). *International Journal of Microgravity Science and Application*. 2023 July 31; 40(3): 400301. DOI: 10.15011/jasma.40.400301.

Solidification along a Eutectic Path in Binary Alloys for the Transparent Alloys Instrument / Solidification along a Eutectic Path in Ternary Alloys Experiment (<u>Transparent Alloys-SEBA</u> — <u>Transparent Alloys-SETA</u>) Akamatsu S, Bottin-Rousseau S, Serefoglu M, Witusiewicz VT, Hecht U, et al. In situ experiments in microgravity and phase-field simulations of the lamellar-to-rod transition during eutectic growth. *Comptes Rendus Mécanique*. 2023 February 8; 351(S2): 1-13. DOI: 10.5802/crmeca.142.

Technology Development and Demonstration Active Tissue Equivalent Dosimeter (<u>Active</u>

Tissue Equivalent Dosimeter) — Hayes BM, Causey OI, Gersey BB, Benton ER. Active tissue equivalent dosimeter: A tissue equivalent proportional counter flown onboard the International Space Station. Nuclear Instruments and Methods in Physics Research Section A: Accelerators, Spectrometers, Detectors and Associated Equipment. 2022 April 1; 1028: 166389. DOI: 10.1016/j.nima.2022.166389.*

TECHNOLOGY DEVELOPMENT AND DEMONSTRATION

Analysis of International Space Station Plasma Interaction (Plasma Interaction Model) — Alred J, Barsamian H, Reddell BD, Mikatarian RR, Koontz SL. ISS Plasma Interaction Analysis. 55th International Astronautical Congress, Vancouver, Canada; 2001 October. 11pp. DOI: <u>10.2514/6.IAC-</u> 04-T.2.03.*

Astrobee — Kwok Choon S, Hudson J, Romano M. Orbital hopping maneuvers with two Astrobee free-flyers: Ground and flight experiments. *Frontiers in Robotics and AI.* 2022 November 25; 9: 1004165. DOI: 10.3389/frobt.2022.1004165.

Astrobee — Sheeran BP, Wagner AR. Robot guided emergency evacuation from a simulated space station. *AIAA SCITECH 2023 Forum*, National Harbor, MD & Online; 2023 January 23. 13pp. DOI: 10.2514/6.2023-0156.

Astrobee Maneuvering by Robotic Manipulator Hopping (<u>Astrobatics</u> / <u>Astrobee</u>) — Kwok Choon ST, Romano M, Hudson J. Orbital hopping maneuvers with Astrobee on-board the International Space Station. *Acta Astronautica*. 2023 June; 207: 62-76. DOI: <u>10.1016/j.</u> actaastro.2023.02.034.

Cubsat Laser Infrared Crosslink, Vehicle A (CLICK A) — Kammerer W, Grenfell P, Hyest L, Serra P, Tomio H, et al. CLICK mission flight terminal optomechanical integration and testing. *International Conference on Space Optics — ICSO* 2022, Dubrovnik, Croatia; 2022 October 3-7. 108. DOI: <u>10.1117/12.2690321</u>.

Divert Unwanted Space Trash (DUST) — Harrad SJ, Abdallah MA, Drage D, Meyer ME. Persistent organic contaminants in Dust from the International Space Station. *Environmental Science* & *Technology Letters*. 2023 September 12; 10(9): 768-772. DOI: <u>10.1021/acs.estlett.3c00448</u>.

ILLUMA-T — Khatri FI, Gonnsen Z, Wang JP, Mikulin O, Schulein RT, et al. System level TVAC functional testing for the Integrated LCRD Low-Earth Orbit User Modem and Amplifier Terminal (ILLUMA-T) payload destined for the International Space Station. *Free-Space Laser Communications XXXV*, San Francisco, California; 2023 March 15. 94-99. DOI: <u>10.1117/12.2649326</u>.

ILLUMA-T — Israel D, Edwards BL, Butler RL, Moores JD, Piazzolla S, et al. Early results from NASA's laser communications relay demonstration (LCRD) experiment program. *Free-Space Laser Communications XXXV*, San Francisco, California; 2023 March 15. 10-24. DOI: <u>10.1117/12.2655481</u>.

International Space Station Internal Radiation Monitoring (ISS Internal Radiation Monitoring)

— Benghin VV, Shurshakov VA, Osedlo V, Mitrikas VG, Drobishev S, et al. Results of long-term radiation environment monitoring by the Russian RMS system on board Zvezda module of the ISS. *Life Sciences in Space Research*. 2022 November 11; epub: 11pp. DOI: <u>10.1016/j.lssr.2022.11.002</u>.

International Space Station Internal Radiation Monitoring (ISS Internal Radiation Monitoring)

— Markov AV, Gribachev KG, Lyagushin VI, Volkov AN, Germantsev YL, et al. Results of measurements obtained in the first phase of the Radiation Monitoring System deployment on the Russian segment of the International Space Station. 6th Workshop on Radiation Monitoring for the International Space Station (WRMISS), Oxford, UK; 2001 September 12-14. 16pp.*

International Space Station Summary of Research Performed (ISS Summary of Research) — Ma B, Jiang Z, Liu Y, Xie Z. Advances in space robots for on-orbit servicing:

A comprehensive review. Advanced Intelligent Systems. 2023 August; 5(8): 2200397. DOI: 10.1002/aisy.202200397.

LightCube CubeSat (LightCube) — Berkhout L, McCormick C, Jacobs DC, Sanchez de la Vega J. Demodulation demonstration using the LightCube CubeSat. *Proceedings of the 13th Annual GNU Radio Conference*, Tempe, AZ; 2023 September 13. 6pp. Materials International Space Station Experiment – 1 and 2, 3 and 4, and 5 (MISSE <u>1 and 2, 3 and 4, and 5</u>) — Kiefer RL, Gabler WJ, Hovey MT, Thibeault SA. The effects of exposure in space on two high-performance polymers. *Radiation Physics and Chemistry*. 2011 February; 80(2): 126-129. DOI: <u>10.1016/j.</u> radphyschem.2010.07.019.*

Quetzal-1 — Alvarez D, Aguilar-Nadalini A, Bagur JA, Ayerdi V, Zea L. Design and on-orbit performance of the attitude determination and passive control system for the Quetzal-1 CubeSat. *Journal of Small Satellites*. 2023 May/June; 12(2): 1231-1247.

Quetzal-1 — Aguilar-Nadalini A, Chung KH, Marsicovetere C, Medrano JF, Miranda E, et al. Design and on-orbit performance of the electrical power system for the Quetzal-1 CubeSat. *Journal* of Small Satellites. 2023 May/June; 12(2): 1201-1229.

Spaceborne Computer-2 High Performance Commercial Off-The-Shelf (COTS) Computer

System on the ISS (<u>Spaceborne Computer-2</u>) — Dunkel E, Swope J, Candela A, West L, Chien S, et al. Benchmarking deep learning models on Myriad and Snapdragon processors for space applications. *Journal of Aerospace Information Systems*. 2023 October; 20(10): 660-674. DOI: <u>10.2514/1.1011216</u>.

Spaceborne Computer-2 High Performance Commercial Off-The-Shelf (COTS) Computer

System on the ISS (Spaceborne Computer-2) — Dunkel E, Swope J, Towfic Z, Chien S, Russell D, et al. Benchmarking deep learning inference of remote sensing imagery on the Qualcomm Snapdragon And Intel Movidius Myriad X processors onboard the International Space Station. 2022 IEEE International Geoscience and Remote Sensing Symposium (IGARSS 2022), Kuala Lumpur, Malaysia; 2022 July. 5301-5304. DOI: 10.1109/IGARSS46834.2022.9884906.

Spaceborne Computer-2 High Performance Commercial Off-The-Shelf (COTS) Computer

System on the ISS (Spaceborne Computer-2) — Swope J, Mirza F, Dunkel E, Towfic Z, Chien S, et al. Benchmarking remote sensing image processing and analysis on the Snapdragon processor onboard the International Space Station. 2022 IEEE International Geoscience and Remote Sensing Symposium (IGARSS 2022), Kuala Lumpur, Malaysia; 2022 July. 5305-5308. DOI: 10.1109/IGARSS46834.2022.9883675.

Spacecraft Fire Experiment-IV (Saffire-IV) -

Thomsen M, Cruz JJ, Escudero F, Fuentes A, Fernandez-Pello AC, et al. Determining flame temperature by broadband two color pyrometry in a flame spreading over a thin solid in microgravity. *Proceedings of the Combustion Institute*. 2023 June 7; 39(3): 3909-3918. DOI: <u>10.1016/j.</u> <u>proci.2022.07.237</u>.

Space Test Program-H5 Automated Plume

Sentry (STP-H5 APS) — Maldonado CA, Ketsdever AD, Balthazor RD, Neal P, Wilson GR, et al. Automated plume sentry observations during International Space Station thermal control system venting. *Journal of Spacecraft and Rockets*. 2023 January; 60(1): 339-350. DOI: <u>10.2514/1.A35155</u>.

SPHERES-Slosh (SPHERES-Slosh) ----

Chintalapati S, Holicker CA, Schulman RE, Contreras E, Gutierrez HM, et al. Design of an experimental platform for acquisition of liquid slosh data aboard the International Space Station. *48th AIAA/ASME/SAE/ASEE Joint Propulsion Conference & Exhibit*, Atlanta, Georgia; 2012 July 30. 17pp. DOI: <u>10.2514/6.2012-4297</u>.*

SPHERES-Slosh (SPHERES-Slosh) — Lapilli GD, Kirk DR, Gutierrez HM, Schallhorn P, Marsell BS, et al. Results of microgravity fluid dynamics captured with the Spheres-Slosh experiment. *66th International Astronautical Congress*, Jerusalem, Israel; 2015 October 12. 7pp.*

SPHERES-Slosh (SPHERES-Slosh) — Marcell B, Griffin D, Schallhorn P, Roth J. High Accuracy Liquid Propellant Slosh Predictions Using an Integrated CFD and Controls Analysis Interface. *Thermal and Fluids Analysis Workshop 2012*, Pasadena, CA; 2012 January. 10 pp.* SPHERES-Slosh (SPHERES-Slosh) — Storey JM, Kirk DR, Marsell BS, Schallhorn P. Progress towards a microgravity CFD validation study using the ISS SPHERES-SLOSH experiment. *AIAA Propulsion and Energy 2020 Forum*, Virtual Event; 2020 August 24-28. 10pp. DOI: <u>10.2514/6.2020-3814</u>.*

SPHERES Tether Slosh (SPHERES Tether

Slosh) — Behruzi P, Roascio D, Lapilli GD, Kirk DR, Zachrau HJ. SPHERES TETHER SLOSH free flyer experiment on ISS. 2018 Joint Propulsion Conference, Cincinnati, Ohio; 2018 July 9. 18pp. DOI: <u>10.2514/6.2018-4939</u>.*

SPHERES Tether Slosh (SPHERES Tether

Slosh) — Marcell B, Griffin D, Schallhorn P, Roth J. Integrated CFD and Controls Analysis Interface for High Accuracy Liquid Propellant Slosh Predictions. 50th AIAA Aerospace Sciences Meeting including the New Horizons Forum and Aerospace Exposition, Nashville, Tennessee; 2012 January 9-12. 10pp. DOI: <u>10.2514/6.2012-308</u>.*

Surface Avatar is a Multipurpose Avatar and Robots Collaborating with Intuitive Interface

(Surface Avatar) — Lii NY, Schmaus P, Leidner DS, Krueger T, Grenouilleau J, et al. Introduction to Surface Avatar: The first heterogeneous robotic team to be commanded with scalable autonomy from the ISS. 73rd International Astronautical Congress (IAC), Paris, France; 2022 September. 10pp.

Validating New Omnidirectional Radiation Monitoring on ISS (<u>RadMap Telescope</u>)

— Losekamm MJ, Berger T, Hinderberger P, Kendelbacher T, Kuehnel CH, et al. Measuring cosmic rays with the RadMap Telescope on the International Space Station. *Proceedings of 38th International Cosmic Ray Conference — PoS (ICRC2023)*, Nagoya, Japan; 2023 August 3. 099. DOI: <u>10.22323/1.444.0099</u>.

EDUCATIONAL ACTIVITIES

Carbon Sequestration and Bioremediation — Bouaghad EH, Souitat N, Bourbouh H, Besri Z, Redouane N, et al. Space education and outreach in Morocco through the introduction of the hands on Cubesat farm experiment "Exolab-Mor-1" for K6 to 12 students. 73rd International Astronautical Congress (IAC), Paris, France; 2022 September 22. 7pp.*

*Indicates published prior to October 1, 2022.

Resources

To Learn More...

National Aeronautics and Space Administration https://www.nasa.gov/stationresults/ https://www.nasa.gov/stationexperiments/

Canadian Space Agency https://www.asc-csa.gc.ca/eng/iss/

European Space Agency

https://www.esa.int/Science_Exploration/Human_and_Robotic_Exploration/International_ Space_Station

Japan Aerospace Exploration Agency

https://humans-in-space.jaxa.jp/en/

State Space Corporation ROSCOSMOS

http://en.ROSCOSMOS.ru/202/

Italian Space Agency

https://www.asi.it/en/life-in-space/international-space-station/



