

The most important thing we build is trust



# Lithium-Ion Cell Balancing Electronics – Benefiting the

Satellite Industry Presenter: Joseph Castaldo Director of Sales, RF and Power Products 2016 NASA Battery Workshop

Commercial in Confidence

#### COBHAM

Cell balancing electronics is an essential element for the long term, safe, and optimum performance of Lithium-Ion batteries. Lithium-Ion battery is now the most commonly used technology for all space applications that include all earth orbiting satellites, planetary probes and space transportation systems, etc. While Lithium-Ion batteries have many advantages over more traditional technologies, they need to be carefully managed with regards to charge and discharge, as the cells are sensitive to overcharge and over discharge. Further, depending on the length of the mission and number of charge/discharge cycles, cell voltages within a battery can diverge from each other and need to be balanced for the optimum battery performance. Cobham Semiconductor Solutions (formerly Aeroflex) has developed Lithium-Ion Cell Balancing that is suitable for all space missions and avionics applications. These units are complimentary to the Lithium-Ion battery pack and work with batteries from any of the leading manufacturers. Currently Cobham Lithium-Ion battery cell balancing electronic units (BEUs) are flying on many geosynchronous communication satellites and most importantly on a NASA/JPL planetary probe (Juno) that entered the Jupiter orbit on 4 July 2016 following a 5-year journey. All of these units have demonstrated superior in-orbit performance by balancing the cells within a few millivolts of each other. At least 22 additional BEUs are slated to be launched between now and 2018 on numerous communication satellites. This paper briefly summarizes the development history of this product line, highlights the design features, summarizes the on-going ground tests and documents the flight experience including detailed information on Juno BEU flight performance.



- Introduction
- Overview of Lithium-Ion <u>Battery</u> Cell Balancing <u>Electronics</u> <u>Unit</u> (BEU)
- On-orbit Experience and Future Launches
  - Inter-Planetary (Juno)
  - Geosynchronous Earth Orbit (GEO)
- BEU Ground Testing Experience
- Overview of Battery Interface Electronics (BIE)
- Summary

## Cobham at a Glance







- Lithium-Ion batteries have become prominent in space applications because of their superior performance and lower mass and cost benefits
- However, these batteries require electronic cell balancing to reduce the possibility of cell overcharge
- Further, cell balancing is required to achieve the maximum possible mission life for the battery and the corresponding platform





- The Cobham family of Battery Electronics Units (BEUs) was designed, fabricated and tested to meet specifications from Boeing, Lockheed Martin and Northrop Grumman, for use with Lithium-Ion batteries
- Basic approach for BEU was developed by Boeing, and is described in Patent 6,873,134. This patent covers the transformer-coupled DC-AC converters that transfer charge over a bidirectional Share Bus
- Additional Patents issued to Cobham (Aeroflex) during the development are:
  - Battery Balancing Including Resonant Frequency Compensation, US 7,592,775
  - Compensation for Parasitic Resistance in Battery Monitoring, US 7,786,701
- Cobham completed the electrical and mechanical designs of the original BEU plus multiple derivatives. Engineering Models (EM) and Engineering Qualification Models (EQM) were fabricated and tested
- Multiple Flight units have been delivered & launched
- In addition to cell balancing, the BEU provides the following additional functions:
  - Cell voltage monitoring
  - Battery voltage monitoring
  - Telemetry (MIL-STD-1553)
  - Driver circuits to activate external Battery Cell Bypass Switches



- Autonomous operation turn-on & forget!
- Operate continuously during charge, discharge & standby modes
- Balancing current directly proportional to voltage difference between cells
- Balancing / Monitoring accuracy: 5.0mV/10mV BOL 10mV/20.0mV EOL (18 years, GEO)
- Highly efficient resonant Power Converters

- LI-ION BATTERY
- Fault tolerant, for both cell faults and circuit faults
- Negligible degradation due to temperature, life and radiation
- The 24 Cell Unit draws 3W from the battery plus ~9W from the bus

A/D

ASIC

PROCESSOR



#### **Autonomous Balancing**

- No need for cell voltage measurement!
- "Share Bus" uses Transformer Coupled Charge Sharing to distribute charge from high voltage cells to low-voltage cells
- Long Term Stability is not affected by environment (temperature cycles, aging, radiation)

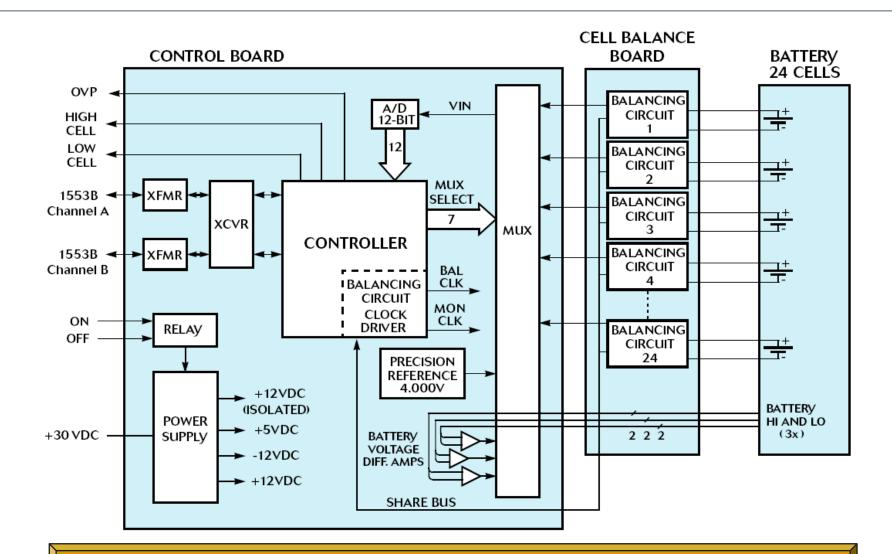
#### Active & Continuous

- High voltage cells help charge low voltage cells
- Highly efficient resonant converters draw 1/8 W per cell from battery
- Ideal for any mission life and orbit
- Continuous Balancing is beneficial to LEO Missions
- Easy to use and to interface with existing systems
- Relatively Stable Thermal Loading
- Turn-on and forget!

Continuous Balancing Independent of State-of-Charge Made Possible by "Share Bus" Technology



#### **BEU Functional Block Diagram**

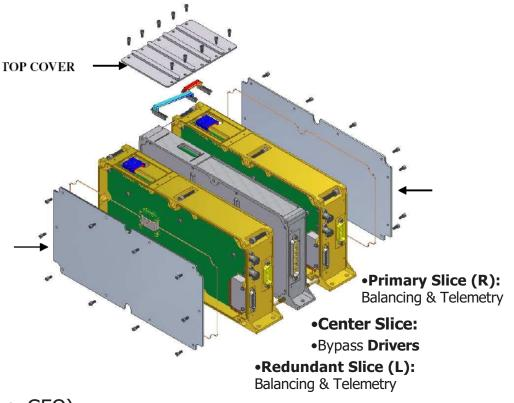


Can accommodate varying number of cells in series



#### **BEU Physical Construction & Environments**

- Temperature Range
  - Operational -24°C to 61°C
  - Qualification -34°C to 71°C
- Pyro-shock
  - 2500G SRS
- Random Vibration
  - Peak Spectrum 28G2/Hz X, 17G2/Hz Y & Z ~50 to 400Hz
- Compliant with MIL-STD-461E
  - CE01, CE02, CS01, CS02, RE02, RS03 (5V/m and 20V/m)
- FMECA
- Reliability (Excludes Bypass Slice)
  - Failure Rate: 186.79 FITS
  - MTBF: 5,353,605 hours
  - Probability of Success: 0.999158, (18 years, GEO)
- More than 100 WCAs performed
  - Power Supply
  - Balancing Circuits
  - 12 Bit A/D Conversion
  - Monitoring Accuracy +/-10mV BOL, (+/-20mV 18 years, GEO)








- Size: 11.5"L x 5.25"W x 5.25"H
- Weight: 8.20 lbs. (3.75 Kg)
- Analyzed, tested and qualified for pyro-shock, vibration and thermal vacuum
- 3 machined housings (slices), fastened with twelve 10-32 bolts
- Nickel-plated aluminum housing, painted black for emissivity
- Includes 2 Balancing Cards, 2 Control Cards, 1 Bypass Device Driver Card
- Fully redundant for balancing / telemetry

#### Control Card



•Balancing Card



•Bypass Device Driver Card





BEU On-Orbit Experience & Ground Test Results





#### Juno Flight Performance

Includes two 8-cell 50 AH Li-Ion Batteries and corresponding Cell Management Electronics (BEUs)

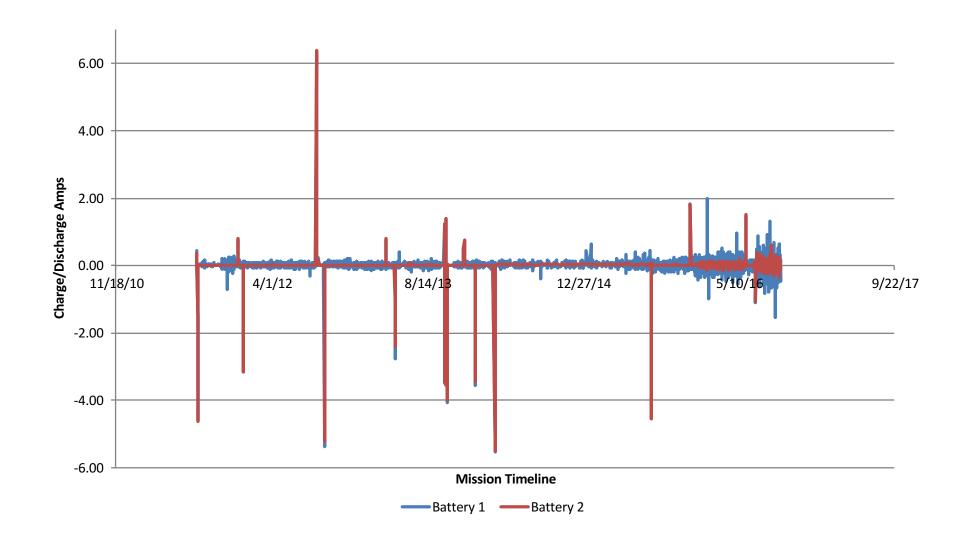


**8 Cell Dual Redundant** 

#### Battery Charge/Discharge Current Profile

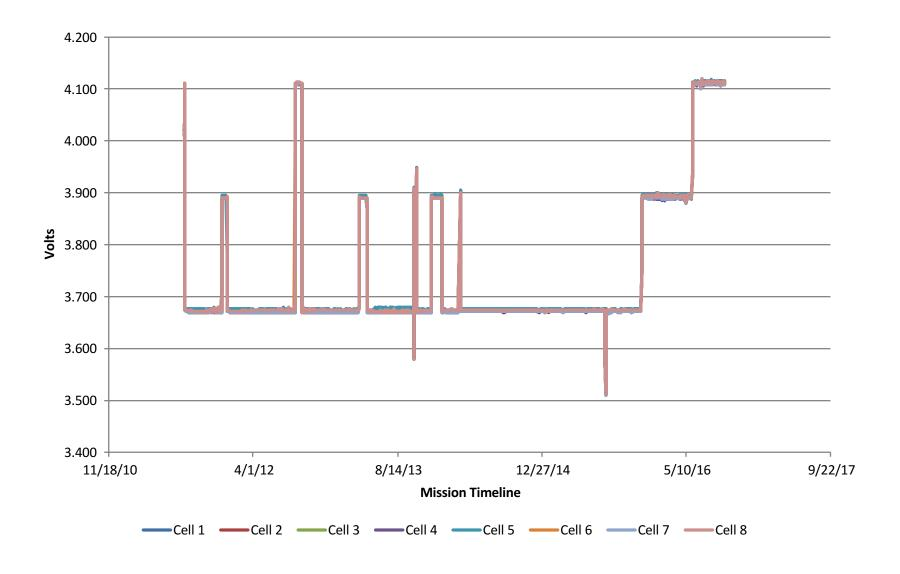


Launch to Post Jupiter Orbit Insertion





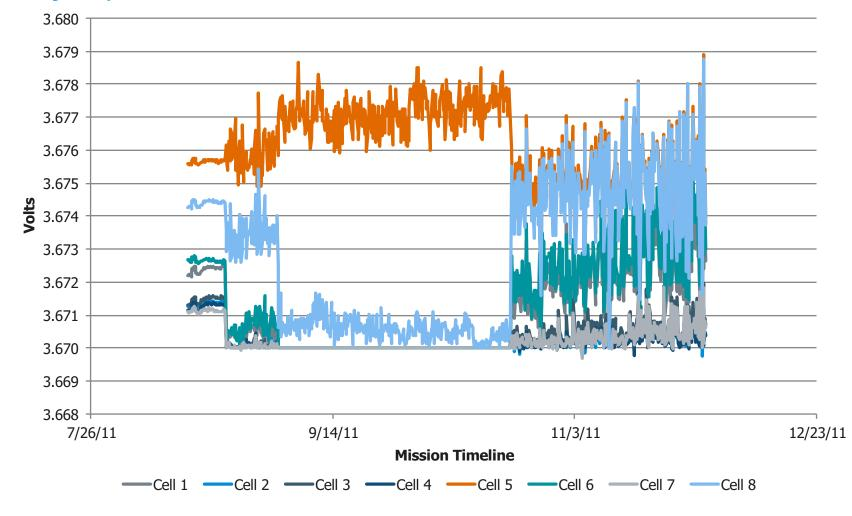
Launch – Post Jupiter Orbit Insertion



#### **Battery 1 Cell Voltage Dispersion**

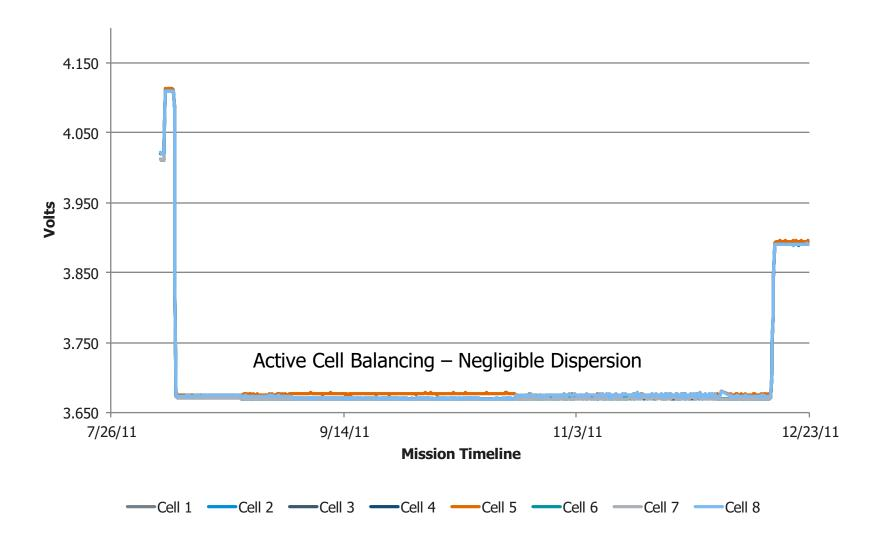


- Balancer performance during no battery activity phases (BOL)
- Majority of cells were balanced within 8mV of each other



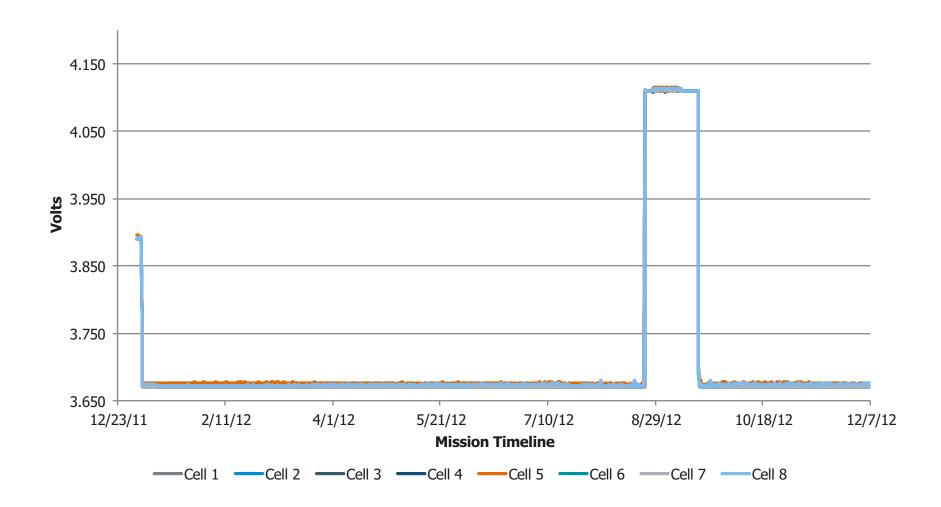


Year 1 – All Cells Balanced to within 5mV



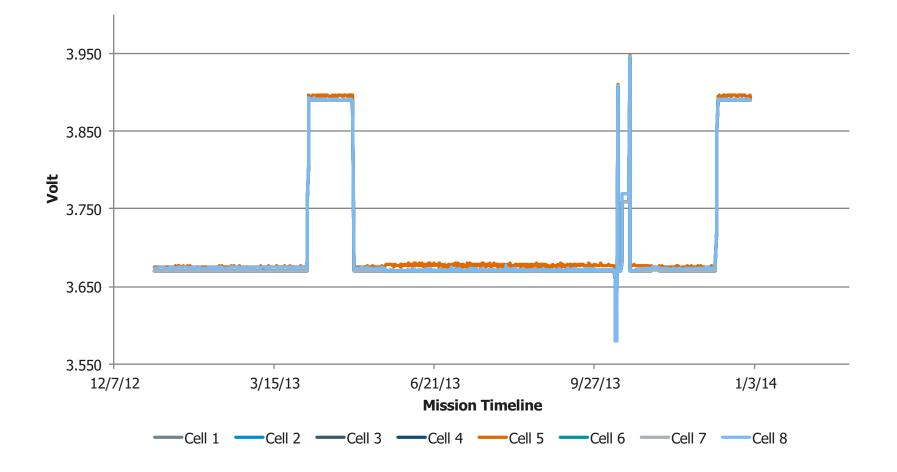


Year 2 - All Cells Remain Balanced to within 5mV



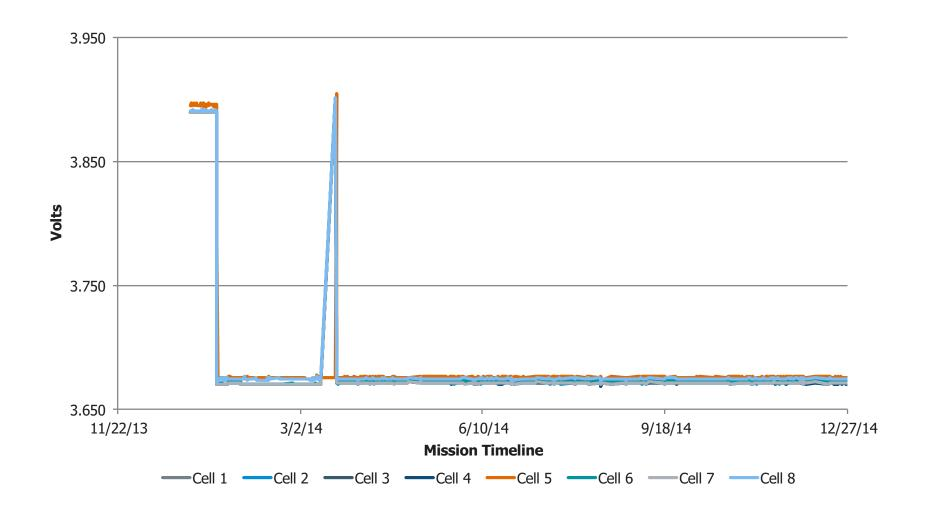


Year 3 - All Cells Remain Balanced to within 5mV EOC/EOD



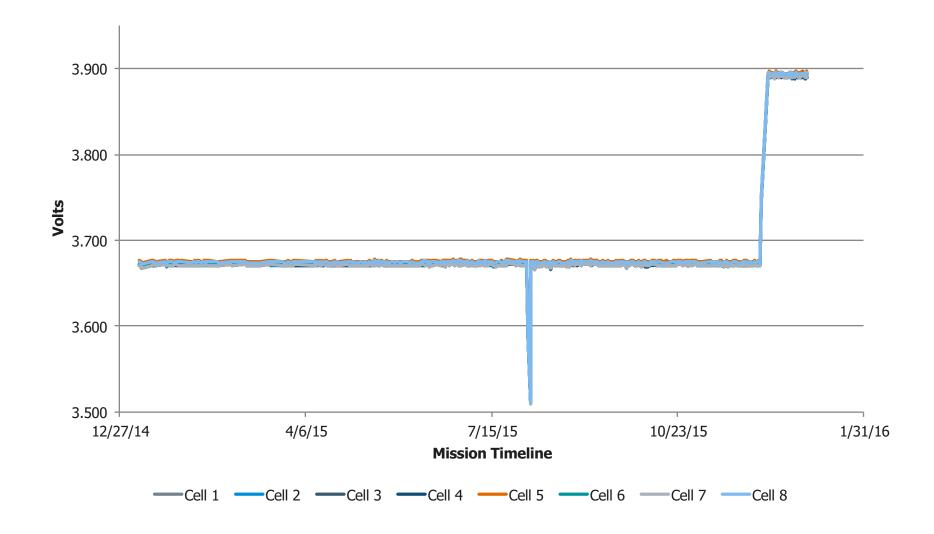


Year 4 - All Cells Remain Balanced to within 5mV



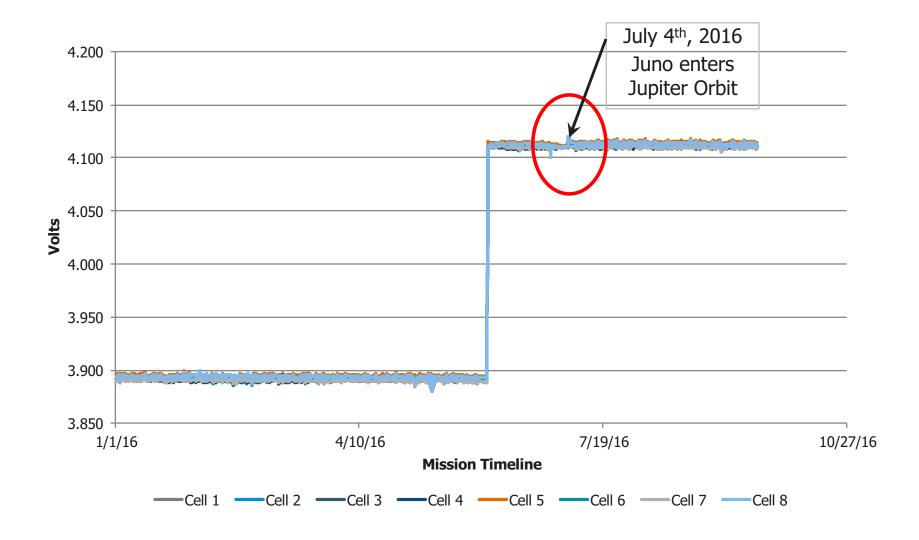


Year 5 - All Cells Remain Balanced to within 5mV



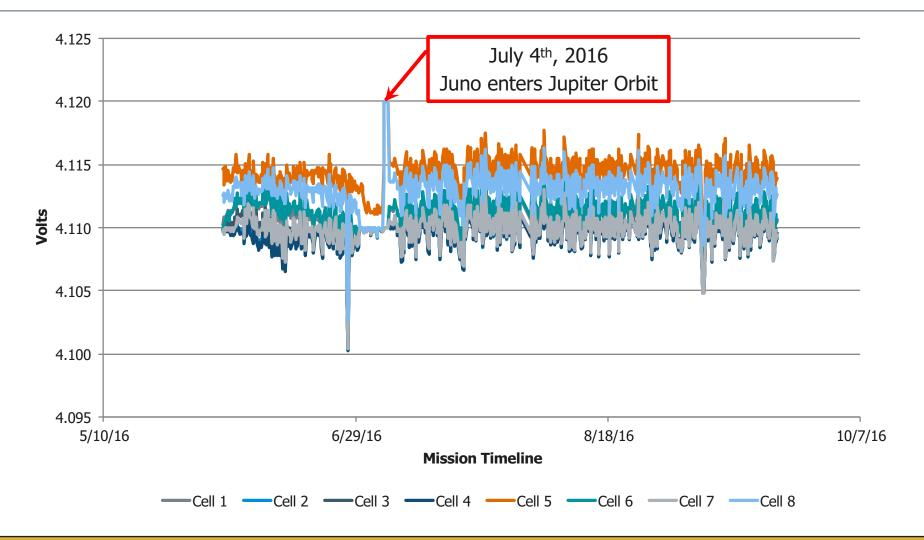


Year 6 - All Cells Remain Balanced to within 5mV





Year 6 – Improved Cell Balancing, Cells Balanced well within 5mV



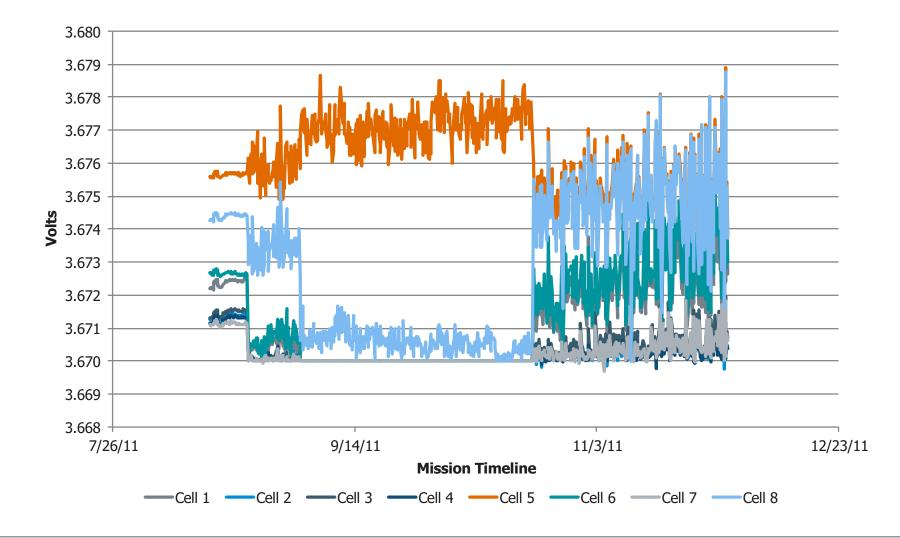
Superior BEU Performance Demonstrated on a Critical Planetary Mission

## Battery 1 Cell Voltage Dispersion



Balancer performance at Beginning of Life

• Majority of cells balanced within 8mV of each other



### **BEU Legacy**



Over 40 units supplied to Boeing

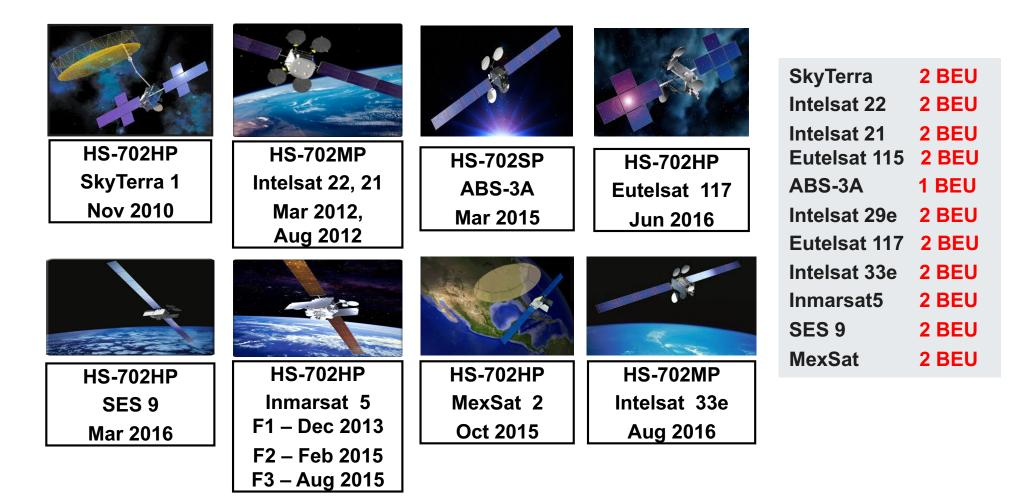
- All Boeing commercial and non-commercial spacecraft with Li-Ion batteries use Cobham BEUs for cell balancing
- 1st set of BEUs launched on a GEO commercial spacecraft in 2010
- BEUs performing as expected



24 Cell Dual Redundant BEU

#### Boeing BEU Launches at a glance





### **BEU Ground Testing & Evaluation**



8 Cell BEU Evaluation Unit



12"L x 9"W x 2.65"H

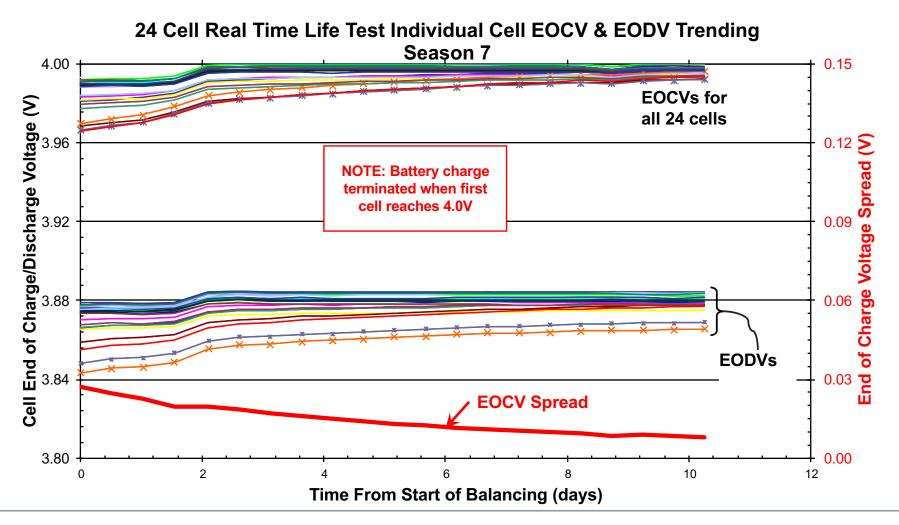
Organization	Test	Test Duration	Status	Remarks
SSL	GEO cycle life	>6 years to date	Completed	Performed as expected
Naval Surface Warfare Center	Comparison of 3 cell balancing designs	Multiple Years	Completed	Superior Performance demonstrated - LEO
Boeing	GEO cycle life	Various	Completed >13 seasons	Performing as expected (dispersion <20mV)
Aerospace Corp	Cycle life	Multiple Years	Delivered	
NASA JPL	Planetary cycle life	Multiple Years	Delivered	
Northrop Grumman	LEO cycle life	910 Cycles	Completed	Performed as expected





#### Season 7

• A Cobham BEU was used on a 24 cell battery in real time life test at SSL. The six year test consistently balanced the cells to within a 4mV.

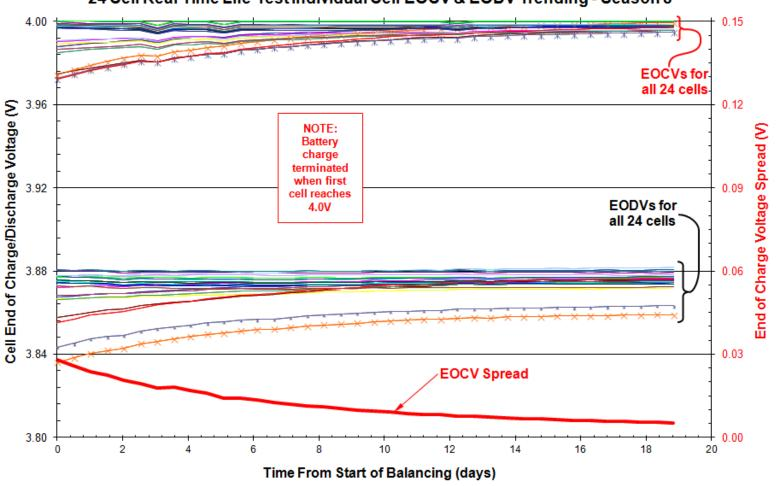






#### Season 8

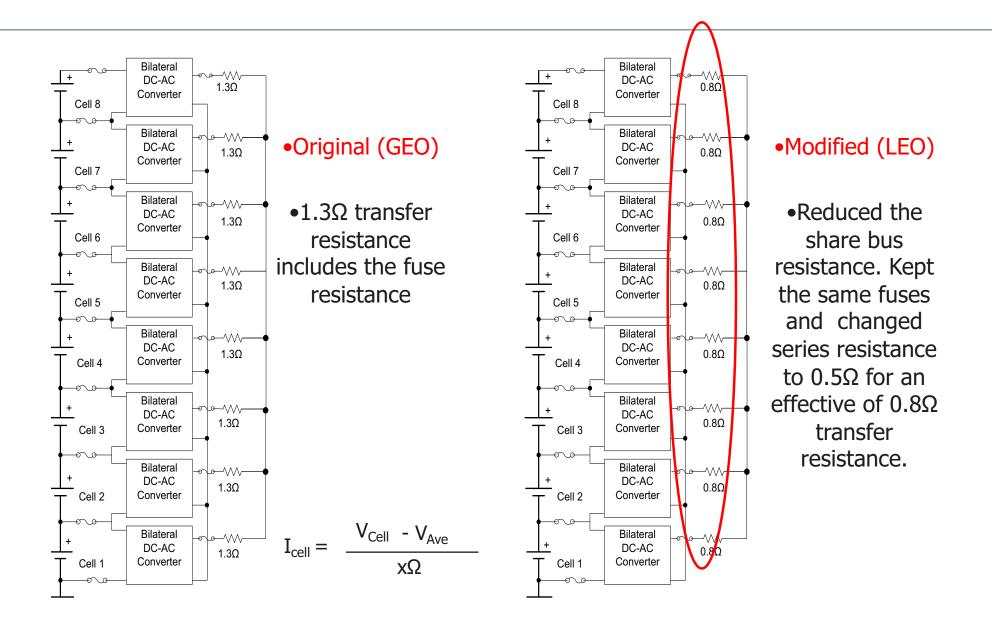
• A Cobham BEU was used on a 24 cell battery in real time life test at SSL. The six year test consistently balanced the cells to within a 4mV.



24 Cell Real Time Life Test Individual Cell EOCV & EODV Trending - Season 8

## Modification of BEU for LEO Lithium-Ion Batteries **COBHAM**

To accelerate balancing on a Government Funded LEO Ground Test





#### For more information, please visit:

http://ams.aeroflex.com/pagesproduct/prods-power-beu.cfm



## Other Lithium-Ion Battery Interface Electronics From Cobham



## **Battery Interface Electronics**

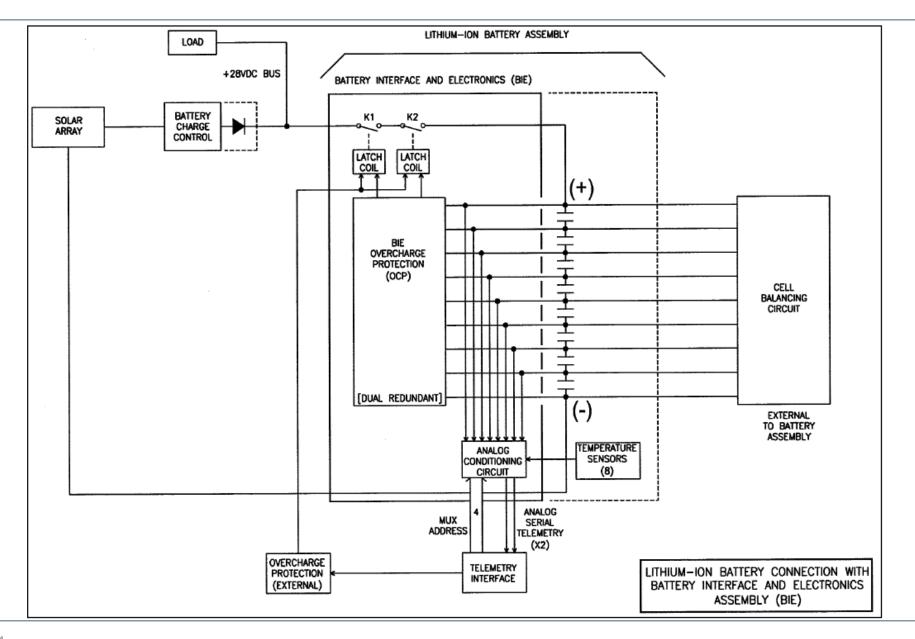


## **Orbifal** Battery Interface Electronics (BIE)



- The Cobham BIE was designed, fabricated and tested to meet specifications provided by Orbital Sciences Corp. for use with Lithium-Ion batteries in the Commercial Orbital Transportation System (COTS) to deliver cargo to the International Space Station at low earth orbit (LEO)
- Cobham has completed the electrical and mechanical design of the BIE.
  Engineering Models (EM), Engineering Qualification Models (EQM) and flight units have been fabricated, tested, qualified and delivered to Orbital
- The BIE includes the following features:
  - Analog telemetry for monitoring of cell voltages, battery voltage and cell temperatures
  - Independent Overvoltage Protection (OVP) / Overcharge Protection(OCP)
  - Battery on/off control through two series 50A contactors
  - Access port for connection to external cell balancing circuit

# BIE Functional Block Diagram & External Interfaces



#### COBHAM

## Battery Interface Electronics (BIE) Application

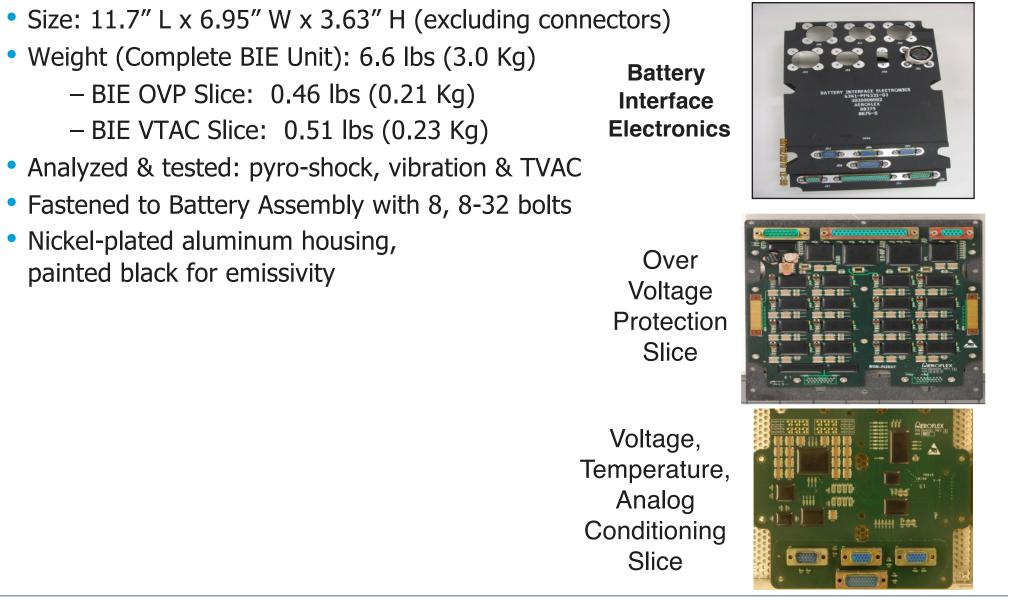
- Provides electrical interface between battery and spacecraft
- Analog Conditioning circuits, provide 0 -5V conditioned telemetry outputs for each cell, for the total battery, and for 8 thermistor temperature sensors
- OVP circuits monitor each cell voltage. If any cell voltage exceeds 4.5 V, isolation relays open, disconnecting battery from charger. Circuit is dual redundant, and no single point failure can cause relays to open inadvertently
- Isolation relays can be controlled from external sources, to provide on/off control of the battery
- A connector port provides access for an external balancing circuit





- Orbital/ATK Cygnus Spacecraft, 28V Bus
- Commercial Orbit Transportation System
- Launched September 2013, Multiple Units







#### 3 Units per Launch – 21 Units Launched to Date

Launch Date	Status		
Sep-13	Demo launch		
Jan-14	First commercial cargo supply		
Jul-14	Second commercial cargo supply		
Oct-14	Failure at launch		
Dec-15	First enhanced Cygnus mission		
Mar-16	Second enhanced Cygnus mission		
Oct-16	Third enhanced Cygnus mission		
Mar-17	Planned		
2017	Multiple Launches Planned		
2017	Multiple Launches Planned		
2018	Multiple Launches Planned		



- The Battery Electronics Unit (BEU) is an elegant, fully autonomous and continuous, Lithium-Ion cell balancing system with very low heat dissipation and current consumption
- Available to serve multiple missions on an immediate basis
- The Battery Interface Electronics (BIE) is a lower cost Lithium-Ion battery management system that facilitates monitoring of cell voltages, temperatures and provides overcharge/overvoltage protection. Suitable for missions where balancing is not used or necessary
- Both products can be tailored to customer needs and can be supplied at slice levels to be housed in other spacecraft avionics enclosures.
- Large number of units delivered and in orbit with flawless performance

Our Space proven Lithium-Ion Cell Balancing and Battery Interface Electronics coupled with your batteries, is the Ultimate Solution! Turn On and Forget!