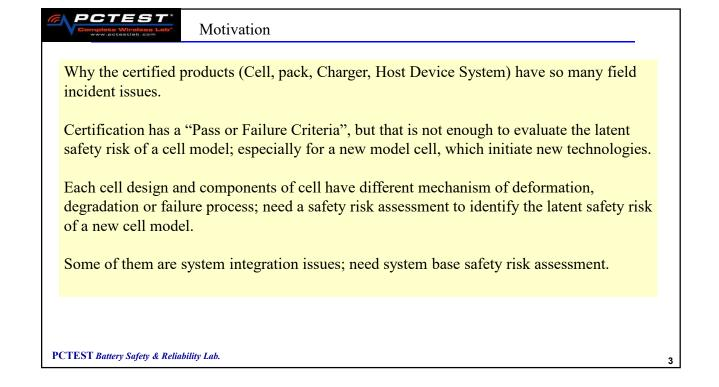
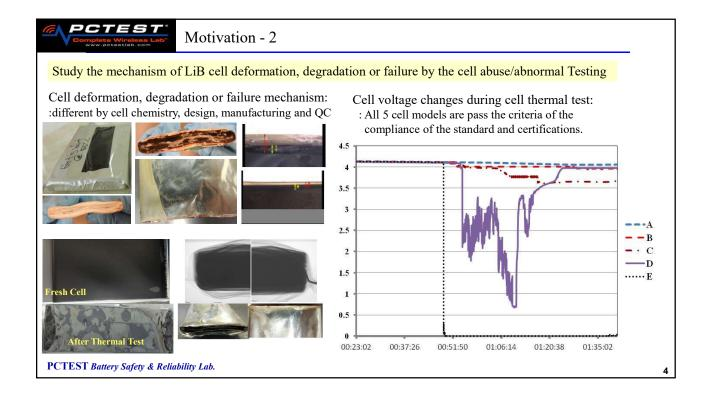
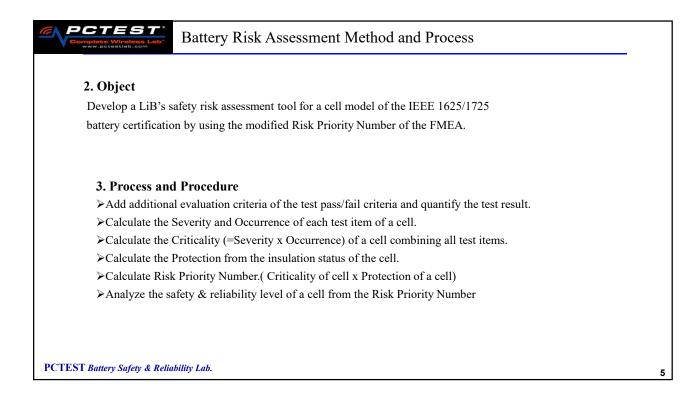
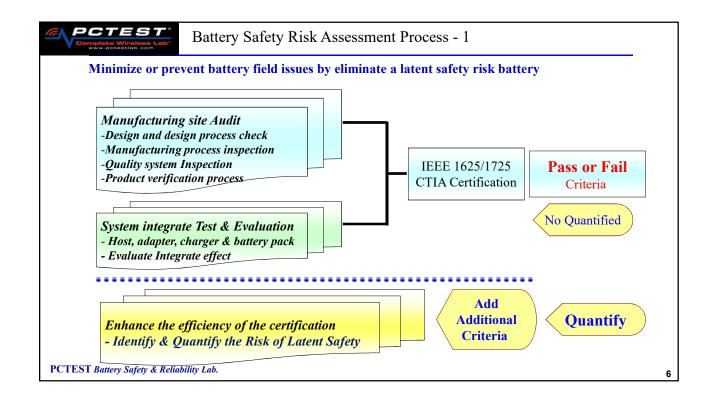


Contents	
1. Motivation and Battery Risk Assessment Method and Process	
2. LiB Safety Risk Assessment with the cells don't have CID in it.	
- Prismatic Cell	
- Pouch Type Cell	
3. LiB Safety Risk Assessment with the cells have CID or Safety Kit in it.	
-Trends of the Cylindrical Cell: 18650 vs 21700	
- Battery Safety Risk Assessment – Group 2	
4. Conclusion and Future plan	
PCTEST Battery Safety & Reliability Lab.	2





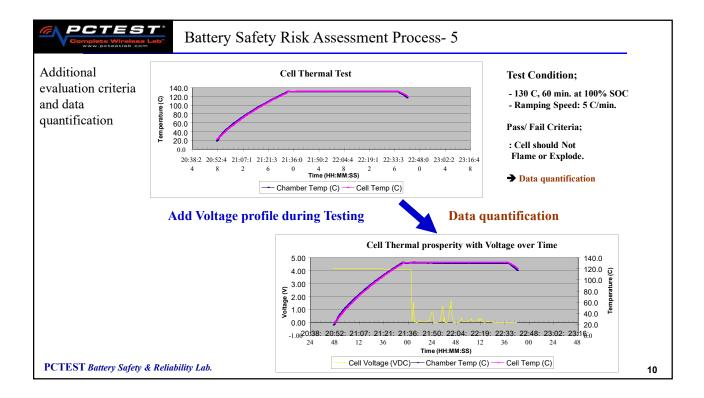


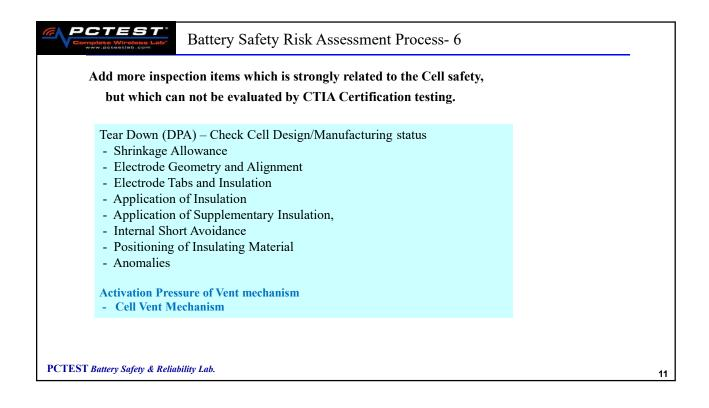


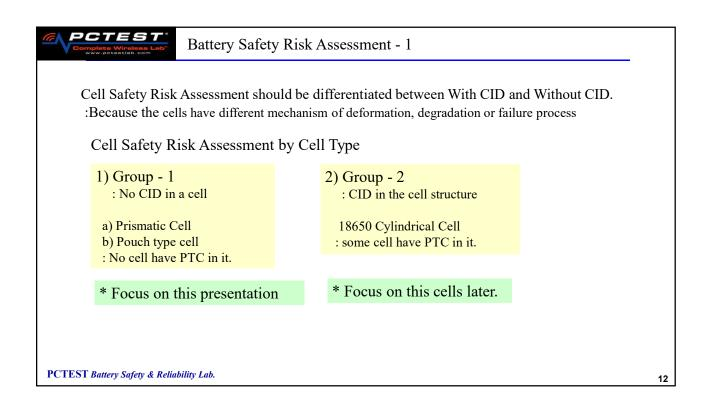
	tion of FMEA	Warran and the		Failure M	ode	Potential and Effects cess FMEA	Careford and			AIAG Fourth E	dition	http://www.aia	Lorg	P.	
					-							Insert FMEA#		T	
		Pro	ocess								Page	1	of 1	1	
tem	Name/number of item	Responsi	bility:	Name	_						Prepared by:	who			
	model years/programs	Key	Date:	07/15/08							FMEA Date:	97/15/08			
fore Team: Process Ste	Team members		-	-	-		-	-	-			Action B	_	_	_
tocess ste					-							Internation of the local distance	-		
Requireme	Potential Failure Mode	Potential Effect(s) of Failure	Severity Class	Potential Cause(s) 7 Mechanism(s) of Failure	Occurrence	Current Process Controls Prevention	Current Process Controls Detection	Detection	P N	Recommende d Action(*)	Responsibility & Target Completion Date	Actions Taken & Completion Date	Severity	Detection	PN
Name, Part Number, or Jass Sunction	Manner in which part could fait cracked, loosened, deformed, leaking, oxidized, etc.	Consequence s on other systems, parts, or people: noice, unstable, inoperative, impaired, etc.		List every potential cause and/or failure mechanism: incorrect material, improper maintenance, fatigue, wear, etc.		List prevention activities to assure process adequacy and prevent or reduce occurrence.	List detection activities to assure process adequacy and prevent or reduce occurrence.			Design actions to reduce severity, occurrence and detection ratings. Severity of 9 or 10 requires special attention.	Name of organization or individual and target completion date	Actions and actual completion date			0
- 4		<u> </u>							0						0
									0						0
		2 2							0		-	1			0


Complete Windless Lab	Battery S	Safety F	Risk Asses	ssment Process- 3
Modified FMEA RPN			Rating	Meaning
(Risk priority number)			1	No known occurrences on similar products or processes
$= (C \times P)$ of the		Oc	2/3	Low (relatively few failures)
quantified test and	ified test and ation result Q P P P P P P P P P P P P P P P P P P	Cur	4/5/6	Moderate (occasional failures)
evaluation result		High (repeated failures)		
From the certification	liti	ce	9/10	Very high (failure is almost inevitable)
From the certification	cal		1	No effect
	ity	Se	2	Very minor (only noticed by discriminating customers)
		Severity	3	Minor (affects very little of the system, noticed by average customer)
		ity	4/5/6	Moderate (most customers are annoyed)
			7/8	High (causes a loss of primary function; customers are dissatisfied)
			9/10	Very high and hazardous (product becomes inoperative; customers angered; the failure may result unsafe operation and possible injury)
			1	Certain - fault will be prevented by Protection
	Pro		2	Almost Certain
	Protection		3	High
	tio		4/5/6	Moderate
	B		7/8	Low
			9/10	No protection affect to the defect mechanism
PCTEST Battery Safety & Reliability	v Lab.	* Protec	tion Ratings ar	e coming from Cell insulation and protection.

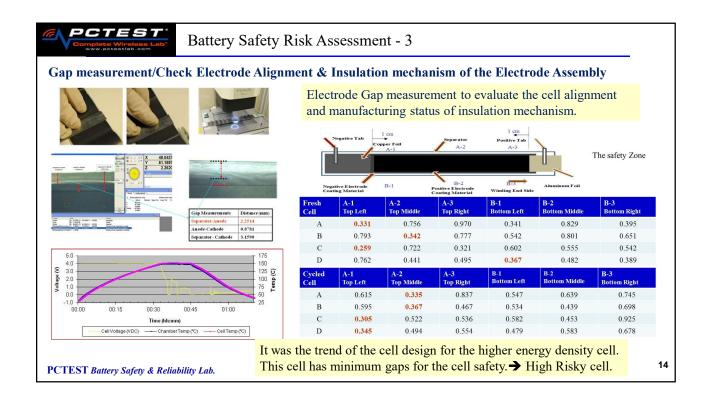
Te	st item Classification	and Quantification	IEEE 1725 Cell Certification					
No.	Test Clause	Test Condition	Criteria and Evaluation					
1	Isolation Properties	30% SOC, 150 °C, 10 min.	-Temperature, Voltage, Level & distribution					
2	Cell Thermal Test	100% SOC, 130 °C colmin riteria						
3	Short-Circuit /Cycled Cell	55 °C 480 1020 m Otherit	Quantify					
4	Destructive Physical Analysis-1	Shrinkage Allowance: Room Temp. /Shrinkage Allowance: High Temp./Electrode Geometry	Latent possibility of inducing cell internal short by gap among Separator, Anode and Cathode. / Data consistency in a sample and among 5 samples					
5	Destructive Physical Analysis-2	Electrode Tabs /ApplicationOf Insulation / SupplicationOf InsulationUthtematrshort Avoidance /Positionurgion Insulating Material	Latent possibility of inducing cell internal short by position & status of insulation mechanism. / Accuracy & uniformity insulation mechanism among 5 samples. Quantify					
6	Cell Vent Mechanism	Vent activation pressure	Position and consistency of Vent mechanism					

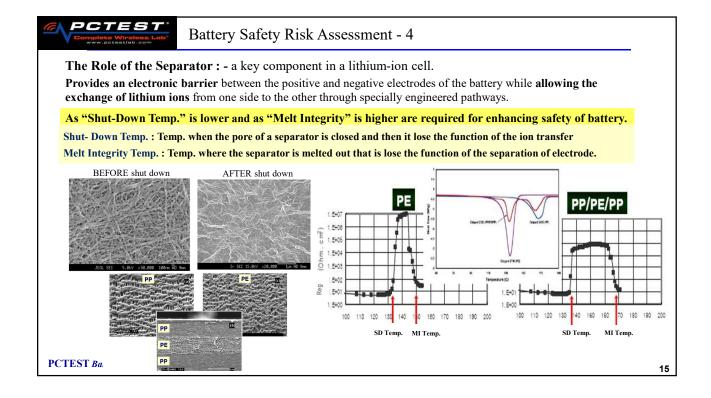


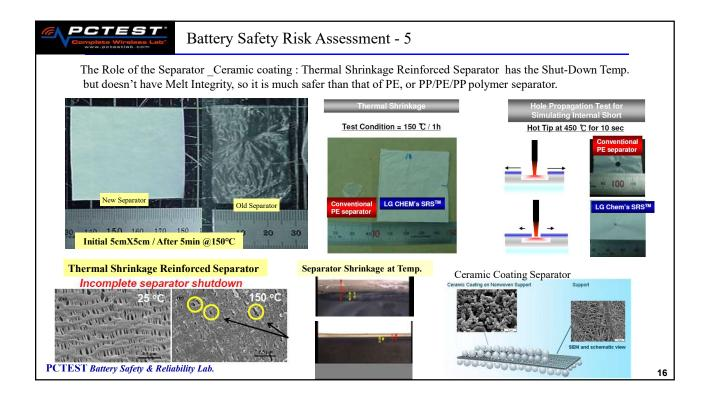


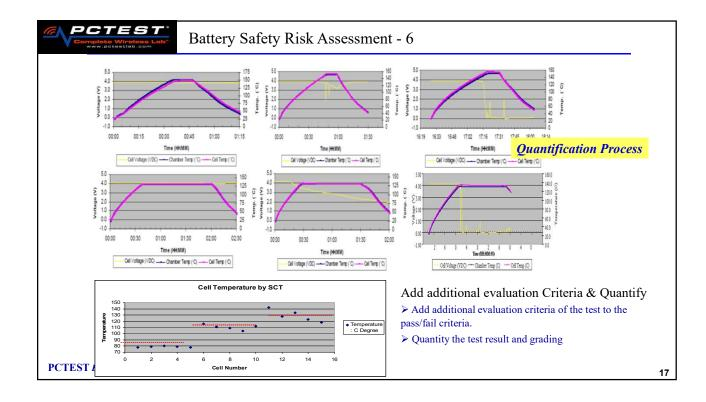







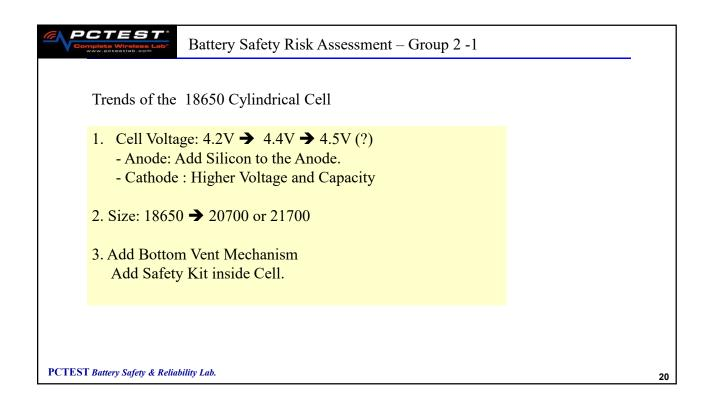


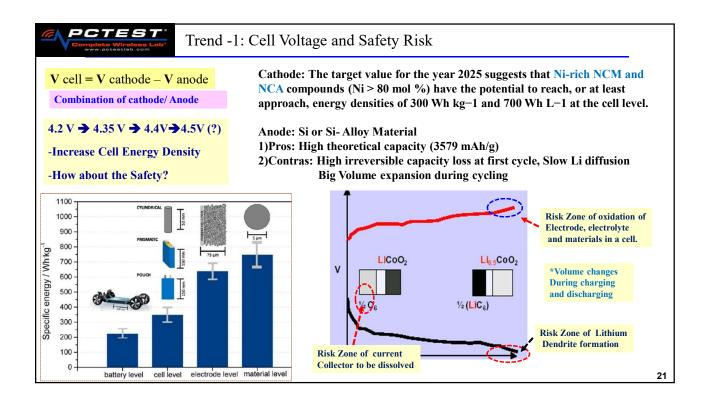


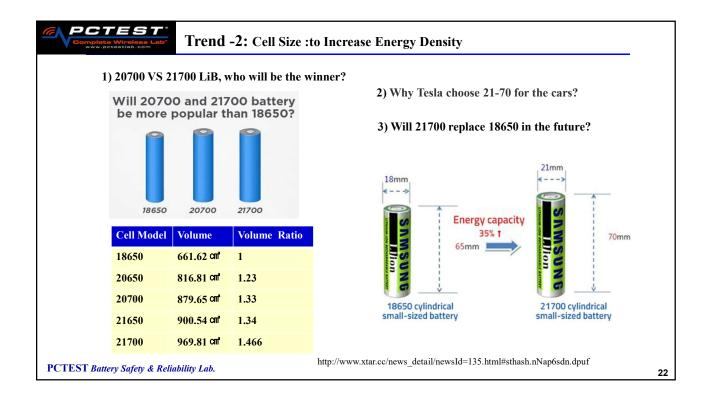



PCTEST	Battery Safe	ty Risk Ass	essment - 7	1			
Www.pctestlab.com	Cell ID.	Criticality (Severity x Occurrence)				Protection	RPN =
		Isolation	Thermal	Short-Circuit	Total	Factor	C* x P*
Result of the	Cell 1	3	1	1	5	2	10
Cell Risk Assessment	Cell 2	5	1	1	7	2	14
	Cell 3	1	1	3	5	1	5
for the Group -1	Cell 4	5	5	5	15	5	75
: Prismatic and	Cell 5	1	1	1	3	2	6
Pouch type cells	Cell 6	5	3	3	11	3	33
	Cell 7	5	3	3	11	5	55
	Cell 8	5	5	1	11	4	44
	Cell 9	3	1	1	5	3	15
	Cell 10	5	1	1	7	2	14
	Cell 11	3	1	1	5	2	10
	Cell 12	3	1	3	7	1	7
	Cell 13	1	1	1	3	1	3
	Cell 14	5	1	1	7	3	21
	Cell 15	1	1	1	3	4	12
	Cell 16	3	1	3	7	3	21
	Cell 17	5	1	1	7	1	7
	Cell 18	5	1	1	7	2	14
	Cell 19	5	1	3	9	3	27
	Cell 20	5	1	3	9	2	18
PCTEST Battery Safety & Reliabil	lity 1 Cell 21	5	1	1	7	1	7

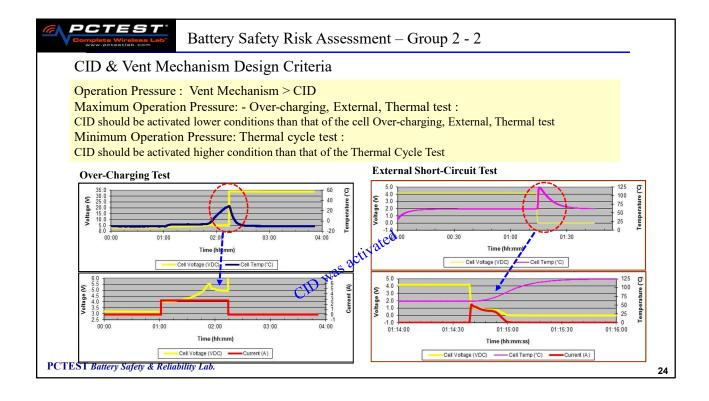


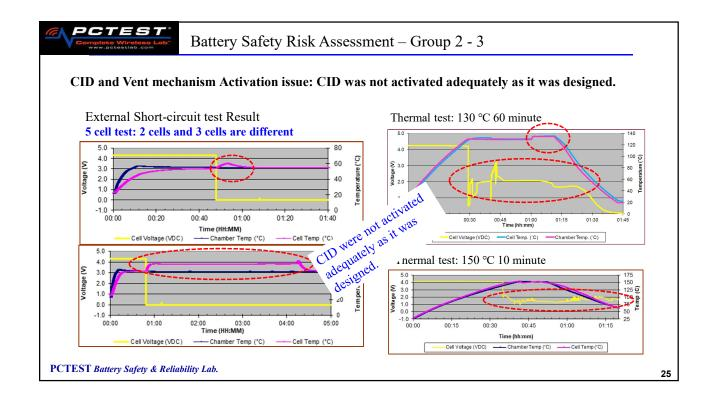


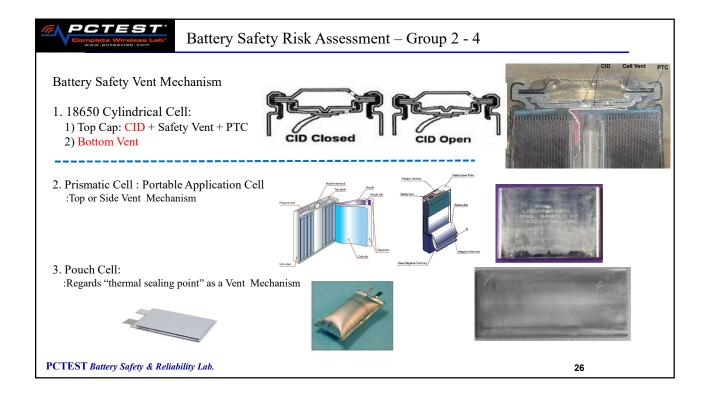


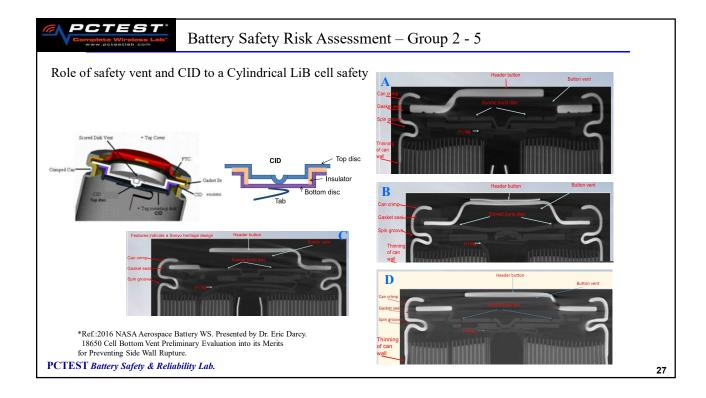


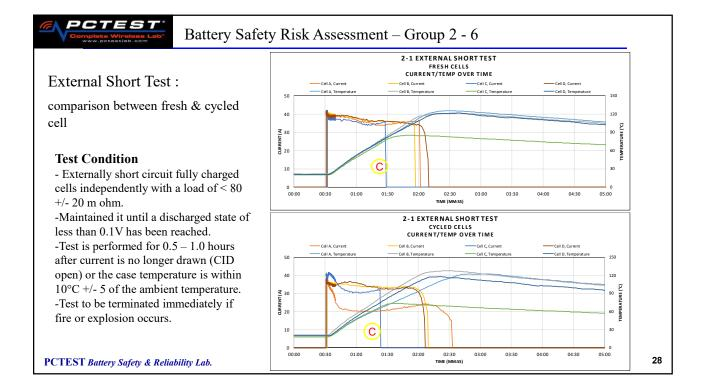


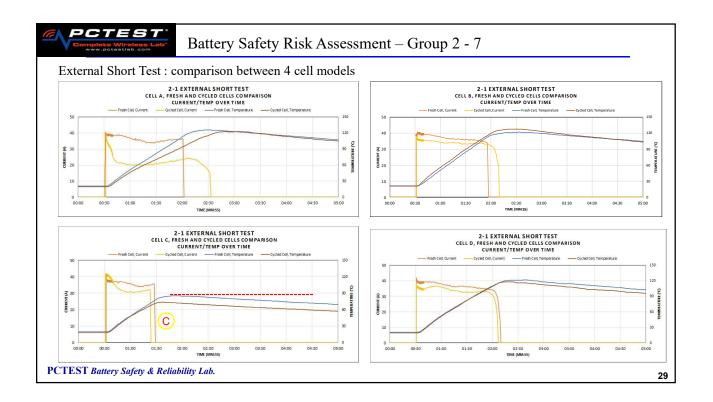


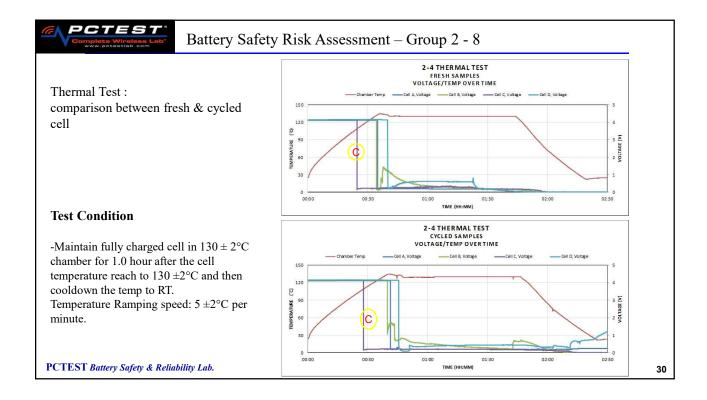


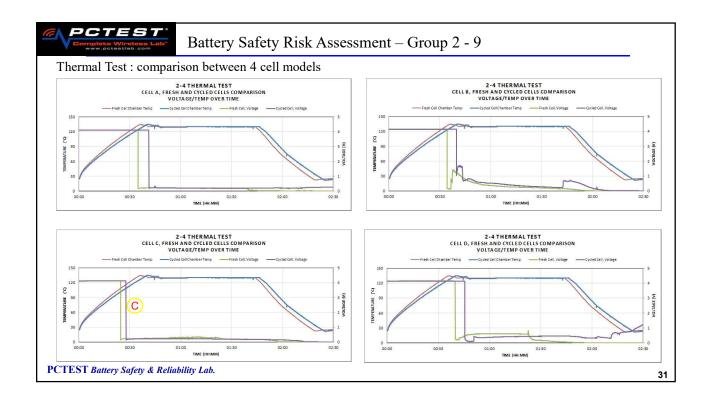


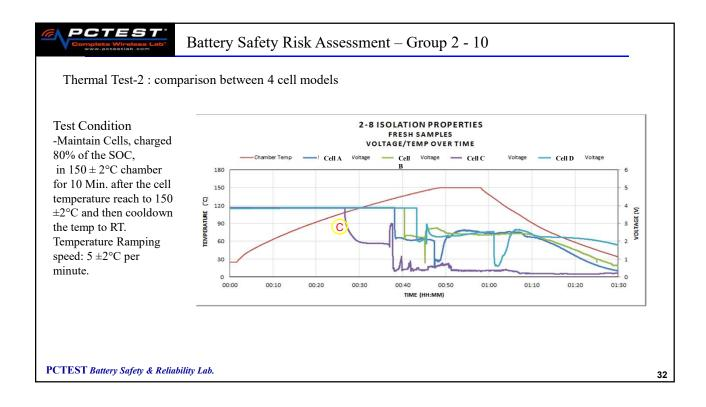


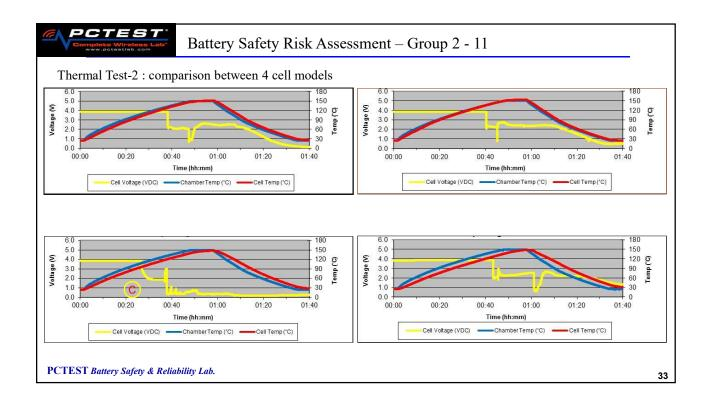












PCTES Complete Wirele www.potestiab.c	Battery Safety Risk Assessment – Group 2 - 11	
Test Resu	lt & Safety Mechanism	
On exter	nal short circuit Test and Thermal Test;	
-	any C cell samples (Fresh & cycled) always activated the safety mechanism in ce compare to the others 3 cell models	
- Comp	any C cell samples shown more consistency between fresh cell and cycled cell.	
-	any C cell has more Accurate Safety mechanism. and Vent Mechanism.	
Ver	ification Test on Progress	
	<ul> <li>Activation of the CID and Vent Mechanism</li> <li>PTC Activation effects.</li> <li>Cell Alignment and Electrode Safety Gap Measurement</li> </ul>	
<b>FEST</b> Battery Safe	y & Reliability Lab.	

