National Aeronautics and Space Administration



Source of integrated PERFORMANCE

FY 2019 Annual Performance Report FY 2020 Annual Performance Plan Update FY 2021 Annual Performance Plan

www.nasa.gov



Letter from the Chief Financial Officer

By now I know you have heard the news and seen the videos. NASA has a new program, Artemis, that will land the next man and the first woman on the Moon by 2024. Together with our commercial partners, we will test new space systems, gain new capabilities, and with what we learn on and around the Moon, we will take the next giant leap—sending astronauts to Mars. NASA is getting back into its main line of business—space exploration. We are going.

You will see this commitment to exploration throughout NASA's *FY 2021 Volume of Integrated Performance*. The performance results for FY 2019, and plans for fiscal years 2020 and 2021, show foundational elements of human and robotic exploration deliberately and thoughtfully woven throughout the Agency's work. You will see it in obvious places, like our milestones for building rockets and spacecraft, and in somewhat less obvious places, like ensuring a skilled and diverse workforce today and in the future. Our activities for FY 2019 and beyond show that we will continue building on our successful history of missions to explore other planets, the Sun, Earth, and deep space. We continue to use the International Space Station as a platform for learning how to live and work in the space environment, and we are building the next generation of exploration-enabling rockets, spacecraft, and systems.

When it comes to technologies like propulsion, energy storage, navigation, and communication, the current state-of-the-art levels will not be enough to allow us to reach our full potential. During FY 2019, NASA continued to mature game-changing technologies vital to space exploration, and we continued to collaborate with entrepreneurs, researchers, and innovators to develop new technologies and capabilities, from space robotics to habitation systems.

NASA has also kept an eye toward its commitment to advance America's leading role in aeronautics. To that end, we continue to make air travel safer and more efficient by improving how airports manage the complex flow of aircraft arrivals and departures. In FY 2019, we looked at ways to incorporate new urban air mobility options—from package-delivery drones to passenger-carrying air taxis—safely into America's airspace. We also began the final build stage for the Low Boom Flight Demonstrator aircraft, the X-59 QueSST, which promises to produce a sonic "thud" instead of a sonic boom, making overland supersonic flight possible.

One thing we are going to need for sure: a continuous stream of young minds, with the training, skills, and passion to make U.S. space exploration a reality. We will need engineers and scientists, statisticians and accountants, human resources and procurement professionals, IT developers, and support specialists. Our needs are and will be great and varied. So NASA is sowing the seeds of interest and nurturing ability that we will need in our future workforce. We are engaging people and igniting interest in our missions through social media, hands-on activities and challenges, citizen science, and in our educational opportunities.

In this report, you will see highlights of what NASA accomplished in FY 2019. You will also see that our performance ratings are not perfect, but if they were, maybe we aren't pushing ourselves hard enough. To take the next giant leap or make the next great discovery, we have to be ambitious and set challenging goals. We continually have to evaluate how we manage our projects, operations, and people. Starting this year, we are stepping up our efforts to assess performance and evaluate our strategies and outcomes. We are increasing our capability and capacity to build and use evidence to better inform future decisions. We are always striving to improve our performance, so we have been pursuing the implementation of corrective actions that will lead to improved program performance and increased transparency for our external stakeholders. This is an important element in our exploration commitment to the Nation—to do our best to make each dollar count, to make the best effort, and to ensure that successes are meaningful.

This revitalized emphasis on Artemis and exploration promises exciting times for NASA and the Nation. We invite you to become a part of it, and I present to you a plan of what we will do and how we will do it. We promise to do it thoughtfully, creatively, inclusively, and transparently. With that, I will begin to make good on those promises through this report, NASA's *FY 2021 Volume of Integrated Performance*.

- A Dettit

Jeff DeWit Chief Financial Officer

Table of Contents

Part 1: Performance Management at NASA
NASA Performance Foundations. 2 Strategic Plan Framework. .3 Performance Management in Action .6 Oversight and Accountability .9 Evidence and Evaluation .11
Strategies for Improvement 13 High Risk Areas Identified by the GAO 13 Management Challenges Identified by the OIG 15
Part 2: Performance Planning and Reporting
Strategic Goal 1: Expand human knowledge through new scientific discoveries 22
Strategic Objective 1.1: Understand the Sun, Earth, solar system, and universe
Strategic Objective 1.2: Understand the responses of physical and biological systems to spaceflight

Above: <u>Commercial Crew Program</u> astronauts Mike Fincke (front), Nicole Mann (left), and Barry "Butch" Wilmore (right) conduct free flyer track and capture simulation training in the Systems Engineering Simulator Alpha Cupola at the Johnson Space Center on February 20, 2019. The simulator allows crews to test the interaction of new vehicle systems with existing vehicle systems (for example, one of the new commercial crew capsules with the International Space Station). Photo credit: NASA/David DeHoyos

Strategic Goal 2: Extend human presence deeper into space and to the Moon for sustainable long-term exploration and utilization
 Strategic Objective 2.1: Lay the foundation for America to maintain a constant human presence in low Earth orbit enabled by a commercial market
Strategic Goal 3: Address national challenges and catalyze economic growth 69
Strategic Objective 3.1: Develop and transfer revolutionary technologies to enable exploration capabilities for NASA and the Nation70
Strategic Objective 3.2: Transform aviation through revolutionary technology research, development, and transfer
Strategic Objective 3.3: Inspire and engage the public in aeronautics, space, and science87
Strategic Goal 4: Optimize capabilities and operations
Strategic Objective 4.1: Engage in partnership strategies

PART 1 Performance Management at NASA

The Sun rises as NASA's crawler-transporter 2, carrying the mobile launcher, arrives at the NASA Kennedy Space Center's Launch Complex 39B on June 28, 2019. The mobile launcher underwent final testing and checkout during the summer in preparation for the launch of Artemis 1. Photo credit: NASA/Ben Smegelsky

NASA Performance Foundations

Vision

To discover and expand knowledge for the benefit of humanity.

Mission

Lead an innovative and sustainable program of exploration with commercial and international partners to enable human expansion across the solar system and bring new knowledge and opportunities back to Earth. Support growth of the Nation's economy in space and aeronautics, increase understanding of the universe and our place in it, work with industry to improve America's aerospace technologies, and advance American leadership.

Above: NASA astronaut Jessica Meir waves at the camera during a spacewalk with fellow NASA astronaut Christina Koch (out of frame) on October 18, 2019. The more-than seven-hour spacewalk, to swap a failed battery charge-discharge unit, was the first all-woman spacewalk. Photo credit: NASA For six decades, NASA has led the peaceful exploration of space, advancing knowledge of Earth, while making discoveries about the furthest reaches of the universe. NASA research has advanced aeronautics, helped develop the commercial space industry, and strengthened the U.S. economy.

NASA's continued success is predicated on a solid foundation of performance. The Agency uses common business and development practices to proactively establish expectations and assess and improve performance on an ongoing basis. These practices are strengthened by the Agency's diversity in technical and operational expertise. NASA uses data and evidence to inform investment decisions at all levels, from day-to-day operations to selecting major missions and establishing the necessary infrastructure to pursue goals that may take a generation, or longer, to realize.

NASA is transparent in these efforts, complying fully with requirements on performance reporting and accountability, in accordance with the <u>Government Performance and Results Act (GPRA)</u>. <u>Modernization Act of 2010</u>. NASA's commitment to performance reaches further than compliance. The Agency has an ingrained culture of self-evaluation and continuous improvement, using findings from these studies and assessments to improve the Agency in the short term, and position NASA for long-term success.

The *NASA 2018 Strategic Plan* outlines NASA's plans for the future, provides a clear and unified direction for all of its activities, and sets

the foundation on which the Agency can build and measure the success of its programs and projects. This direction is captured in NASA's Vision and Mission statements—why NASA exists, what it aspires to achieve, and how it expects to make a difference that benefits all Americans.

The information reported in this document is aligned with the *NASA 2018 Strategic Plan* and the *FY 2021 Budget Estimates*, in accordance with the requirements of the GPRA Modernization Act.

Strategic Plan Framework

The NASA 2018 Strategic Plan created a framework that consists of NASA's priorities, top-level objectives, and strategies for making progress toward these priorities at varying levels throughout the Agency (see the table below). At the top of the framework are strategic goals that describe NASA's Mission. Strategic objectives present the strategies for achieving these goals. Progress towards these strategic objectives is measured through performance goals and annual performance indicators.

Themes and Strategic Goals



Discover

Expand human knowledge through new scientific discoveries.

Explore

Extend human presence deeper into space and to the Moon for sustainable long-term exploration and utilization.

\bigcirc

Develop

Address national challenges and catalyze economic growth.



Enable

Optimize capabilities and operations.

NASA's 2018 Strategic Plan Framework

	Set in the Quadrienniel Strategic Plan Set in the Annual Performance Plan			Performance Plan
Framework Level Name	Strategic Goal	Strategic Objective	Performance Goal ¹	Annual Performance Indicator
Approach	Strategic	Strategic	Outcome-Oriented	Tactical
Description	What NASA wants to achieve to advance its Mission and address national needs and challenges	How NASA will pursue a strategic goal	What NASA will do within a near-term timeframe to achieve a strategic objective	What incremental step must be completed or how performance is shown to achieve a near- term outcome
Length	Timeless	10 or more years	2 to 5 years	1 year
Review Cycle	Reviewed; not rated	Annual	3rd and 4th quarters	3rd and 4th quarters
	Sets strate	gic direction	Informs deci	sion-making

¹ Performance goals include agency priority goals that reflect NASA's top near-term performance improvement priorities and cross-agency priority goals addressing Government-wide performance management. Progress toward achieving agency priority goals and cross-agency priority goals is reviewed quarterly and reported to stakeholders through Performance.gov.

Annual Performance Plan

The Annual Performance Plan consists of performance goals and measurable targets that align to NASA's budget and communicate desired outcomes. The plan is released to the public concurrently with the full budget request document. <u>Part 2</u> of this Volume of Integrated Performance includes the FY 2021 Annual Performance Plan.

Annual Performance Plan Update

In addition to performance planning for the budget year, NASA also reevaluates and updates the performance goals and targets released the previous year. The Annual Performance Plan Update ensures that the plan still accurately reflects the budget, priorities, and programmatic plans. This is an opportunity for NASA to revise performance measure descriptions, add new measures, or delete unneeded measures due to strategic, budgetary, or programmatic changes that have occurred since the plan was originally submitted the year before.

NASA revised the reporting structure for performance goals starting with the FY 2020 Annual Performance Plan. Previously, NASA reported performance goals and the annual performance indicators as separate measured units. The new reporting structure incorporates the annual performance indicator into the performance goal. Each multiyear performance goal will have a measurement statement and annual targets. This change

Cross-Agency Priority Goals

The President's Management Agenda, released on March 20, 2018, set a plan for modernizing and reforming the Federal Government. It consists of 14 cross-agency performance goals centered around three key areas for improvement: modern information technology; data, accountability, and transparency; and the workforce for the 21st century. Cross-agency priority goals drive cross-government collaboration to implement the President's Management Agenda and address these three key areas.

Per the GPRA Modernization Act requirement to address cross-agency priority goals in the Agency Strategic Plan, Annual Performance Plan, and Annual Performance Report, please refer to <u>Performance.gov</u> for NASA's contributions to those goals and progress, where applicable. NASA currently contributes to all 14 cross-agency performance goals, save for the Modernize Infrastructure Permitting effort.

to the reporting increases data transparency and clarity of the outcomes the Agency is planning to achieve. NASA has updated all of the performance goals for FY 2020 to reflect this new reporting structure; these are in <u>Part 2</u>.



NASA Administrator Jim Bridenstine talks via satellite with Andrea Mosie, Apollo sample laboratory manager (on screen, left), and NASA astronaut Stan Love (on screen right) from NASA's Johnson Space Center during an event held at NASA Headquarters on November 29, 2018, to announce that nine U.S. companies were eligible to bid on NASA delivery services to the lunar surface through Commercial Lunar Payload Services (CLPS) contracts. Through CLPS contracts, companies will be able to deliver science and technology payloads for NASA, including payload integration and operations, launching from Earth, and landing on the surface of the Moon. NASA expects to be one of many customers that will use these commercial landing services. Photo Credit: NASA/Bill Ingalls

Agency Priority Goals

Agency priority goals are comprised of a subset of performance goals, selected by NASA leadership, that highlight the high priority activities the Agency will focus on within a two-year timeframe. Below is a performance summary for NASA's five FY 2018–2019 agency priority goals. The ratings provided are final for the FY 2018–2019 reporting cycle. NASA has identified four new agency priority goals for the FY 2020–2021 reporting cycle. Detailed information for the FY 2018–2019 and FY 2020–2021 agency priority goals is provided in Part 2.

FY 2018-2019	Agency	Priority	Goals
--------------	--------	----------	-------

	Agency Priority Goals and Statements	Responsible Program	Final Rating
L	1.1.5: Launch the James Webb Space Telescope. Revolutionize humankind's understanding of the Cosmos and hu- manity's place in it. The James Webb Space Telescope (Webb) will study every phase in the history of our universe, ranging from the first luminous glows after the Big Bang, to the formation of other stellar systems capable of supporting life on planets like Earth, to the evolution of our own solar system. By September 30, 2019, NASA will initiate on-orbit commissioning of Webb after	James Webb Space Telescope Program, Science Mission Directorate (SMD)	Red Not achieved. Launch date rescheduled to 2021. Replanned FY 2019 milestones achieved.
Discover	 launch. 1.1.15: Deliver the Mars 2020 instrument payload for spacecraft integration. Explore a habitable environment, search for potential biosignatures of past life, collect and document a cache of scientifically compelling samples for eventual return to Earth, and contribute to future human exploration of Mars. By August 5, 2020, NASA will launch the Mars 2020 rover. To enable this launch date, NASA will deliver the instrument payload for spacecraft integration by September 30, 2019. 	Mars Exploration Program, SMD	Green Achieved. Instrument payload delivered in July 2019.
Explore	 2.2.1: Achieve critical milestones in development of new systems for the human exploration of deep space. By September 30, 2019, NASA will conduct the Ascent Abort-2 test of the Orion Launch Abort System, perform the green run hot-fire test of the Space Launch System's Core Stage at the Stennis Space Center, and roll the Mobile Launcher to the Vehicle Assembly Building to support the start of Exploration Mission-1 stacking operations. 	Exploration Systems Development, Human Exploration and Operations Mission Directorate (HEOMD)	Red Not achieved. Ascent Abort-2 test and Mobile Launcher roll out completed. Green run hot-fire test delayed.
	2.2.3: Use the International Space Station (ISS) as a testbed to demonstrate the critical systems necessary for long-duration missions. Between October 1, 2017, and September 30, 2019, NASA will initiate at least eight in-space demonstrations of technology critical to enable human exploration in deep space.	International Space Station Program, HEOMD	Green Achieved. NASA initiated 8 in-space demonstrations.
Enable	 4.2.2: Facilitate the development of and certify U.S. industry-based crew transportation systems while maintaining competition. By September 30, 2019, the Commercial Crew Program, along with its industry partners, will complete at least one Certification Review, following un-crewed and crewed test flights to the ISS. 	Commercial Crew Program, HEOMD	Red Not achieved. Neither partner com- pleted a crewed test flight to ISS.

	Agency Priority Goals and Statements	Responsible Program
Discover	1.1.11: Conduct on-orbit commissioning of the James Webb Space Telescope after launch. Revolutionize humankind's understanding of the cosmos and humanity's place in it. The James Webb Space Telescope will study every phase in the history of our universe, ranging from the first luminous glows after the Big Bang, to the forma- tion of other stellar systems capable of supporting life on planets like Earth, to the evolution of our own solar system. By September 30, 2021, NASA will launch the James Webb Space Telescope, complete on-orbit checkout, and initiate observatory commissioning.	James Webb Space Telescope Program, Science Mission Directorate (SMD)
	2.1.2: Enable a robust commercial low Earth orbit economy in which transportation, habi- tation, and on-orbit services are available for purchase by NASA and other customers. Enable a robust commercial low Earth orbit economy in which transportation, habita- tion, and on-orbit services are available for purchase by NASA and other customers. By September 30, 2021, NASA will support the development of commercial services, including through releasing new business opportunities, supporting demonstration flights, beginning certification activities, and demonstrating commercial capabilities.	Commercial Spaceflight Development and International Space Station, Human Exploration and Operations Mission Directorate (HEOMD)
Explore	 2.2.1: Advance America's goal to land the first woman and the next man on the Moon by 2024 by demonstrating the necessary capabilities that advance lunar exploration. Advance America's goal to land the first woman and the next man on the Moon by 2024 and pursue a sustainable program of exploration by demonstrating capabilities that advance lunar exploration. By September 30, 2021, NASA will launch Artemis I and make significant progress for Artemis II, and have multiple companies under contract to develop systems to land humans on the Moon. 	Exploration Systems Development and Advanced Exploration Systems, HEOMD
	2.2.2: Commence lunar surface science investigations, technology, and exploration demonstrations to enable a sustainable lunar surface exploration strategy. Commence lunar surface science investigations, technology, and exploration demonstrations to enable a sustainable lunar surface exploration strategy. By September 30, 2021, deliver NASA science and technology payloads to the awarded Commercial Lunar Payload Services (CLPS) provider(s) for delivery to the surface of the Moon.	Space Technology Mission Directorate (STMD), SMD, HEOMD

FY 2020-2021 Agency Priority Goals

More information on NASA's agency priority goals is available at Performance.gov.

Performance Management in Action

NASA is committed to remaining a good steward of the taxpayer's numerous investments entrusted to its care. This includes maintaining a culture of data-driven performance management that continually improves its performance management systems, increasing accountability, transparency, and oversight. This approach leads to more consistent performance reporting across NASA's missions, and ensures the optimal use of Agency resources.

NASA plans and evaluates its performance in a continuous cycle, spanning fiscal years, in con-

junction with the annual planning, programming, budgeting, and execution process used to ensure that resource alignment supports mission and operational needs. This ongoing feedback loop ensures that plans reflect performance expectations, and, in return, those performance results inform decisions on planning.

Annual Strategic Reviews

The annual Strategic Review process encompasses a comprehensive analysis of each of NASA's strategic objectives. Agency leaders assess progress on executing the strategies and goals stated in the NASA 2018 Strategic Plan. The assessment considers different indicators the Agency tracks for each strategic objective, as well as challenges, risks, external factors, and other events that may have affected the outcomes. The review also looks at what current or future evaluations or evidence-building activities are needed to make better assessments of the Agency's progress.

Based on this self-assessment, NASA determines that each strategic objective demonstrates noteworthy progress, satisfactory performance, or is a focus area for improvement. NASA's Chief Operating Officer reviews the summary of the self-assessments and the crosscutting assessment, then decides on final ratings for the strategic objectives and next steps for the Agency. NASA uses Strategic Review inputs, findings, and results throughout the Agency's budget process and as an input to the annual performance planning process. A summary of progress and assessment results for each strategic objective is included in <u>Part 2</u>.

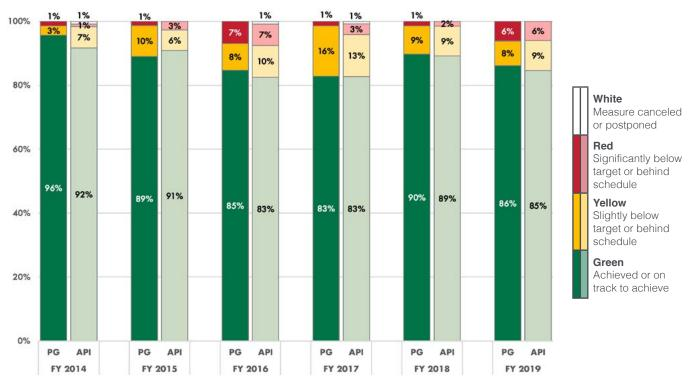
Annual Performance Assessments

During the third and fourth quarters of each fiscal year, program officials assess progress towards

achieving the performance goals listed in the Annual Performance Plan. They determine whether targets or milestones were met as anticipated, assign the appropriate color rating, and provide an explanation to support the rating. NASA's Chief Operating Officer and the Performance Improvement Officer review the performance assessment results and provide feedback, determine final ratings when needed, and recommend course corrections.

NASA publishes a summary of preliminary fiscal year performance ratings in the annual Agency Financial Report in accordance with <u>Circular</u>. <u>A-136</u> guidance, released every November, using available fourth quarter data. NASA publishes the final fiscal year performance ratings in the Annual Performance Report, which becomes part of the Volume of Integrated Performance.

Below are the performance goal and annual performance indicator ratings for FY 2014 through FY 2019. Part 2 presents the individual FY 2019 ratings, organized by NASA's 13 strategic objectives and with supporting performance explanations.



Summary of Performance Results for Performance Goals (PGs) and Annual Performance Indicators (APIs), FY 2014-2019

FY 2021 Budget Request

The 13 strategic objectives are mapped to NASA's FY 2021 President's Budget Request. The table below provides the FY 2021 budget request for each strategic objective. Detailed budget tables, provided in Part 2, include the FY 2019 actual, FY 2020 enacted, and outyear budget numbers through FY 2025. The budget numbers for FY 2019 and FY 2020 represent actual budget authority and the budget numbers for FY 2021 through FY 2025 are based on the requested budget. The funding lines combine multiple programs and projects that support the strategic objective. The budget numbers are rounded and will not add up to NASA's total budget request. Funds for the Office of Inspector General are not included in any strategic objective funding line.

FY 2021	Budget Request	by Strategic	Objective (\$M)
---------	----------------	--------------	-----------------

Strategic Objective	Requested
1.1	\$6,306.5
1.2	\$350.9
2.1	\$1,139.7
2.1	\$8,761.7
3.1	\$1,578.3
3.2	\$819.0
3.3	\$197.3
4.1	\$121.0
4.2	\$2,696.7
4.3	\$184.0
4.4	\$176.1
4.5	\$549.5
4.6	\$2,321.1

Enterprise Risk Management

The enterprise risk management² process provides insights on how to effectively prioritize and manage risks to mission delivery while also providing an enterprise-wide, strategically aligned portfolio view of organizational risks, challenges, and opportunities. NASA's governing councils serve as the Agency's risk management platform and the Chief Operating Officer serves as the senior official accountable for risk management. While NASA cannot mitigate all risks related to achieving its strategic goals and objectives, the Agency is using these risk-management strategies to identify, measure, and assess challenges related to mission delivery to the greatest extent possible. Enterprise risk management is integrated with the Strategic Review process to provide an analysis of the risks and opportunities NASA faces in achieving its strategic objectives.

Using Evidence for Decision-Making

NASA uses evidence to inform investment decisions at all levels, from day-to-day operations to selecting major missions and establishing the necessary infrastructure to pursue goals that may take a generation, or longer, to realize. This evidence takes several forms. Evaluations, conducted by internal, external, and independent parties, help inform research strategies and priorities. In assessing outcomes, these independent experts help NASA to determine if the Agency has accomplished what it set out to do.

The Foundations for Evidence-Based Policymaking Act of 2018 (Evidence Act) formalized requirements for agencies to utilize evidence, evaluation, and data as a planning tool for policy and decision making. As part of the phase I roll out of the Evidence Act, conducted during FY 2019, NASA named an Evaluation Officer, Chief Statistical Official, and Chief Data Officer and has since established a working group to support the requirements and implementation plans for the Evidence Act.

Program and Project Management for Executive Agencies

The Program Management Improvement Accountability Act of 2016 (PMIAA) formalized requirements to strengthen program and project management within Federal agencies. As a research and development agency, NASA uses the core concept of cost, schedule, and program and project management to assess performance during the development phase. NASA established a Program Management Improvement Officer and a permanent program management working group to address PMIAA requirements and develop implementation plans. NASA is currently carrying

² NASA implements enterprise risk management in accordance with the updates to the Office of Management and Budget's Circular A-123, released in Memoranda M-16-17 and M-18-16, and Circular A-11, Part 6.



More than a million gallons of water per minute pours onto the Pad B flame deflector at Launch Complex 39 during a test conducted of the sound suppression system on September 13, 2019. The water flow test was a milestone for the mobile launcher, which will be used for the launch of the Space Launch System (SLS) for the Artemis 1 mission. As the engines on SLS ramp up to full power, the hot exhaust creates pressure waves that could send potentially damaging vibrations through the mobile launcher or the rocket. The cascade of water act as a dampener, reducing the pressure wave. Photo credit: NASA/Kim Shiflett

out a five-year PMIAA strategic implementation plan, that includes performing periodic portfolio assessments to examine and determine focused improvements to the Agency's program management practices, guidance, and trainings that strive to improve performance overall.

Oversight and Accountability

In setting goals and establishing plans to achieve mission success, NASA leaders rely on information from multiple sources. Rigorous independent assessments, both internal and external to the Agency, are an essential tool in ensuring the integrity of data necessary to make well-informed investment decisions. Independent verification and validation in planning and executing work provides greater confidence in performance during development and execution, and improves expected outcomes. In many cases, these assessments include a routine measure of progress against a predetermined set of indicators or other targets that effectively establish an "early warning system" so that deviations can be more quickly and easily addressed.

Governance Councils

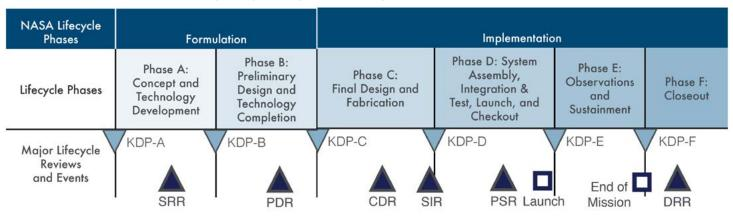
NASA has four Agency-level councils that establish strategic direction and provide oversight of Agency activities. The Executive Council focuses on major Agency-wide decisions by providing strategic guidance and top-level planning. The Mission Support Council is a functional council focused on mission-enabling decisions, threshold operational decisions, internal controls, and liability. The Program Management Council is an integral part of NASA's program and mission decisions, ensuring programs and projects maintain acceptable performance as they progress through the phases of their life cycle. The Acquisition Strategy Council supports obtaining, or advancing the development of, the systems, research, services, construction, and supplies to fulfill the Agency's mission. The Senior Management Council, a fifth council comprised of NASA senior leaders, provides advice and counsel to the Executive Council on Agency issues and input on the formulation of Agency strategy.

Technical Authorities

The technical authority process is part of NASA's system of checks among key organizations to ensure that decisions have the benefit of different points of view and are not made in isolation. Selected senior officials, called technical authorities, have direct lines of reporting to the Administrator, ensuring work on critical performance areas adheres to Agency policy and performance standards. NASA's technical authorities are responsible for safety and mission assurance, engineering, and health and medical issues. Approval from NASA's technical authorities is required at each phase of major mission development or project implementation.

Baseline Performance Reviews

The Chief Operating Officer conducts a monthly internal assessment and reporting forum where NASA's leadership tracks and assesses performance of the Agency's work against established plans. The baseline performance review is a bottom-up review of how well the Agency has performed against its strategic goals and other performance metrics, such as cost and schedule estimates, contract commitments, and technical objectives. Periodically, each mission directorate



NASA Flight Project Lifecycle Phases, Key Decision Points, and Milestones³

Key Decision Point (KDP) is an event where NASA determines whether a project is ready to move to the next phase of its life cycle and establishes content, cost, and schedule commitments for that phase

System Requirements Review (SRR) evaluates whether the functional and performance re- quirements for the system meet the needs of the project and represent achiev- able capabilities		Review (CDR)	System Integration Review (SIR) eval- uates whether the project is ready for integration and testing, and can be completed with available resources	Pre-Ship Review (PSR) ensures the completeness of any item of hard- ware or software before it is released to another facility for integration with a larger system or	Disposal Readiness Review (DRR) eval- uates the readiness of the project and system for a disposal event, such as deorbiting
able capabilities	ronnulation	acceptable lisk		the spacecraft	

3 Project lifecycle phases, key decision points, and milestones are established by and defined in NASA Space Flight Program and Project Management Requirements (NASA Procedural Requirements 7120.5E) and NASA Research and Technology Program and Project Management Requirements (NASA Procedural Requirements 7120.8A).

provides a performance assessment of the activity it oversees. Analysts outside of the performing organization provide independent assessments. NASA's technical authorities provide oversight and an additional level of control.

Technology Readiness Reviews and Investment Reviews

Experts in technology development use technology readiness levels—a set of progressively sophisticated criteria and milestones—to assess the maturation of a technology or capability, from early concept, through testing, to integration and use. NASA conducts routine progress reviews to measure the advancement of the work, but also to ensure that the technology or capability remains relevant and beneficial to its missions. NASA conducts an annual assessment of its technology development portfolio to ensure that investments continue to align to future Agency needs and that a balance of desirable technologies remain in the pipeline.

Program and Project Key Decision Point Reviews

As stated above, NASA requires internal independent assessments on the progress of programs and projects through their life cycles. Senior leaders convene a series of formal gatekeeping key decision point reviews, requiring managers to provide assessments of how the programs and projects are performing in key areas. Such key decision points are specific milestones at which managers must provide Agency leadership with information about the program's maturity and readiness to progress to the next stage of the life cycle (see the figure above).

The mandatory reviews at key decision point milestones focus on the program or project's assesment of status, as well as that of the Standing Review Board or mission directorate independent review team. Multiple stakeholder organizations also have the opportunity to weigh in on the information presented. Other reviews may be sched-



Members of the NASA Mars Helicopter team for the Mars 2020 mission (left photo) attach a thermal film to the exterior of the Mars Helicopter on February 1, 2019. In August, the Mars Helicopter was attached to the belly of the Mars 2020 rover. The Mars Helicopter will demonstrate the viability and potential of heavier-than-air vehicles for exploring locations not reachable by ground travel. In June 2019, NASA announced that it had selected the <u>Dragonfly mission</u>, which will explore Saturn's icy moon, Titan, to be the next New Frontiers mission. The Dragonfly rotorcraft lander (right image) will fly from site to site, searching for the chemical signs of life. The vehicle's design will allow it to traverse the varied terrain quicker and further than a rover. Left photo credit: NASA/JPL-Caltech. Right image credit: NASA/JHU-APL

uled, in accordance with the lifecycle schedule of that project and depending on the formulation, development implementation, or construction plan. Additionally, NASA senior leaders monitor overall performance monthly through the Baseline Performance Review. NASA provides Congress, the Office of Management and Budget, and the Government Accountability Office with cost and schedule updates for major projects with an estimated lifecycle cost of \$250 million or greater.

NASA Office of Inspector General and the Government Accountability Office

Two independent organizations, the <u>NASA</u> Office of Inspector General and the <u>Government</u> Accountability Office, conduct both broadly- and narrowly-focused evaluations of how well the Agency is achieving outcomes and performing to expectations. Evaluations cross all types of NASA work, from planning new initiatives, managing major programs, implementing necessary infrastructure modernization, to the potential impact of legislation and policy. The Office of Inspector General and contracted independent auditors are also employed to review the Agency's financial record keeping systems, compliance with requirements, and financial controls. NASA reviews the resulting reports and provides feedback on how the Agency will improve on identified management challenges.

Evidence and Evaluation

NASA leaders rely on data from numerous sources as they establish plans and make decisions. NASA actively promotes a strong culture of achieving results through reliance on data, analysis, evidence-building, and evaluations from both internal and external sources.

Internal but Independent Cost and Schedule Estimating

NASA's independent analysts help mission managers craft and manage to realistic cost and schedule estimates. They also provide an independent perspective in establishing project cost and schedule baselines and meeting stakeholder expectations. Other NASA analysts use earned value management expertise to help mission planners establish meaningful performance milestones for acquired products and technology.

External Independent Verification and Validation of Flight Software

Independent verification and validation are part of an Agency-wide strategy to provide the highest achievable levels of safety and cost-effectiveness for mission critical software. Overseen by NASA's Office of Safety and Mission Assurance, the Independent Verification and Validation Program applies system and software engineering best practices to evaluate the quality of critical and complex software systems throughout the software's system life cycle.

Peer and Subject Matter Expert Community Review

NASA relies on evaluations by external communities with expertise in areas of major scientific and academic disciplines. The Agency uses external peer review panels to objectively assess and evaluate proposals for new work in science, technology, and education. The <u>Science Mission</u> <u>Directorate</u> also draws from external senior scientist reviews when determining either operational extension or closeout for a science mission that has completed its objectives. Papers from NASAsupported research undergo independent peer review for publication in professional journals. NASA often leverages internal and external evaluators to assess specific initiatives for benefit, cost, and overall impact.

External Advisors

The NASA Advisory Council provides the NASA Administrator with recommendations on major issues related to programs, policies, plans, financial controls, proposed associate administrators, and other matters pertinent to the Agency's responsibilities.

NASA's goals reflect broad scientific, exploration, and technology objectives. To measure progress toward achieving these goals, NASA's mission directorates use the NASA Advisory Council's discipline committees, managed under the Federal. Advisory Committee Act of 1972, to evaluate progress in achieving these goals. The committees are comprised of subject matter experts in each discipline. Among other duties, the committees assess mission results, published peer-reviewed science, and progress on mission development to recommend performance ratings to NASA management.

The Aerospace Safety Advisory Panel evaluates NASA's safety performance and advises the Agency on ways to improve performance. The

panel bases its advice on direct observation of NASA operations and decision-making.

NASA receives independent expert advice from the National Academies of Sciences, Engineering, and Medicine, which guides planning and helps ensure that the Agency's research and development priorities align with the needs of the exploration and science communities. The National Academies lead a series of decadal surveys and other analyses that help inform Agency decisions on the balance and direction of the Science Mission Directorate's investment portfolio. The National Academies also provides independent expert advice to NASA through ad hoc studies on areas such as aerospace technologies and capabilities, space biology and physics, and aeronautics. Resulting decisions are reflected in the Annual Performance Plan.

NASA's Aeronautics Research Mission Directorate enlists experts in the aeronautics community to assess progress along six major research thrusts, ensuring that NASA is developing and maturing the technologies and capabilities according to the Agency's aviation research agenda. See the <u>NASA</u> <u>Aeronautics Strategic Implementation Plan 2017</u>. <u>Update</u> for more information.



On September 5, 2019, teams in NASA's Neutral Buoyancy Laboratory (NBL) move and set up habitats, collect samples, and deploy experiments as they will on the Moon beginning with Artemis III. NASA astronauts, including Drew Feustel and Don Pettit, wore weighted vests and backpacks to simulate walking on the Moon, which has one-sixth the gravity of Earth. The NBL is 202 feel long, 102 feet wide, and 40 feet deep—large enough to hold full-scale training mockups. Photo credit: NASA

Strategies for Improvement

Strategies for Improvement

NASA's commitment to good governance and stewardship of taxpayer funds requires that the Agency routinely conducts internal assessments and evaluations to aid in maintaining, managing, and improving operations. In addition, periodic external assessments focus management attention on areas of high risk or potential difficulty. The Government Accountability Office (GAO) and the NASA Office of Inspector General (OIG) conduct such external assessments, identifying trouble spots and recommending how to address them. Issues raised by the GAO and OIG represent high-priority areas for management attention.

High Risk Areas Identified by the GAO

The GAO assesses management activities across the Federal Government and identifies practices and vulnerabilities that put agencies at risk of fraud, waste, abuse, and mismanagement. The GAO's <u>High Risk</u> <u>List</u>, updated every two years, has included NASA's acquisition management since the list was established in 1990. To assist in corrective action planning, The GAO established five criteria that, if addressed, would substantively improve operations and clear the GAO's concern about high-risk activity:

- A demonstrated strong commitment to, and top leadership support for, addressing problems;
- The capacity to address problems;
- A corrective action plan;
- A program to monitor corrective measures; and
- Demonstrated progress in implementing corrective measures and resolving high-risk areas.

Above: Technicians extend the solar array on NASA's <u>Ionospheric Connection Explorer (ICON)</u> during a deployment test at Vandenberg Air Force Base in California on August 10, 2019. ICON's development was completed on schedule, but the launch, originally scheduled for June 2017, was delayed. On October 10, 2019, ICON was launched from a Northrup Grumman Pegasus XL rocket, attached beneath an aircraft, from Cape Canaveral Air Force Station in Florida. Photo credit: NASA/Dan Quinajon As part of the 2019 update, *High-Risk Series: Substantial Efforts Needed to Achieve Greater Progress on High-Risk Areas* (GAO-19-157SP), the GAO included a scorecard detailing which of these criteria for improving acquisition management have been met, partially met, or have not been met. NASA has fully met the criterion for a corrective action plan and has partially met the criteria for leadership, monitoring, capacity, and demonstrated progress.

NASA's responses to these challenges have vielded more credible cost and schedule baselines, and both the GAO and OIG have observed that NASA's management of its small- and medium-class major flight projects has improved. The effectiveness of these tools is particularly evident for the smaller (under \$1 billion lifecycle cost) projects. However, NASA needs to improve manage of its larger, more complex projects, which typically involve the development of a significant number of new technologies, greater risk, and early cost and schedule estimation challenges. The GAO observed that risks remain for NASA's largest and flagship-type projects, such as the James Webb Space Telescope (Webb) (see Agency Priority Goal 1.1.5), the Space Launch System (SLS), and Orion (see Agency Priority Goal 2.2.1).

A Corrective Action Plan for Program Management

In 2018, NASA established a new high-risk corrective action plan to accomplish two principal objectives: 1) strengthen the Agency's cutting-edge program and project management efforts across the board and improve transparency to stakeholders; and 2) improve the Agency's surveillance of contractors through appropriate insight and oversight. In December 2018, the Agency Program Management Council approved the proposed plan, Corrective Action Plan: In Response to Recent Programmatic Performance and NASA's Designation on GAO's High Risk List. Recommendations and strategies informing the plan included previous GAO high-risk reports, the GAO's 2018 priority recommendations letter, reports issued by the GAO during its annual programmatic reviews of NASA's major projects, and numerous internal analyses conducted by the Agency. Direction from senior leadership, the advice of subject matter experts drawn from

across NASA, and feedback from GAO were also considered.

The NASA Associate Administrator assumes ownership of the corrective action plan. The Office of the Chief Financial Officer is responsible for maintaining documentation, tracking, and reporting progress against the plan on an annual basis. Mission directorates and mission support offices are responsible for executing the plan and reporting progress.

Several initiatives are anticipated to strengthen Agency acquisition management. The initiatives are categorized by the following actions.

- **Implement:** Initiatives that NASA has determined should proceed and become part of regular Agency business cadence. Any actions taken to support execution of the described initiatives will follow all established Agency control and oversight boards, as applicable, to ensure no unintended consequences are experienced.
- **Pilot:** Initiatives that NASA has determined show promise to provide value related to Agency program management, but will initially be executed to a limited degree in scope and time until the Agency assesses and reaffirms continued execution.
- **Research:** Initiatives that are less conceptually mature but warrant dedicated effort to explore and develop with respect to generating value for Agency program management.

Each initiative in the corrective action plan includes a history and current state (as of plan publication); near-term (two-year) anticipated next steps; output and outcome measurements by which progress can be assessed; and recognition of challenges, interdependencies, and required resources that must be actively managed by NASA leadership. The lead organization(s) identified for each initiative will pursue the objectives outlined in the plan. Assessments will occur on an annual or biennial basis; results of these assessments may result in goal or initiative addition, revision, or resolution. Lead organizations are accountable to the NASA Associate Administrator, and NASA will share results and progress with GAO annually at a minimum, and more often when possible. NASA will keep this corrective action plan current and up to date until the GAO removes the High Risk designation for the Agency.

Management Challenges Identified by the OIG

Each fiscal year, NASA's OIG issues a letter summarizing what the Inspector General considers to be NASA's most serious management and performance challenges, as well as a brief assessment regarding the Agency's progress in addressing those challenges. NASA leverages the results of OIG audits to improve the overall efficiency and effectiveness of the Agency's programs, projects, and functional activities. NASA is also committed to ensuring timely and responsive final management decisions, along with timely and complete final management action on all audit recommendations issued by the NASA OIG.

To this end, NASA has implemented a comprehensive program of audit follow-up, intended to ensure that audit recommendations issued by the OIG are resolved and implemented in a timely, responsive, and effective manner. NASA's audit follow-up program is a key element in improving the overall efficiency and effectiveness of NASA's programs, projects, and operations. The requirements for managing OIG's recommendations are detailed in NASA's *FY 2019 Agency Financial Report*.

The OIG's 2019 Report on NASA's Top. Management and Performance Challenges retains the six 2018 findings and includes a new challenge, "Landing Humans on the Moon by 2024."

Landing Humans on the Moon by 2024

The OIG expresses concerns that achieving the goal of landing humans on the Moon by 2024 will require strong, consistent, and sustained leadership by the President, Congress, and NASA. The OIG notes that NASA's development of a deepspace human exploration capability to reach the Moon and then Mars is the Agency's most ambitious and costliest ongoing activity and currently includes three flagship programs (SLS, Orion, and Exploration Ground Systems) with more in the future. NASA has experienced a series of setbacks caused by technical challenges, cost increases, and schedule delays in each of the programs. Returning humans to the Moon by 2024 clearly will be NASA's top management challenge for at least the next five years.

The OIG recognizes some forward movement in that NASA has begun to develop or purchase the additional capabilities needed for a crewed lunar landing. The Agency awarded a contract to develop power, propulsion, and communications capabilities for the Gateway, and is pursuing a contract to develop and deliver the Gateway's habitation module. In August 2019, NASA announced plans for Marshall Space Flight Center to lead the development of the Human Landing System (HLS) program with Johnson Space Center responsible for developing the lunar ascent vehicle.

See <u>Strategic Objective 2.2</u>: Conduct human exploration in deep space, including to the surface of the Moon, to find out more about NASA's efforts to land humans on the Moon by 2024.

Improving Management of Major Projects

The OIG states that it has identified several factors that affect NASA's ability to complete major projects within planned cost and schedule, but focuses on three: a culture of optimism; underestimating technical complexity; and funding instability. A culture of optimism prevents managers from making critical assessments of requirements, budgets, and schedules and determining what can be realistically accomplished within established constraints. The OIG notes that a "too big to fail" mentality may exist as few projects have been cancelled due to poor cost and schedule performance. NASA has a history of underestimating technical complexity and the level of effort needed to develop, mature, and integrate one-of-a-kind, first-of-their-kind technologies, instruments, and spacecraft, as well as account for the extensive pre-launch testing required to reduce risk.

Funding instability, whether budget authority is less than requested or out of phase with requirements, means the Agency must defer critical tasks, or de-scope or discontinue lower priority tasks, to keep project costs within a revised budget profile. The OIG reiterates prior year concerns that cost increases and schedule slippage with major ongoing projects can have a cascading effect across other NASA projects. The OIG notes the Agency's progress in recognizing and moving to improved cost and schedule performance. The OIG also looks favorably on the corrective action plan to strengthen the Agency's project management effort, improve transparency, and monitor contractors. Finally, the OIG is complimentary of the independent review board that investigated Webb cost and schedule problems.

See <u>Strategic Objective 1.1</u>: Understand the Sun, Earth, solar system, and universe and <u>Strategic</u>. <u>Objective 2.2</u>: Conduct human exploration in deep space, including to the surface of the Moon, to find out more about NASA's efforts to improve management of major projects.

Attracting and Retaining a Highly Skilled Workforce

The OIG cites recent OIG and GAO project reports that found challenges in not having enough staff or staff with the right skills. Experts have identified a nationwide shortage of workers for jobs requiring science, technology, engineering, arts, and mathematics that is impacting the entire aerospace community. As such, the Agency must compete with other government agencies, private industry, and academia for skilled workers. This increases the risk that a tight supply of aerospace workers combined with sharp increases in demand will result in more pronounced staffing shortages in NASA's critical skill areas. The OIG identifies an additional risk in NASA's aging workforce and potential retirement wave. The OIG believes the challenges to workforce capacity will only increase as the Agency pursues the Artemis program.

The OIG recognizes positive steps that NASA has taken to improve workforce planning across the Agency. Agency-wide reviews of the operating model have helped to assess, invest in, consolidate, or eliminate duplicative workforce capabilities based on current and future mission requirements. NASA is in the first year of formulating a new fiveyear workforce master plan, but GAO believes ideal workforce master plans look 10, even 20 years into the future.

See <u>Strategic Objective 4.4</u>: Manage human capital, to find out more about NASA's efforts to attract and retain a highly skilled workforce.

Sustaining a Human Presence in Low Earth Orbit

OIG begins by referencing long-held concerns about the high cost of maintaining the

International Space Station (ISS), using nearly half of the Agency's human spaceflight budget. OIG describes NASA's plan to reduce costs by supporting a U.S. commercial space in which NASA is one of many customers for industry-owned and operated platforms in low Earth orbit. The OIG continues to question the ability of the Agency to conduct necessary research and technology demonstration aboard the ISS, given delays in the development of a robust commercial space transportation industry. Forecasts cited from NASA show that at least 8 of 20 human health risks and 4 of 37 technology gaps will not be completed by 2024, the current ISS retirement date. The OIG asserts that commercial entities have not developed profit-generating business cases, thus commercial activity will not sustain ISS operations past the proposed 2025 Federal funding cutoff. OIG also recommends NASA develop metrics that will help the Agency assess its success in fostering the new space industry. Success of the Center for the Advancement of Science in Space (CASIS) in developing new commercial ISS research has been limited. OIG states that stronger NASA oversight is necessary; NASA has since initiated an independent review of CASIS activities.

The report acknowledges ISS successes over the past twenty years, and that many advances have been made, specifically in addressing risk to human health, but also in varied technical disciplines. To further commercialization, NASA has announced a pricing policy for ISS research and an announcement of opportunity for commercial technology development. Commercial partners are currently transporting cargo to the ISS, but OIG believes that a crewed commercial capability by 2020 is unrealistic.

See <u>Strategic Objective 2.1</u>: Lay the foundation for America to maintain a constant human presence in low Earth orbit enabled by a commercial market, to find out more about NASA's efforts to sustain a human presence in low Earth orbit.

Improving Oversight of Contracts, Grants, and Cooperative Agreements

The OIG has consistently reported on NASA's acquisition management challenges for the past 13 years, and GAO has kept NASA acquisition management on its high-risk activity list since 1990. In 2018, NASA spent about \$19.2 billion of

its approximately \$23.4 billion on external procurements (contracts, cooperative agreements, grants), yet the Agency must improve its efforts to ensure it receives good value for its investments and that recipients spend NASA funds appropriately to accomplish agreed-upon goals. Previous OIG reports have provided recommendations on contract oversight and controls that would improve security, streamline activity, improve transparency, and reduce costs. NASA continues to fail in these areas, with several missed opportunities cited, with instances ranging from consulting services to work on the Agency's major projects.

The OIG asserts that improper oversight also applies to grants and cooperative agreements. The report provides instances in which NASA failed to administer and manage grants, leading to improper application of grant funding for unapproved purposes. The OIG reiterates prior year concerns about oversight needed on small business awards, an area particularly vulnerable to fraud and compromise of NASA's mission.

See <u>Strategic Objective 4.1</u>: Engage in partnership strategies, to find out more about NASA's efforts to improve oversight of contracts, grants, and cooperative agreements.

Addressing Long-standing IT Governance and Security Concerns

The OIG continues to express concern about the governance and security of NASA's IT investments and data, despite spending over \$2 billion across the Agency in FY 2018. The OIG states that the Agency Chief Information Officer and IT security officials have limited oversight and influence over IT purchases and security decisions, and NASA's culture of autonomy further hinders IT governance.

The OIG both recognizes and challenges the Agency's efforts to improve governance and oversight. NASA has established boards and better-defined roles and responsibilities, but the authority of the Chief Information Officer has been unstable and was weakened (and subsequently reversed) during recent enterprise realignments. The OIG recommends NASA increase collaboration between all Agency stakeholder organizations, including increased efforts in strategic workforce planning to better identify and close skill gaps. NASA must achieve full compliance with Federal laws and regulations related to managing its IT resources and portfolio.

See <u>Strategic Objective 4.5</u>: Ensure enterprise protection, to find out more about NASA's efforts to address long-standing IT security concerns.

Sustaining Infrastructure and Facilities

The OIG notes some positive management actions in the management of the Agency's infrastructure, but the work ahead is significant. NASA controls \$39 billion in real property assets, including 5,000 buildings. However, about 75 percent of facilities are 50 years or older and beyond their useful life. The OIG estimates NASA's 2019 deferred maintenance backlog to be "huge" at \$2.65 billion, and resulting costs of unscheduled maintenance and repairs are a significant drain on resources. The OIG states that this must be addressed. The Agency also has significant liability in its abandoned facilities and environmental cleanup, which must also be addressed.

The OIG observes that the Agency is focusing its efforts on modernizing the Agency's infrastructure into fewer, more sustainable facilities and repairing failing infrastructure to reduce overall maintenance costs. Several older facilities are being refurbished to accommodate Artemis and other mission requirements. Overall, the OIG urges NASA to improve its assessment and decision making on infrastructure investment, divestment, and consolidation, though it acknowledges that the Agency is subject to political pressure to retain unnecessary capabilities and facilities in certain locations.

See Strategic Objective 4.2: Enable space access and services. (Performance Goal 4.2.6: Maximize the availability of the Space Environment Testing Management Office (SETMO) portfolio of assets to meet NASA's current and future test facility needs) and Strategic Objective 4.6: Sustain infrastructure capabilities and operations (Performance Goal 4.6.3: Demonstrate increased facility reliability) to find out more about NASA's efforts for sustaining infrastructure and facilities.

Organized for Success and Sustainability

NASA is organized for success, with a leadership model that optimizes strategic direction at the Agency level, facilitates management at the functional levels in the mission directorates and mission support offices, and enables a wide range of activities at centers and facilities. The distributed and diverse nature of NASA's work is unified by an integrated performance culture that engages employees and stakeholders at all levels.

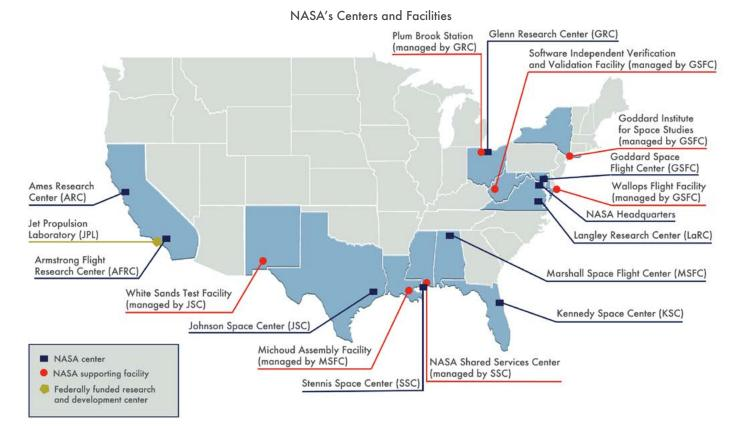
VAS

The innovative, responsive, and dynamic nature of NASA's work benefits from the Agency's highly leveraged relationships within and between mission directorates, mission support offices, and centers. This organizational model ensures that Agency leaders can take both a holistic and more narrowly focused approach to programmatic, operational, business, and safety management.

The NASA workforce of about 16,500 civil servants in 2019 is distributed among its centers, facilities, and Headquarters. NASA's centers and facilities manage and execute the mission work—engineering, operations, science, and technology development—and mission-enabling activities. Each location is supported by a contractor workforce providing technical and business operations services.

The Administrator and senior officials lead the Agency by providing top-level strategy, policy, and direction. Headquarters offices lead the Agency's budget development, execution, and organization-wide performance management activities. Mission directorates and mission support offices at Headquarters manage decisions on programmatic investments and guide operations of the centers. NASA's organizational

Above: NASA's Pegasus barge arrives at the Launch Complex 39 turn basin wharf at Kennedy Space Center, Florida, on September 27, 2019, to make its first delivery in support of the Artemis missions. The 310-foot-long barge arrived with the 212-foot-long Space Launch System rocket core stage pathfinder, a full-scale mock-up of the rocket's core stage. The pathfinder will be used by the Exploration Ground Systems Program and their contractor to practice offloading, moving and stacking maneuvers, using important ground support equipment to train employees and certify all the equipment works properly. Photo credit: NASA/Mike Downs



structure is set in NASA Policy Directive 1000.3E. Provided below are brief descriptions of NASA's mission directorates and select offices.

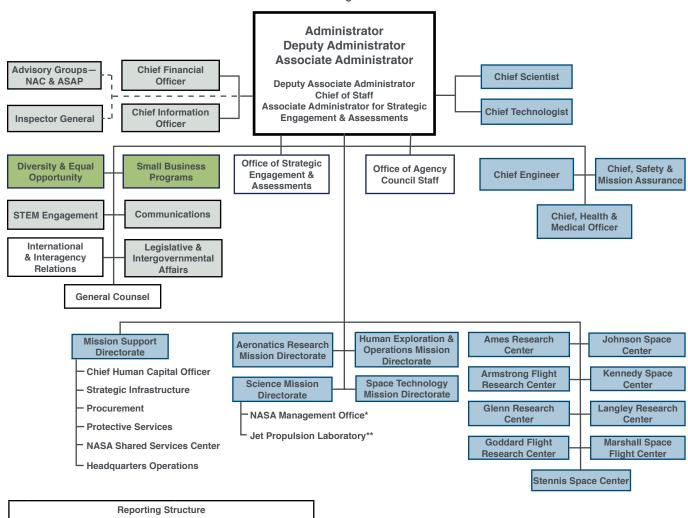
- The Administrator's Staff Offices lead the Agency by providing guidance and direction that cuts across all of NASA's work. These offices represent the Administrator with respect to safety and mission assurance, managing the workforce and its diversity, overseeing the acquisition and use of information technology, conducting financial and procurement operations, as well as coordinating STEM [science, technology, engineering, and mathematics] engagement activities, international partnerships, and legislative affairs.
- The Aeronautics Research Mission Directorate (ARMD) designs, develops, and tests advanced technologies that will make aviation much more environmentally friendly, maintain safety in increasingly crowded skies, and ultimately transform the way the United States, air passengers, and these world-wide, travel between destinations. Research conducted by ARMD directly benefits today's air transportation system, the aviation industry, and the passengers and businesses who rely on aviation every day.
- The Human Exploration and Operations Mission Directorate (HEOMD) leads and manages NASA space operations related to human exploration in and beyond low Earth orbit. HEOMD oversees requirements development, policy, and programmatic oversight across its numerous programs. HEOMD's activities include the International Space Station (ISS), commercial space transportation, low Earth orbit spaceflight operations, deep space exploration systems, launch services, and space communications.
- The Science Mission Directorate (SMD) conducts scientific exploration enabled by observatories that view Earth from space, observe and visit other bodies in the solar system, and gaze out into the galaxy and beyond. NASA's science programs focus on three interdisciplinary objectives: discovering the secrets of the universe, searching for life in the solar system and beyond, and safeguarding and improving life on Earth.
- The **Space Technology Mission Directorate** (STMD) invests in transformational technologies that may offset future mission risk, reduce cost, and advance capabilities that enable exploration. STMD has used merit-based

competition to identify and promote research and technology development, demonstrate applicability, and infuse these technologies into NASA's exploration missions.

- The **Mission Support Directorate (MSD)** enables the Agency's missions by managing institutional services and capabilities. MSD is actively reducing institutional risk to NASA's current and future missions by improving processes, stimulating efficiency, and providing consistency and uniformity across institutional standards and practices.
- NASA's Office of Inspector General (OIG) promotes economy, effectiveness, and efficiency within the Agency by conducting independent and objective audits, investigations,

and evaluations of Agency programs and operations. The OIG safeguards taxpayer dollars and the integrity of the Agency by detecting and preventing fraud, waste, and abuse.

NASA's best asset for achieving mission success is a diverse, multidisciplinary, and skilled workforce across all centers and facilities. NASA's approach to performance management is based on that each team member brings unique experience and important expertise to projects. NASA is committed to nurturing an organizational culture in which individuals make full use of their time, talent, and opportunities to pursue the highest standards in engineering, research, operations, and management.



NASA Organization

	Reporting Structure				
Administrator Deputy Associate Administrator					
	Associate Administrator		AA for Strategic Engagement & Assessments		

Note: Administrator may delegate reporting to Deputy Administrator

*NASA Management Office oversees the Jet Propulsion Laboratory contract

**Programmatic reporting to the Science Mission Directorate Associate Administrator

PART 2 Performance Planning and Reporting

The last of four liquid oxygen tank structural test articles for the Space Launch System (SLS) is loaded onto the Pegasus barge at NASA's Michoud Assembly Facility, in New Orleans, Louisiana, on June 26, 2019. The barge carried the SLS test article from Michoud to the Marshall Space Flight Center in Huntsville, Alabama, for structural testing. Photo credit: NASA/Jude Guidry

STRATEGIC GOAL 1

Expand human knowledge through new scientific discoveries.

This view of Jupiter's Great Red Spot and turbulent southern hemisphere was captured by NASA's Juno spacecraft as it performed a close pass of the gas giant planet on February 12, 2019. The Juno mission has made the first definitive detection beyond Earth of an internal magnetic field that changes over time, a phenomenon called secular variation. Juno determined the gas giant's secular variation is most likely driven by the planet's deep atmospheric winds. Characterizing the magnetic field of a planet requires close-up measurements. The new model was based on data collected during Juno's first eight science passes of Jupiter. Image credit: NASA/JPL-Caltech/SwRI/MSSS/Kevin M. Gill

Discover

Strategic Objective 1.1: Understand the Sun, Earth, solar system, and universe.

LEAD OFFICE

Science Mission Directorate (SMD), with support from the Human Exploration and Operations Mission Directorate

GOAL LEADER

Karen Flynn, Deputy Associate Administrator for Management, SMD

	Budget			
	FY	\$M		
Actual	2019	\$6,886.6		
Enacted	2020	\$7,068.9		
Requested	2021	\$6,306.5		
	2022	\$6,553.5		
Outroom	2023	\$6,575.7		
Outyear	2024	\$6,705.2		
	2025	\$6,766.9		

Since NASA's inception, scientific discovery regarding Earth, the Sun, the solar system and the universe beyond has been an enduring purpose of the Agency. NASA conducts scientific exploration enabled by observatories that view Earth from space, observe and visit other bodies in the solar system, and gaze out into the galaxy and beyond. NASA's science programs focus on three interdisciplinary objectives:

- Discovering the secrets of the universe.
- Searching for life in the solar system and beyond.
- Protecting and improving life on Earth.

NASA uses the recommendations of the National Academies' decadal surveys as an important input in planning and prioritizing the future of its science programs. For almost 50 years, decadal surveys have proven vital in establishing a broad consensus within the national science community on the state of science, the highest priority science questions to address, and actions that can be undertaken to answer those questions. NASA uses these recommendations to prioritize future flight missions, as well as technology development and proposals for theoretical and suborbital supporting research. In determining the content of the science portfolio, NASA

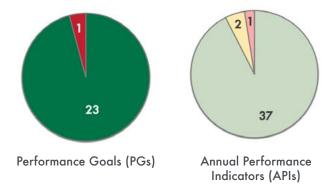
Above: In late 2018, California battled two major brush fires, including the Camp Fire in Northern California's Butte County, viewed here from the Landsat 8 satellite on November 8. NASA provided daily maps and damage assessments to help disaster managers and sent a research aircraft to the Los Angeles area to support teams battling the Woolsey Fire. The aircraft carried sensors to map the fire scar and search for areas at risk of mudslides during winter rains. Image credit: USGS/NASA/Joshua Stevens

also considers national priorities and policies, actual budgets, existing technological capabilities, partnership opportunities, and other programmatic factors.

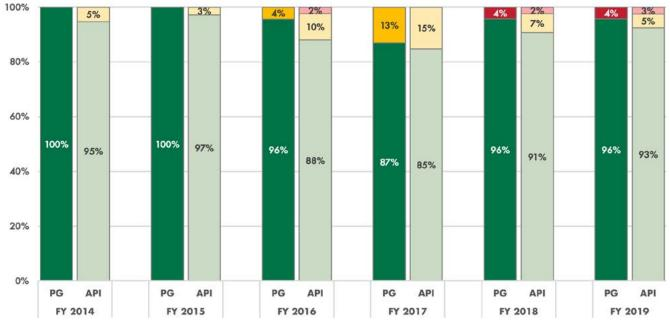
In spring 2019, NASA found that it continued to make satisfactory progress toward Strategic Objective 1.1, with clear strategies for achievement. The flight program was prolific, with three launches during the calendar year (Parker Solar Probe, Ice, Cloud, and Land Elevation Satellite (ICESat)-2, and the Transiting Exoplanet Survey Satellite (TESS)), the landing of the Interior Exploration using Seismic Investigations, Geodesy and Heat Transport (InSIGHT) spacecraft on Mars, and more achievements described in the following performance goal explanations.

However, NASA faced continued technical, schedule, and cost challenges for the James Webb Space Telescope (Webb). NASA replanned the Webb project to address technical issues and schedule delays, with launch now planned for 2021. The Mars 2020 rover project also addressed technical issues, and while it remains on track for the 2020 launch, it has led to increased cost.

FY 2019 Performance Summary for Strategic Objective 1.1







Note: FY 2018 and FY 2019 contribute to Strategic Objective 1.1, as established by the NASA 2018 Strategic Plan. For FY 2014 through FY 2017, individual PGs and APIs were assigned to a strategic objective based on contributing work.

Discover

Performance Goal 1.1.1: Demonstrate progress in exploring the physical processes in the space environment from the Sun to Earth and throughout the solar system.

Green	Green	Green	Green	Green	Green
2014	2015	2016	2017	2018	2019

FY 2019 Annual Performance Indicator

HE-19-1: As determined by the Heliophysics Advisory Committee (HPAC), demonstrate planned progress in exploring the physical processes in the space environment from the Sun to Earth and throughout the solar system.

FY 2020-2021 Performance Plan

No performance goal after FY 2019. New performance goals for Strategic Objective 1.1 are on page 49.

FY 2019 Performance Progress


The Heliophysics Advisory Committee determined in October 2019 that NASA remained on track in its annual performance towards achieving this performance goal. Below are examples of the scientific progress reported in FY 2019.

The outermost region of the Sun's atmosphere, the corona, is over 200 times hotter than the rest of the Sun's surface. Scientists have been trying to figure out why the corona becomes superheated and how solar flares, large explosions on the surface of the Sun, develop in the solar atmosphere. NASA's Interface Region Imaging Spectrograph (IRIS) revealed how plasma turbulence plays a vital role in converting magnetic energy to heat, challenging the current model stating that particles are simply transported along the Sun's magnetic field.

The Time History of Events and Macroscale Interactions during Substorms (THEMIS) spacecraft provided the first direct evidence that Earth's dayside magnetosphere vibrates like a drum when the outer part of the magnetosphere, known as the magnetopause, is struck by plasma jets from the Sun. The THEMIS satellites were ideally located to observe as a plasma jet struck Earth's magnetosphere, sending oscillations to the magnetic poles and back again and creating a standing wave The **Heliophysics Division**, part of the **Science Mission Directorate**, studies the nature of the Sun and how it influences the nature of space and, in turn, the atmospheres of planets and the technologies that exist there.

pattern. These observations confirm the existence of long-hypothesized, but never demonstrated, magnetopause surface waves.

Closer to Earth, the Solar Occultation for Ice Experiment (SOFIE) on the Aeronomy of Ice in the Mesosphere (AIM) Explorer observed nitric oxide oscillations in the upper atmosphere. Although nitric oxide makes up a tiny part of the atmosphere, it radiates heat away and helps to cool Earth's upper atmosphere after solar storms. AIM's new observations show that the nitric oxide layer oscillates in the upper atmosphere driven by heating in the lower atmosphere. They also show that current models of the upper atmosphere overestimate nitric oxide abundances. Refining current models based on these observations will increase scientific knowledge about the processes that shape Earth's upper atmosphere and also enable better predictions of ionospheric structures that are important to navigation and communication technologies.



An image from the IRIS spacecraft shows a tadpole-shaped jet containing a pseudo-shock streaking out from the Sun. Image credit: Abhishek Srivastava IIT (BHU)/Joy Ng, NASA

Performance Goal 1.1.2: Demonstrate progress in advancing understanding of the connections that link the Sun, Earth, and planetary space environments, and the outer reaches of the solar system.

2014	2015	2016	2017	2018	2019
Green	Green	Green	Green	Green	Green

FY 2019 Annual Performance Indicators

HE-19-2: As determined by the Heliophysics Advisory Committee (HPAC), demonstrate planned progress in advancing understanding of the connections that link the Sun, Earth, and planetary space environments, and the outer reaches of the solar system. HE-19-8: Based on NASA Research Announcement selections, establish

Heliophysics Science Centers (HSCs) to tackle the key science problems of solar and space physics that require multidisciplinary teams of theorists, observers, modelers, and computer scientists.

FY 2020-2021 Performance Plan

No performance goal after FY 2019. New performance goals for Strategic Objective 1.1 are on page 49.

FY 2019 Performance Progress

The Heliophysics Advisory Committee determined in October 2019 that NASA remained on track in its annual performance towards achieving this performance goal. Below are examples of the scientific progress reported in FY 2019.

Measurements from NASA's two Van Allen Probes and the Japanese Arase, or ERG, mission showed that spatially localized waves, generated by a weak geomagnetic storm, on Earth's magnetic field significantly reduced the number of charged particles in the electron radiation belts on time scales as short as 10 minutes.

Ground and space-based observations from NASA's Time History of Events and Macroscale Interactions during Substorms (THEMIS) spacecraft found the likely source of the phenomenon known as STEVE, or Strong Thermal Emission Velocity Enhancement, a narrow feature of auroral lights that was recently discovered by citizen scientists. Most auroras are the result of substorms The **Heliophysics Division**, part of the **Science Mission Directorate**, studies the nature of the Sun and how it influences the nature of space and, in turn, the atmospheres of planets and the technologies that exist there.

pushing charged particles into the ionosphere from above. The observations showed that STEVE is due to enhanced motion of charged particles in the ionosphere.

Another example of progress is from NASA's Interstellar Boundary Explorer (IBEX), which observed the response of the outer boundary of the solar system (the heliosphere) to a large increase in the strength of the solar wind that began in 2014. IBEX observes high energy neutral atoms (ENAs) formed when a high energy charged particle from interstellar space captures an electron from a cold neutral particle at the solar system boundary. The signatures are consistent with the heliosphere being shaped by a balance between the outflowing solar wind and the flow and magnetic fields of the interstellar medium.

Performance Goal 1.1.3: Demonstrate progress in developing the knowledge and capability to detect and predict extreme conditions in space to protect life and society and to safeguard human and robotic explorers beyond Earth.

2014	2015	2016	2017	2018	2019
Green	Green	Green	Green	Green	Green

FY 2019 Annual Performance Indicator

HE-19-3: As determined by the Heliophysics Advisory Committee (HPAC), demonstrate planned progress in developing the knowledge and capability to detect and predict extreme conditions in space to protect life and society and to safeguard human and robotic explorers beyond Earth.

FY 2020-2021 Performance Plan

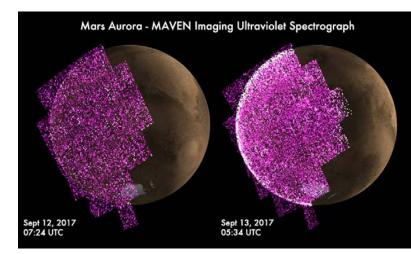
No performance goal after FY 2019. New performance goals for Strategic Objective 1.1 are on page 49.

FY 2019 Performance Progress

The Heliophysics Advisory Committee determined in October 2019 that NASA remained on track in its annual performance towards achieving this performance goal. NASA missions from all Heliophysics disciplines were used to advance understanding of extreme space weather phenomena, as well as conditions capable of adversely impacting technology systems and human and robotic explorers. Below are examples of the scientific progress reported in FY 2019.

Observations from the <u>Global-Scale Observations</u> of the Limb and Disk (GOLD) mission showed that severe ionospheric plasma depletions, called "bubbles," near the equator can occur 10 times more often than previously measured during solar minimum, when the Sun has the least solar flare activity. Communication and navigation signals can be disrupted when they encounter a bubble. More reliable functioning of these critical communication and navigation systems will be possible, and will have wide societal impacts, when better forecasts of space weather are available. The GOLD mission's observations enable advances in the modeling and understanding that is necessary for such forecasting. The **Heliophysics Division**, part of the **Science Mission Directorate**, studies the nature of the Sun and how it influences the nature of space and, in turn, the atmospheres of planets and the technologies that exist there.

On September 10, 2017, the Sun emitted a significant solar flare and a fast, wide coronal mass ejection. The space weather was observed from multiple locations, including at Earth by the National Oceanic and Atmospheric Administration's <u>Geostationary Operational</u> Environmental Satellites (GOES), Mars by NASA's Mars Atmosphere and Volatile Evolution (MAVEN) spacecraft, and the Sun by NASA's <u>Solar</u>. Terrestrial Relations Observatory (STEREO)-A spacecraft. This event provided an excellent example of the power of a distributed heliospheric observatory for diagnosing space weather events at remote locations in the solar system, including Mars, where humans will one day travel.



The intense solar activity in September 2017 sparked global aurora on Mars more than 25 times brighter than any previously observed by NASA's MAVEN spacecraft. The purple-white colors show the intensity of ultraviolet light on Mars' night side before (left) and during (right) the event. See how other spacecraft observed the event. Image credit: NASA/GSFC/Univ. of Colorado/LASP/Joy Ng

Discover

Performance Goal 1.1.4: By December 2019, launch one mission in support of Heliophysics.

2014	2015	2016	2017	2018	2019
Green	Green	Yellow	Green	Green	Green

FY 2019 Annual Performance Indicators

HE-19-6: Complete the 2016 Heliophysics Small Explorer (SMEX) Announcement of Opportunity down-select.	Green
HE-19-7: Deliver Science and Technology Definition Team (STDT) report.	Green

FY 2020-2021 Performance Plan

No performance goal after FY 2019. New performance goals for Strategic Objective 1.1 are on page 49.

FY 2019 Performance Progress

NASA achieved this performance goal in FY 2018 by launching the Parker Solar Probe on August 12, 2018. In FY 2019, NASA continued to work on projects that support Heliophysics.

On June 20, 2019, NASA announced the selection of two investigations for the 2016 Heliophysics SMEX Announcement of Opportunity. The Polarimeter to Unify the Corona and Heliosphere, or PUNCH, mission will focus directly on the Sun's outer atmosphere, the corona, and how it generates the solar wind. Composed of four suitcase-sized satellites, PUNCH will image and track the solar wind as it leaves the Sun. The spacecraft will also track coronal mass ejections-large eruptions of solar material that can drive large space weather events near Earth-to better understand their evolution and develop new techniques for predicting such eruptions. The second mission is Tandem Reconnection and Cusp Electrodynamics Reconnaissance Satellites, or TRACERS. The TRACERS investigation was partially selected as a NASA-launched rideshare mission, meaning it will be launched as a secondary payload. NASA's Science Mission Directorate is emphasizing secondary payload missions as a way to obtain greater science return. TRACERS will study how magnetic fields around Earth interact with those

The **Heliophysics Division**, part of the **Science Mission Directorate**, studies the nature of the Sun and how it influences the nature of space and, in turn, the atmospheres of planets and the technologies that exist there.

from the Sun. Its unique measurements will assist NASA's mission to safeguard our technology and astronauts in space.

The Geospace Dynamics Constellation STDT delivered its <u>report</u> to the chairperson of NASA's Heliophysics Advisory Committee on September 13, 2019. The report is an overview of a multi-satellite system that would observe the boundary between Earth's atmosphere and space. This poorly understood region is where low Earth orbit satellites reside and also where critical space weather processes that affect human society take place.



The Parker Solar Probe launches aboard a United Launch Alliance Delta IV Heavy rocket from Cape Canaveral Air Force Station, Florida, on August 12, 2018. Photo credit: NASA/Bill Ingalls

Performance Goal 1.1.5: Conduct on-orbit commissioning of the James Webb Space Telescope after launch. (Agency Priority Goal)

2014	2015	2016	2017	2018	2019
Green	Green	Green	Yellow	Red	Red

FY 2019 Annual Performance Indicator

JWST-19-1: Complete spacecraft element ther-	Green
mal vacuum testing.	Green

FY 2020-2021 Performance Plan

1.1.11: Launch the James Webb Space Telescope, complete on-orbit checkout, and initiate observatory commissioning. (Agency Priority Goal)

Complete development milestone

Fiscal Year	2020	2021
Target	4	4

Development milestones for FY 2020

- 1. Complete second sunshield membrane deployment and folding.
- 2. Complete deployment #2 of telescope deployable tower assembly.
- 3. Complete observatory pre-environmental test review.
- 4. Complete observatory vibration and acoustics testing.

Development milestones for FY 2021

- 1. Complete final comprehensive system test.
- 2. Launch observatory.
- 3. Complete on-orbit checkout.
- 4. Initiate observatory commissioning.

FY 2019 Performance Progress

Although NASA has completed major milestones planned for FY 2019, NASA will not achieve this agency priority goal, which, when established in 2017, assumed that the James Webb Space. Telescope (Webb) would launch no later than September 2019.

After the project experienced significant technical difficulties and delays in early FY 2018, NASA established an Independent Review Board to assess the schedule, work needed to complete the telescope, and underlying causes of schedule erosion. Based on the board's findings and recommendations, NASA set a new Webb launch readiness date of March 2021. The Astrophysics Division, part of the Science Mission Directorate, studies how the universe works and explores the origin and evolution of the galaxies, stars, and planets that make up the universe. It also searches for and studies planets around other stars and explores whether those planets could harbor life.

In FY 2019, Webb successfully cleared critical testing milestones with the completion of acoustic, vibration, and thermal vacuum testing of the Spacecraft Element, which includes the spacecraft bus and the sunshield. With the latest thermal vacuum test, all of Webb's components have been exposed to the varied conditions that they will encounter during launch and in space. In July, technicians and engineers tested the key and extremely choreographed series of extensions and movements that deploy the support structure that holds Webb's secondary mirror in place.

The fully assembled observatory will complete a final round of deployments, testing, and evaluation over the next year, prior to shipment to the launch site in French Guiana. The James Webb Space Telescope is an infrared observatory that will enable scientists to peer back to the beginning of the universe to study the first stars and galaxies that formed.



Integration team members use a crane to slowly lift Webb telescope into place above the Spacecraft Element. Engineers then connected the two halves of the telescope, completing a major milestone. Watch the team join the two halves. Photo credit: NASA/Chris Gunn

Performance Goal 1.1.6: Demonstrate progress in probing the origin and destiny of the universe, including the nature of black holes, dark energy, dark matter, and gravity.

2014	2015	2016	2017	2018	2019
Green	Green	Green	Green	Green	Green

FY 2019 Annual Performance Indicator

AS-19-1: As determined by the Astrophysics Advisory Committee (APAC), demonstrate planned progress in probing the origin and destiny of the universe, including the nature of black holes, dark energy, dark matter, and gravity.

FY 2020-2021 Performance Plan

No performance goal after FY 2019. New performance goals for Strategic Objective 1.1 are on page 49.


FY 2019 Performance Progress

A panel of external experts determined in August 2019 that NASA remained on track in the science areas contributing to the achievement of this performance goal. Below are examples of the scientific progress reported in FY 2019.

NASA's Chandra X-ray Observatory (Chandra), Nuclear Spectroscopic Telescope Array (NuSTAR), and Neil Gehrels Swift Observatory participated in coordinated observations of the black hole at the core of the galaxy M87. At the same time, the international Event Horizon Telescope (EHT) captured the historic first image of a black hole and its shadow. Chandra and NuSTAR measured the X-ray brightness of M87's jet and provided a critical anchor point for the theoretical models of the jet and disk around the black hole that was used to interpret the EHT observations.

NASA's <u>Hubble Space Telescope</u> and the European Space Agency's <u>Gaia observatory</u> provided complementary views of near and distant globular clusters across the Milky Way, leading to a precise <u>measurement of the galaxy's total mass</u>. The new data suggests that the Milky Way's total mass is about 1.5 trillion times the mass of the Sun. The Astrophysics Division, part of the Science Mission Directorate, studies how the universe works and explores the origin and evolution of the galaxies, stars, and planets that make up the universe. It also searches for and studies planets around other stars and explores whether those planets could harbor life.

Only a small percentage of this is attributed to the approximately 200 billion stars and the supermassive black hole at the Milky Way's center. The rest of the mass is comprised of dark matter.



The large image, provided by Chandra, shows a close up of the core of the M87 galaxy. The box encloses the location of a black hole at the galaxy's core. While Chandra is unable to see the black hole, its field of view can observe the full length of the jet of high-energy particles propelled outward by the intense gravitational and magnetic fields around the black hole, visible in the as the line jutting out to the right in the highlighted section. Using the EHT, scientists obtained an image of the black hole (bottom left inset), outlined by emission from hot gas swirling around the influence of strong gravity near its event horizon. Credit, large image: NASA/CXC/Villanova University/J. Neilsen; inset: EHT collaboration et al

Discover

Performance Goal 1.1.7: Demonstrate progress in exploring the origin and evolution of the galaxies, stars, and planets that make up the universe.

2014	2015	2016	2017	2018	2019
Green	Green	Green	Green	Green	Green

FY 2019 Annual Performance Indicators

AS-19-2: As determined by the Astrophysics Advisory Committee (APAC), demonstrate planned progress in exploring the origin and evolution of the galaxies, stars, and planets that make up the universe.	Green
Deliver Stratospheric Observatory for Infrared Astronomy (SOFIA) third-generation High Resolution Mid-Infrared Spectrometer (HIRMES) instrument.	Red

FY 2020-2021 Performance Plan

No performance goal after FY 2019. New performance goals for Strategic Objective 1.1 are on page 49.


FY 2019 Performance Progress

A panel of external experts determined in August 2019 that NASA remained on track in the science areas contributing to the achievement of this performance goal. Below are examples of the scientific progress reported in FY 2019.

NASA's <u>SOFIA</u> discovered the <u>signature of helium</u> <u>hydride</u> in a planetary nebula, a remnant of what was once a Sun-like star. Scientists believe that The Astrophysics Division, part of the Science Mission Directorate, studies how the universe works and explores the origin and evolution of the galaxies, stars, and planets that make up the universe. It also searches for and studies planets around other stars and explores whether those planets could harbor life.

around 100,000 years after the big bang, helium and hydrogen combined to make helium hydride. This molecule should be present in the modern universe but has never been detected in space until now. The discovery confirms a key part of scientists' basic understanding of the dawn of chemistry in the early universe, providing insight into its evolution over billions of years into the complex chemistry of today.

Scientists analyzing NASA's <u>Spitzer Space</u>. <u>Telescope</u> deep fields, complemented by <u>Hubble</u>. <u>Space Telescope</u> archival data, have found that some of the universe's earliest galaxies were <u>brighter than expected</u>. The excess light is a byproduct of the galaxies releasing high amounts of ionizing radiation. The finding offers clues to the cause of the Epoch of Reionization, a period in history when the universe was transformed from being mostly opaque to the brilliant starscape seen today. The researchers report on observations of some of the first galaxies to form in the universe, less than one billion years after the Big Bang.



This deep-field view of the sky, taken by NASA's Spitzer Space Telescope, is dominated by galaxies, including some very faint and distant ones, circled in red. The bottom right inset shows one of those distant galaxies, made visible thanks to a long-duration observation by Spitzer. Image credit: NASA/ JPL-Caltech/ESA/Spitzer/P. Oesch/S. De Barros/I.Labbe

Performance Goal 1.1.8: Demonstrate progress in discovering and studying planets around other stars and exploring whether they could harbor life.

2014	2015	2016	2017	2018	2019
Green	Green	Green	Green	Green	Green

FY 2019 Annual Performance Indicator

AS-19-4: As determined by the Astrophysics Advisory Committee (APAC), demonstrate planned progress in discovering and studying planets around other stars and exploring whether they could harbor life.

FY 2020-2021 Performance Plan

No performance goal after FY 2019. New performance goals for Strategic Objective 1.1 are on page 49.

FY 2019 Performance Progress

A panel of external experts determined in August 2019 that NASA remained on track in the science areas contributing to the achievement of this performance goal. Below are examples of the scientific progress reported in FY 2019.

NASA's Transiting Exoplanet Survey Satellite (TESS) discovered its first crop of small, rocky worlds called the L98-59 system, as well as its first Earth-sized planet, named HD 21749c. While these planets do not lie within their stars' "habitable The Astrophysics Division, part of the Science Mission Directorate, studies how the universe works and explores the origin and evolution of the galaxies, stars, and planets that make up the universe. It also searches for and studies planets around other stars and explores whether those planets could harbor life.

zone," the range of distances from the star where liquid water could exist on the planets' surfaces, these small worlds help astronomers learn about the equivalents of terrestrial planets, like Mars, Venus, and Mercury, in distant planetary systems.

Observations made by NASA's Spitzer and Hubble space telescopes have been used to develop a theoretical study to explain why water vapor appears to be missing from "ultra-hot Jupiters." These gas giant planets orbit extremely close to their stars, with one side permanently facing the star and reaching temperatures between 3,600°F and 5,400°F. According to the new data, such planets possess the ingredients for water, but due to the strong irradiation on their day sides, temperatures there get so intense that water molecules are completely torn apart. Fierce winds may blow the sundered water molecules from the hot day side to the cool night side, where the atoms recombine into molecules and condense into clouds, all before drifting back into the day side to be splintered again.



TESS has discovered three planets orbiting a bright, cool nearby star. The smallest planet, L 98-59b, is between the sizes of Mars and Earth. The other two planets in the system, L 98-59c and L 98-59d, are respectively around 1.4 and 1.6 times Earth's size. As shown in a NASA video, all could occupy the range of distances from the star where a Venus-like atmosphere is possible. Image credit: NASA

Performance Goal 1.1.9: By December 2021, launch at least one mission in support of Astrophysics.

2014	2015	2016	2017	2018	2019
Green	Green	Green	Green	Green	Green

FY 2019 Annual Performance Indicator

AS-19-6: Complete the 2016 Astrophysics Medium Explorer (MIDEX) Announcement of Opportunity down-select.	Green
--	-------

FY 2020-2021 Performance Plan

No performance goal after FY 2019. New performance goals for Strategic Objective 1.1 are on page 49.

FY 2019 Performance Progress

NASA remains on track to achieve this performance goal by launching the <u>Imaging X-ray</u>. <u>Polarimetry Explorer (IXPE)</u> by December 2021. During FY 2019, the IXPE mission was confirmed for development and successfully completed its Critical Design Review, which determined that the integrated design was ready to complete design and fabrication. The IXPE mission will allow astronomers to explore, for the first time, the hidden details of some of the most extreme and exotic astronomical objects, such as stellar and supermassive black holes, neutron stars and pulsars.

On February 13, NASA announced the selection of the Spectro-Photometer for the History of the Universe, Epoch of Reionization and Ices Explorer (SPHEREx) mission for the 2016 Astrophysics MIDEX Announcement of Opportunity. SPHEREx will survey the sky in optical and near-infrared light, searching for organic molecules essential for life in stellar nurseries and the disks around stars where new planets could be forming. SPHEREx is targeted to launch in 2023. The Astrophysics Division, part of the Science Mission Directorate, studies how the universe works and explores the origin and evolution of the galaxies, stars, and planets that make up the universe. It also searches for and studies planets around other stars and explores whether those planets could harbor life.

Performance Goal 1.1.10: Demonstrate progress in advancing the understanding of how the chemical and physical processes in the solar system operate, interact, and evolve.

2014	2015	2016	2017	2018	2019
Green	Green	Green	Green	Green	Green

FY 2019 Annual Performance Indicator

PS-19-1: As determined by the Planetary Science Advisory Committee (PAC), demonstrate planned progress in advancing the understanding of how the chemical and physical processes in the solar system operate, interact, and evolve.

FY 2020-2021 Performance Plan

No performance goal after FY 2019. New performance goals for Strategic Objective 1.1 are on page 49.

FY 2019 Performance Progress

The Planetary Science Advisory Committee determined in September 2019 that NASA has remained on track toward achievement of this performance goal. Below are examples of scientific progress reported in FY 2019.

After three years orbiting Jupiter, the Juno mission confirmed minute but distinct changes in Jupiter's internal magnetic field over time. It is the first observation of this phenomenon, called secular variation, outside of Earth. The variation is best explained by Jupiter's deep atmospheric winds, which extend from the gas giant planet's surface to over 1,860 miles deep, where the planet's interior begins changing from gas to highly conductive liquid metal. Scientists believe that the winds shear the magnetic fields as they pull electrically conductive hydrogen around the planet. Improving the understanding of Jupiter has important implications for studying and anticipating changes in Earth's magnetic field.

The latest analysis of data from the Lunar Atmosphere and Dust Environment Explorer (LADEE) revealed that meteoroid bombardments eject water from the Moon's surface. These results The **Planetary Science Division**, part of the **Science Mission Directorate**, studies and explores the solar system to better understand its history, composition, and the distribution of life within it. The division also identifies and characterizes objects in the solar system that pose threats to Earth or offer resources for human exploration.

indicate that meteoroid strikes likely contribute to polar ice deposits found in "cold traps" on the Moon, improving understanding of a critical lunar resource for future robotic and human exploration.

Since landing on Mars in 2012, the <u>Curiosity rover</u> has consistently detected low levels of methane in the atmosphere at Gale Crater. The methane concentration varies seasonally and is occasionally punctuated by transient spikes. This year, Curiosity detected the <u>largest spike</u> to date, which peaked at 30 times above normal. The origin of transient methane on Mars is still unknown, but the science community is aware of both geological and biological processes that could potentially produce these spikes. Repeated observations of this phenomenon will continue to produce insight into Mars' methane climate.



New findings from the LADEE mission show meteoroids excavate 50 to 200 tons of lunar water annually and that ejected water is partially lost into space and partially redeposited into lunar soil. In this artist's concept, LADEE (shown on the left) observes trace amounts of water escaping the Moon's surface during bombardment by micrometeoroids. Watch a video about these findings. Image credit: NASA/Conceptual Image Lab

Performance Goal 1.1.11: Demonstrate progress in exploring and observing the objects in the solar system to understand how they formed and evolve.

2014	2015	2016	2017	2018	2019
Green	Green	Green	Green	Green	Green

FY 2019 Annual Performance Indicators

PS-19-2: As determined by the Planetary Science Advisory Committee (PAC), demon- strate planned progress in exploring and observing the objects in the solar system to understand how they formed and evolve.	Green
PS-19-3: Complete New Horizons' first-ever flyby of a Kuiper Belt Object (2014MU69).	Green

FY 2020-2021 Performance Plan

No performance goal after FY 2019. New performance goals for Strategic Objective 1.1 are on page 49.

FY 2019 Performance Progress


The Planetary Science Advisory Committee determined in September 2019 that NASA has remained on track toward achievement of this performance goal. Below are examples of scientific progress reported in FY 2019.

The first ever "marsquakes" were detected by NASA's Interior Exploration using Seismic Investigations, Geodesy and Heat Transport (InSIGHT) lander, marking the beginning of Martian seismology, and providing clues about the interior structure and formation of Mars. The events were similar in magnitude and duration to signals measured by seismometers on the Moon between 1969 and 1977. This supports the hypothesis that Mars does not have tectonic plates and, instead, expeThe **Planetary Science Division**, part of the **Science Mission Directorate**, studies and explores the solar system to better understand its history, composition, and the distribution of life within it. The division also identifies and characterizes objects in the solar system that pose threats to Earth or offer resources for human exploration.

riences seismic activity caused by a cooling and contracting crust. However, initial analysis suggests that marsquakes also share some similarity with earthquakes. Watch a video about this finding.

Analyses of data gathered during the <u>Cassini</u> spacecraft's <u>Ring Grazing Orbits</u> and <u>Grand Finale</u> revealed unprecedented detail in the structure of Saturn's rings. Three distinct textures with clearly defined boundaries have been identified and, unusually, weak water-ice bands were detected in the outermost part of the A ring. These data will allow researchers to build more detailed models of Saturn's ring evolution, which is closely related to planetary formation.

A sample of lunar regolith returned by Apollo 14 was analyzed using new techniques for identifying impactor fragments. It was shown to contain a two-gram fragment of rock with a mineral composition that closely matched early Earth and would have been extremely rare on the Moon. The crystal structure revealed it likely formed over four billion years ago, identifying it as the first known sample from the Hadean period on Earth. Researchers expect to identify more Hadean Earth samples with this technique, which may provide insight into the evolutionary conditions of the Earth–Moon system.



After 20 years in space, the Cassini spacecraft (shown here in an artist's concept during its final days) had a Grand Finale—22 dives between Saturn and its rings, followed by a final plunge into Saturn itself. Watch a video following Cassini's long journey, from its 1997 launch through to the Grand Finale. Image credit: NASA/JPL-Caltech

Performance Goal 1.1.12: Demonstrate progress in exploring and finding locations where life could have existed or could exist today.

2014	2015	2016	2017	2018	2019
Green	Green	Green	Green	Green	Green

FY 2019 Annual Performance Indicator

PS-19-4: As determined by the Planetary Science Advisory Committee (PAC), demonstrate planned progress in exploring and finding locations where life could have existed or could exist today.

FY 2020-2021 Performance Plan

No performance goal after FY 2019. New performance goals for Strategic Objective 1.1 are on page 49.

FY 2019 Performance Progress

The Planetary Science Advisory Committee determined in September 2019 that NASA has remained on track toward achievement of this performance goal. Below are examples of the scientific progress reported in FY 2019.

A recent comparison of Martian mudstone geochemistry to basaltic terrestrial sediments from southwest Iceland and northwest Idaho, United States, provide new constraints for the temperature and aridity of ancient Gale Crater and thus new insight into the habitability of ancient Mars. Using data collected by the Curiosity rover at the Murray and Yellowknife Bay regions on Mars as compared to terrestrial samples, results indicate that during the formation of Yellowknife Bay, paleoclimate conditions could have been as cold as modern-day Antarctica, and as wet as Svalbard. The measurements of the Murray Formation samples suggest that during their formation, a warmer and wetter, Icelandic-like environment prevailed. It is possible that future observations by Curiosity will provide evidence for even more warm and wet climates in ancient Gale crater, and thus aid the search for signs of past and present life on Mars.

The simultaneous presence of oxygen and methane in an exoplanet's atmosphere is an especially strong biosignature. New computer simulations show that the atmosphere of a planet orbiting a The **Planetary Science Division**, part of the **Science Mission Directorate**, studies and explores the solar system to better understand its history, composition, and the distribution of life within it. The division also identifies and characterizes objects in the solar system that pose threats to Earth or offer resources for human exploration.

lower mass K-type star, also known as an orange dwarf star, can support an order of magnitude more methane in the presence of oxygen compared to a planet orbiting a G-type star (like the Sun), and that exoplanets orbiting K-type stars may offer a "biosignature advantage" in the search for life elsewhere in the universe. The identification of K-type stars as good targets for future biosignature searches is an important step in narrowing down the billions of potential targets for exoplanet observation.

Performance Goal 1.1.13: Demonstrate progress in improving understanding of the origin and evolution of life on Earth to guide the search for life elsewhere.

2014	2015	2016	2017	2018	2019
Green	Green	Green	Green	Green	Green

FY 2019 Annual Performance Indicator

PS-19-5: As determined by the Planetary Science Advisory Committee (PAC), demon- strate planned progress in improving under- standing of the origin and evolution of life on Earth to guide the search for life elsewhere.	Green
--	-------

FY 2020-2021 Performance Plan

No performance goal after FY 2019. New performance goals for Strategic Objective 1.1 are on page 49.

FY 2019 Performance Progress

The Planetary Science Advisory Committee determined in September 2019 that NASA has remained on track toward achieving this performance goal. Below are examples of the scientific progress reported in FY 2019.

Drawing from lessons learned from previous extraterrestrial life detection efforts, as well as from our current understanding of the evolution of life on Earth, researchers developed the "<u>Ladder of Life</u>. <u>Detection</u>" to guide future identification of indigenous life. The "rungs" of the Ladder represent the features of known life, sorted by their likelihood of indicating extant or historic life. This work is a starting point to provide a high-level, guiding framework for future research on the characteristics of life, what constitutes a biosignature, and the means to measure them.

A recent study proposes that prior to the development of photosynthesis, early life-forms on Earth may have been able to generate metabolic energy from sunlight using a <u>purple-pigmented</u>. <u>molecule</u> called retinal. A number of pigments that absorb light contain the retinal molecule, including one called bacteriorhodopsin, which has been observed in early haloarchaeal life forms. The strong absorption peak of retinal is different from but complementary to that of the green chlorophyll pigment and may create unique spectral The **Planetary Science Division**, part of the **Science Mission Directorate**, studies and explores the solar system to better understand its history, composition, and the distribution of life within it. The division also identifies and characterizes objects in the solar system that pose threats to Earth or offer resources for human exploration.

signatures on exoplanets that could be remotely detected by telescopes. Expanding the categories of surface signatures to include light-harvesting life that use pigments other than chlorophyll is an important step in life-detection efforts.

Performance Goal 1.1.14: Demonstrate progress in identifying and characterizing objects in the solar system that pose threats to Earth or offer resources for human exploration.

2014	2015	2016	2017	2018	2019
Green	Green	Green	Green	Green	Green

FY 2019 Annual Performance Indicators

PS-19-6: As determined by the Planetary Science Advisory Committee (PAC), demon- strate planned progress in identifying and char- acterizing objects in the solar system that pose threats to Earth or offer resources for human exploration.	Green
PS-19-12: Conduct research, involving both U.S. interagency and international cooperation and partnerships, into mitigation techniques and technologies to address the anticipated threat of small body impacts to life on Earth.	Green
PS-19-13: Identify and catalog a cumulative 8,900 of the estimated 25,000 near-Earth aster- oids (NEAs) 140 meters or larger.	Yellow

FY 2020-2021 Performance Plan

No performance goal after FY 2019. New performance goals for Strategic Objective 1.1 are on page 49.

FY 2019 Performance Progress

The Planetary Science Advisory Committee determined in September 2019 that NASA has remained on track toward achieving this performance goal. Below are examples of the scientific progress reported in FY 2019.

Since October 1, 2018, asteroid search teams funded by NASA's <u>Near-Earth Object Observations</u> <u>Program</u> found another six asteroids larger than one kilometer in size and 2,179 asteroids less than one kilometer in size. This brings the total known population of near-Earth asteroids to 20,944 as of September 30, 2019.

The 2018-2019 Antarctic Search for Meteorites (ANSMET) field season recovered 865 meteorites, which are being classified by the Smithsonian Institution. More than a dozen of those found were achondrites, meteorites that have undergone melting and recrystallization to varying degrees The **Planetary Science Division**, part of the **Science Mission Directorate**, studies and explores the solar system to better understand its history, composition, and the distribution of life within it. The division also identifies and characterizes objects in the solar system that pose threats to Earth or offer resources for human exploration.

within their parent bodies. This helps scientists to understand the thermal and collisional history of the asteroid belt, as well as the timing of formation of major planets in the solar system. A total of 471 newly classified meteorites from Antarctica were announced in the spring and summer of 2019, and they have been made available to request for study.

The distinction between cometary and asteroid impact craters on Mars has been historically difficult to determine, but computational simulations and laboratory experiments by researchers have produced additional insight into this problem. The research showed that impacts from comets produce radial, thermal wind streaks due to their higher speed and volatile content and concluded that approximately one percent of the craters on Mars formed in the last two billion years are due to Long-Period cometary impacts. This finding was then extrapolated to the Earth-Moon system, and after including the Jupiter-family and Haley-type comets, the model predicted that a higher percentage than previously thought of all terrestrial impacts could be cometary. While more research is still needed, this study has important implications for understanding both the past impact environment of Mars and future impact hazards for Earth.

Performance Goal 1.1.15: Deliver the Mars 2020 instrument payload for spacecraft integration. (Agency Priority Goal)

_	2014	2013	2010	2017	Green	2017
_						
	2014	2015	2016	2017	2018	2019

FY 2019 Annual Performance Indicator

PS-19-7: Deliver Mars 2020 instrument payload to Assembly, Test, and Launch Operations (ATLO).	Green
--	-------

FY 2020-2021 Performance Plan

No performance goal after FY 2019. New performance goals for Strategic Objective 1.1 are on page 49.

FY 2019 Performance Progress

NASA achieved both the FY 2019 milestone and the FY 2018–2019 agency priority goal for the <u>Mars 2020 mission</u>. The mission is on schedule to launch in summer 2020, sending a rover to Mars to search for habitable conditions and signs of past microbial life.

On July 1, 2019, the instrument payload flight models were delivered to the Jet Propulsion Laboratory in Pasadena, California. By the end of the fiscal year, all of the instruments had been The **Planetary Science Division**, part of the **Science Mission Directorate**, studies and explores the solar system to better understand its history, composition, and the distribution of life within it. The division also identifies and characterizes objects in the solar system that pose threats to Earth or offer resources for human exploration.

integrated into the Mars 2020 rover and testing was completed. Instruments included the SuperCam camera, laser, and spectrometers; the Scanning Habitable Environments with Raman and Luminescence for Organics and Chemicals (SHERLOC) science instrument; the Planetary Instrument for X-ray Lithochemistry (PIXL); and a percussive drill and coring mechanism.

During the fiscal year, Mars 2020 also received other critical components. In June, engineers attached the <u>remote sensing mast</u>. The mast will provide a high perch for the several instruments, including SuperCam. The rover's suspension and wheels (watch a <u>video</u>), as well as a seven-foot robotic arm (watch a <u>video</u>), also were added in June. In late August, the twin-rotor, solar-powered Mars Helicopter was attached to the belly of the rover.



Engineers at the Jet Propulsion Laboratory attach the bit carousel, which lies at the heart of the Mars 2020's Sample Caching System, to the front end of the rover on August 5, 2019. The carousel contains the tools that the coring drill will use to sample the Martian surface and is the gateway through which the samples will enter the rover for assessment and processing. Photo credit: NASA/JPL-Caltech

Performance Goal 1.1.16: By December 2021, launch at least two missions in support of Planetary Science.

2014	2015	2016	2017	2018	2019
Green	Green	Green	Green	Green	Green

FY 2019 Annual Performance Indicators

PS-19-8: Complete Europa Clipper Key Decision Point (KDP)-C.	Green
PS-19-9: Complete New Frontiers 4 down-select.	Green
PS-19-10: Complete the Lucy mission Key Decision Point (KDP)-C.	Green
PS-19-11: Complete the Psyche mission Preliminary Design Review (PDR).	Green
PS-19-14: Complete the Double Asteroid Redirection Test (DART) Preliminary Design Review (PDR).	Green
PS-19-15: Conduct close-orbit global map- ping for sample site identification and evalu- ation for the Origins, Spectral Interpretation, Resource Identification, and Security-Regolith Explorer (OSIRIS-REx) mission asteroid sample collection.	Green

FY 2020-2021 Performance Plan

No performance goal after FY 2019. New performance goals for Strategic Objective 1.1 are on page 49.

FY 2019 Performance Progress

NASA remained on track to achieve this performance goal by December 2021 by achieving six FY 2019 milestones and moving those missions closer to launch.

In October 2018, NASA completed the Key Decision Point-C review for the <u>Lucy mission</u>, which will be the first mission to fly by six of Jupiter's Trojan asteroids. This major review establishes the baseline for the mission, including the design of the spacecraft, the science to be conducted, the schedule, and the estimated cost for building, testing, and operating the mission. The <u>Europa Clipper mission</u>, which will orbit Jupiter's icy moon, Europa, passed its Key Decision Point-C reviews in July and August 2019.

In March 2019, NASA completed the Preliminary Design Review for the Psyche mission, which will

The **Planetary Science Division**, part of the **Science Mission Directorate**, studies and explores the solar system to better understand its history, composition, and the distribution of life within it. The division also identifies and characterizes objects in the solar system that pose threats to Earth or offer resources for human exploration.

orbit a unique metal asteroid known as 16 Psyche. The Preliminary Design Review assesses whether the preliminary design and plans meet all requirements for the mission with acceptable risk and within the planned cost and schedule. This was the last major review before Key Decision Point-C in May 2019, which the Psyche mission also successfully completed. In June, NASA completed the Critical Design Review for the DART mission, which will test technologies to prevent an asteroid from impacting Earth. This review demonstrates that the mission's design is ready to proceed to fabrication, assembly, integration, and test. In June, NASA selected Dragonfly to be the next New Frontiers program mission. Dragonfly will use a multi-rotor vehicle to explore Saturn's icy moon, Titan.



The <u>OSIRIS-REx</u> mission, shown here in an artist's concept of the spacecraft entering orbit around asteroid Bennu, performed <u>close-orbit global mapping</u> of Bennu in 2019. During these orbits, the spacecraft gathered images and lidar data to help scientists model the shape and spin of the asteroid, to better understand particles being ejected from its surface, and to assess potential sample sites. With this data, the mission team was able to select primary and backup sample sites in December 2019. Image credit: U. of Arizona

Performance Goal 1.1.17: Demonstrate progress in advancing the understanding of changes in Earth's radiation balance, air quality, and the ozone layer that result from changes in atmospheric composition.

2014	2015	2016	2017	2018	2019
Green	Green	Green	Green	Green	Green

FY 2019 Annual Performance Indicators

ES-19-1: As determined by the Earth Science Advisory Committee (ESAC), demonstrate planned progress in advancing the understanding of changes in Earth's radiation balance, air quality, and the ozone layer that result from changes in atmospheric composition.

FY 2020-2021 Performance Plan

No performance goal after FY 2019. New performance goals for Strategic Objective 1.1 are on page 49.

FY 2019 Performance Progress

The Earth Science Advisory Committee determined in November 2019 that NASA remained on track to achieve this performance goal. Below are examples of the progress reported in FY 2019.

A comprehensive analysis of carbon dioxide emissions in Boston and surrounding regions established the template for monitoring and measuring fossil fuel emission from large urbanized areas by combining extensive data from sensors on the ground, in aircraft, and from satellites with inverse modeling. It introduced new "big-data" approaches to determine actual emissions in an urban area, including spatial and temporal distributions. The analysis lays the groundwork for <u>Orbiting</u> <u>Carbon Observatory (OCO)-3</u> measurements of urban emissions.

A recent report estimated the number of asthma emergency room visits and new onset asthma cases globally attributable to fine particulate matter, ozone, and nitrogen dioxide concentrations. Estimates of global 2015 surface nitrogen dioxide were derived from <u>Aura satellite</u> observations and the Goddard Space Flight Center's chemiThe **Earth Science Division**, part of NASA's **Science Mission Directorate**, delivers the technology, expertise, and global observations that help researchers map the connections between Earth's vital processes and the effects of ongoing natural and human-caused changes.

cal transport model. The authors estimated that between 9 and 23 million asthma emergency room visits globally in 2015 were attributable to ozone and between 5 and 10 million were attributable to particulate matter.

A study combined satellite-based emissions of sulfur dioxide for large sources with a bottom-up inventory derived from reported fossil fuel combustion for smaller sources to construct a new "merged" inventory. This new merged emission database can be used on its own to capture the spatial and temporal variations in sulfur dioxide emissions and to support climate and air quality modeling.

Performance Goal 1.1.18: Demonstrate progress in improving the capability to predict weather and extreme weather events.

2014	2015	2016	2017	2018	2019
Green	Green	Green	Green	Green	Green

FY 2019 Annual Performance Indicators

ES-19-2: As determined by the Earth Science Advisory Committee (ESAC), demonstrate planned progress in improving the capability to predict weather and extreme weather events.	Green
---	-------

FY 2020-2021 Performance Plan

No performance goal after FY 2019. New performance goals for Strategic Objective 1.1 are on page 49.

FY 2019 Performance Progress

The Earth Science Advisory Committee determined in November 2019 that NASA remained on track to achieve this performance goal. Below are examples of the progress reported in FY 2019.

The international <u>Global Precipitation Measurement</u> (<u>GPM</u>) satellite mission, which completed five years on orbit in February 2019, has become the main source of precipitation data since the end of NASA's <u>Tropical Rainfall Measuring Mission</u> (<u>TRMM</u>) in 2015. Researchers evaluated the performance of six commonly used precipitation products, including the Integrated Multi-satellite Retrievals for GPM (IMERG) and TRMM products, in several heavy-rain-producing atmospheric river events in California in January and February 2017. They found that IMERG correlated best with rain gauge observations for both the detection and quantification of precipitation.

A recent study assessed the impact of assimilating GPM Microwave Imager (GMI) clear-sky radiance on the track and intensity forecasts of two Atlantic hurricanes during the 2015 and 2016 hurricane seasons using the Hurricane Weather Research and Forecasting (HWRF) model. Resulting data show that assimilating GMI clear-sky radiance, when it does not overlap with overpasses of other microwave sounders, can improve forecasts of both temperature, humidity, geopotential height, and wind field, which in turn lead to a more realistic

The **Earth Science Division**, part of NASA's **Science Mission Directorate**, delivers the technology, expertise, and global observations that help researchers map the connections between Earth's vital processes and the effects of ongoing natural and human-caused changes.

hurricane inner-core structure and better forecasts of the hurricane path.

NASA's Short-term Prediction Research and Transition (SPoRT) Center, which seeks to improve short-term regional weather forecasts by transitioning observations and capabilities to the operational weather community, has incorporated retrieved soil moisture observations from NASA's Soil Moisture Active/Passive (SMAP) mission into an offline version of the NASA Land Information System (LIS). They continue to tune the model to improve impacts. The SPoRT team also began developing an Alaska-based scheme to understand soil moisture variability during the wildfire season to aid the Alaska Fire Service and their partners.

Performance Goal 1.1.19: Demonstrate progress in detecting and predicting changes in Earth's ecosystems and biogeochemical cycles, including land cover, biodiversity, and the global carbon cycle.

2014	2015	2016	2017	2018	2019
Green	Green	Green	Green	Green	Green

FY 2019 Annual Performance Indicators

ES-19-3: As determined by the Earth Science Advisory Committee (ESAC), demonstrate planned progress in detecting and predicting changes in Earth's ecosystems and biogeochemical cycles, including land cover, biodiversity, and the global carbon cycle.

FY 2020-2021 Performance Plan

No performance goal after FY 2019. New performance goals for Strategic Objective 1.1 are on page 49.

FY 2019 Performance Progress

The Earth Science Advisory Committee determined in November 2019 that NASA remained on track to achieve this performance goal. Below are examples of the progress reported in FY 2019.

Researchers used airborne lidar data to map forest aboveground biomass at high spatial resolution over Maryland, Pennsylvania, and Delaware (with a total area of 157,865 square kilometers) by linking airborne lidar and field data with machine learning algorithms. The lidar-derived biomass maps provided an estimate of total aboveground biomass (approximately 680 teragrams of carbon) over this region. These data were integrated into an ecological modeling framework to estimate the carbon sequestration potential (the ability to remove carbon from the atmosphere and store it) across the state of Maryland. They estimated the forest above-ground carbon sequestration potential of Maryland to be 204.1 teragrams of carbon, nearly double the current stock in the state. The time needed to reach this potential was estimated to be 228 years, with 50 percent of the gap being realized in 80 years. These results imply a large statewide potential for future carbon sequestration from afforestation and reforestation activities in Maryland.

The **Earth Science Division**, part of NASA's **Science Mission Directorate**, delivers the technology, expertise, and global observations that help researchers map the connections between Earth's vital processes and the effects of ongoing natural and human-caused changes.

Researchers used tree cover information from Landsat and the Moderate Resolution Imaging Spectroradiometer (MODIS), as well as topography from the Shuttle Radar Topography Mission (SRTM), to model the distribution and vulnerability of more than 19,000 species of amphibians, mammals, and birds across the globe. These relationships enabled prediction of future extinction risk using a range of land-use change scenarios derived from the Shared Socioeconomic Pathways and Representative Concentration Pathways scenarios to the year 2070. Substantial declines in suitable habitat were identified for species worldwide, with approximately 1,700 species expected to become imperiled due to land-use change alone.

Performance Goal 1.1.20: Demonstrate progress in enabling better assessment and management of water quality and quantity to accurately predict how the global water cycle evolves in response to climate change.

2014	2015	2016	2017	2018	2019
Green	Green	Green	Green	Green	Green

FY 2019 Annual Performance Indicators

ES-19-4: As determined by the Earth Science Advisory Committee (ESAC), demonstrate planned progress in enabling better assessment and management of water quality and quantity to accurately predict how the global water cycle evolves in response to climate change.

FY 2020-2021 Performance Plan

No performance goal after FY 2019. New performance goals for Strategic Objective 1.1 are on page 49.

FY 2019 Performance Progress

The Earth Science Advisory Committee determined in November 2019 that NASA remained on track to achieve this performance goal. Below are examples of the progress reported in FY 2019.

Data from the <u>Gravity Recovery and Climate</u> Experiment (<u>GRACE</u>) mission has been unveiling Earth's changing freshwater landscape, which has implications for food security. Global estimates of GRACE trends suggest increasing water storage in high and low latitudes, with decreased storage in mid-latitudes. Of the world's 37 largest aquifer systems, 13 were found to be suffering critical depletion during the GRACE observational period, with many linked to anthropogenic activities. Additionally, the integration of GRACE total water storage data within a land-data assimilation system has enabled improvement in the accuracy of drought tools, such as the U.S. Drought Monitor.

Convective clouds produce a significant proportion of the global precipitation and play an important role in the energy and water cycles. Using observational evidence from <u>CloudSat</u> and <u>Cloud-Aerosol Lidar and Infrared Pathfinder</u> <u>Satellite Observation (CALIPSO) mission, researchers showed that aerosols can inhibit or invigorate</u> convection, depending on aerosol type and conThe **Earth Science Division**, part of NASA's **Science Mission Directorate**, delivers the technology, expertise, and global observations that help researchers map the connections between Earth's vital processes and the effects of ongoing natural and human-caused changes.

centration. On average, elevated smoke aerosol tends to suppress convection and results in lower cloud altitudes than clean clouds. In a light smoke environment, aerosols suppress deep convection, producing lower cloud altitudes. If there is a lot of smoke, shallow convection can be totally shut down, but subsequent deep convection can become even stronger due to the unconsumed convective available potential energy, or CAPE. The reverse is true for aerosols from human-made pollution, in which lightly polluted air invigorates convection and promotes higher cloud altitudes. Dust aerosol effects differ from place to place in South America, Central Africa, and Southeast Asia.

Performance Goal 1.1.21: Demonstrate progress in improving the ability to predict climate changes by better understanding the roles and interactions of the ocean, atmosphere, land, and ice in the climate system.

2014	2015	2016	2017	2018	2019
Green	Green	Green	Green	Green	Green

FY 2019 Annual Performance Indicators

ES-19-5: As determined by the Earth Science Advisory Committee (ESAC), demonstrate planned progress in improving the ability to predict climate changes by better understanding the roles and interactions of the ocean, atmosphere, land, and ice in the climate system.

FY 2020-2021 Performance Plan

No performance goal after FY 2019. New performance goals for Strategic Objective 1.1 are on page 49.

FY 2019 Performance Progress

The Earth Science Advisory Committee determined in November 2019 that NASA remained on track to achieve this performance goal. Below are examples of the progress reported in FY 2019.

Scientists analyzed a "marine heatwave" between 2013 and 2015 over the northeast Pacific Ocean, characterized by the highest surface temperatures ever recorded in a swath from near the Gulf of Alaska to off the coast of Baja California. Satellite data show that the heatwave was associated with a record decrease in the typically high cloudiness over an area of the Pacific off Baja California that is roughly half the size of the contiguous United States. Such a deficit in cloud cover coincided with a large increase in the amount of sunlight absorbed by the ocean surface, resulting in extremely warm temperatures.

Researchers extended the Arctic sea ice thickness, volume, and multiyear ice records by comparing the pre-satellite submarine data from 1958–1976 to the recent Cryosat-2 measurements from 2011–2018. The results show that sea ice thickness at the end of the melt season decreased by 66 percent over the six-decade period. Between 1999 and 2017, multiyear ice cover has decreased by 50 percent and now covers less The **Earth Science Division**, part of NASA's **Science Mission Directorate**, delivers the technology, expertise, and global observations that help researchers map the connections between Earth's vital processes and the effects of ongoing natural and human-caused changes.

than one third of the Arctic Ocean. Another study highlighted the dramatic reversal in Antarctic sea ice extent trends seen from 2014 to 2017. Previous to 2014, Antarctic sea ice extent had substantial interannual variability and overall small positive trend. From 2014 to 2017, Antarctic sea ice extent decreased to record low values and a minimum was reached in 2017. The rate of change during the four-year period exceeds the rate of change in any other four-year period from 1978 to 2018 in either the Arctic or the Southern Ocean.

Performance Goal 1.1.22: Demonstrate progress in characterizing the dynamics of Earth's surface and interior, improving the capability to assess and respond to natural hazards and extreme events.

2014	2015	2016	2017	2018	2019
Green	Green	Green	Green	Green	Green

FY 2019 Annual Performance Indicators

ES-19-6: As determined by the Earth Science Advisory Committee (ESAC), demonstrate planned progress in characterizing the dynamics of Earth's surface and interior, improving the capability to assess and respond to natural hazards and extreme events.

FY 2020-2021 Performance Plan

No performance goal after FY 2019. New performance goals for Strategic Objective 1.1 are on page 49.

FY 2019 Performance Progress

The Earth Science Advisory Committee determined in November 2019 that NASA remained on track to achieve this performance goal. Below are examples of the progress reported in FY 2019.

A study integrated satellite-detections of ground deformation, sulfur dioxide emissions, and thermal features, of which each contributed unique detections, validating a multi-sensor approach. The study found that most volcanic eruptions in the past few decades were measurable from satellites, and those not detected were associated with low volcano explosivity index eruptions and occurred in the earlier decades of remote sensing (pre-2000) when detection thresholds were high.

Researchers used interferometric synthetic aperture radar, or InSAR (a radar technique used to map ground deformation) and a simple hydrological model to characterize eight years of stable sliding of the Mud Creek landslide in California prior to its rapid acceleration and catastrophic failure on May 20, 2017. Their results suggest a large increase in pore-fluid pressure (the pressure created by groundwater held in the tiny pores in rock or between particles of soil) occurred during a shift from historic drought to record rainfall that triggered a large increase in velocity and drove The Earth Science Division, part of NASA's Science Mission Directorate, delivers the technology, expertise, and global observations that help researchers map the connections between Earth's vital processes and the effects of ongoing natural and human-caused changes.

slip localization, overcoming the stabilizing mechanisms that had previously prevented landslides.

Following the magnitude 8.1 Samoa–Tonga earthquake in September 2009, investigators used Gravity Recovery and Climate Experiment (GRACE) mission and Global Positioning System (GPS) data to detect large-scale gravity increases and ongoing subsidence (8–16 millimeters a year). The greatest post-seismic subsidence was observed for American Samoa, resulting in a relative sea level rise rate about five times faster than the global average sea level rise, which was 3.4 millimeters per year.

Performance Goal 1.1.23: Further the use of Earth system science research to inform decisions and provide benefits to society.

2014	2015	2016	2017	2018	2019
Green	Green	Green	Green	Green	Green

FY 2019 Annual Performance Indicators

ES-19-7: Advance at least 40 percent of Earth science applications projects one Applications Readiness Level.	Green
ES-19-8: Maintain a high level of customer sat- isfaction, as measured by exceeding the most recently available Federal Government average rating of the American Customer Satisfaction Index.	Green

FY 2020-2021 Performance Plan

No performance goal after FY 2019. New performance goals for Strategic Objective 1.1 are on page 49.

FY 2019 Performance Progress

NASA remained on track to achieve this performance goal. Advanced uses of NASA data made possible by Earth Science applications projects improved decisions, economic growth, and quality of life. Below are examples of the progress reported in FY 2019.

- RTI International and partners have assimilated <u>Global Precipitation Measurement</u> (<u>GPM</u>) mission and other satellite data to deploy and operationalize a forecast system, which provides improved water supply forecasts for the Colorado River basin for better decision-making.
- Through NASA support of U.S. humanitarian interests, Kenya's Crop Insurance Program used Landsat-based crop masks to expand their coverage, enhancing economic resilience of affected farmers and reducing costs 70 percent.
- The <u>Sargassum Watch System</u> uses data from <u>Landsat</u> and Moderate Resolution Imaging Spectroradiometer, or <u>MODIS</u>, to forecast Sargassum seaweed blooms, which can grow to form harmful mats hundreds of miles long, for the Caribbean. The investment

The **Applied Science Program**, part of NASA's **Science Mission Directorate**, enables uses of NASA Earth science data in organizations' policy, business, and management decisions.

industry is using Sargassum Watch System to forecast demand in hotels and flights.

- The State of Missouri used flood products derived from MODIS, Landsat, and other satellites to survey the extent and crop damage caused by the 2019 Midwest floods.
- The Federal Emergency Management Agency, the U.S. National Guard, South Carolina, and others used NASA data for <u>situational</u> <u>awareness</u> during Hurricane Dorian, and satellite-based <u>damage and flood-proxy</u> <u>maps</u> supported the deployment of rapid damage assessment teams in the Bahamas.
- South Dakota's Department of Health operationalized a previously-piloted, satellite-enhanced West Nile Virus model, which provides weekly forecasts at the county level and seasonal risk forecasts by assimilating data from MODIS and the North American Land Data Assimilation System. Watch a <u>video</u> on South Dakota's use of NASA satellites to forecast the risk of West Nile.

NASA conducted 66 trainings on uses of its Earth observations, with over 17,000 instances of participation from over 150 countries and all 50 U.S. states.

Performance Goal 1.1.24: By December 2021, launch three missions in support of Earth Science.

2014	2015	2016	2017	2018	2019
Green	Green	Yellow	Yellow	Green	Green

FY 2019 Annual Performance Indicators

ES-19-9: Complete Surface Water and Ocean Topography (SWOT) Ka-band Radar Interferometer (KaRIn) Integration and Test (I&T) Readiness Review.	Green
ES-19-10: Complete NASA-Indian Space Research Organisation (ISRO) Synthetic Aperture Radar (NISAR) Critical Design Review (CDR).	Green
ES-19-11: Complete Earth Venture Instrument (EVI)-5 evaluation panel.	Green
ES-19-12: Complete Landsat 9 Thermal Infrared Sensor (TIRS)-2 instrument Pre-Ship Review (PSR).	Green
ES-19-13: Complete Sentinel-6 Pre-Ship Review (PSR)-A.	Green

FY 2020-2021 Performance Plan

No performance goal after FY 2019. New performance goals for Strategic Objective 1.1 are on page 49.

FY 2019 Performance Progress

NASA remained on track to achieve this performance goal by completing all of the FY 2019 annual performance indicators.

The <u>NISAR</u> Critical Design Review was completed in October 2018. NISAR will study Earth's complex movements—solid Earth, ice masses, and ecosystems—to address questions related to global environmental change.

In December 2018, the Integration and Test Readiness Review was completed for the KaRIn instrument payload for NASA's <u>SWOT spacecraft</u>. SWOT will make the first global survey of Earth's surface water, observe the oceans' surface topographies, and measure how bodies of water change over time. The CDR for NISAR was completed in October 2018.

In March 2019, the Pre-Ship Review was completed for instruments for <u>Sentinel-6A</u>, one of the The **Earth Science Division**, part of NASA's **Science Mission Directorate**, delivers the technology, expertise, and global observations that help researchers map the connections between Earth's vital processes and the effects of ongoing natural and human-caused changes.

two identical satellites being developed through a partnership between NASA, the European Agency, and the European Organisation for the Exploitation of Meteorological Satellites. The instruments were sent to Germany for integration into the satellite in August. Sentinel-6A is scheduled for launch in November 2020 and Sentinel-6B will launch approximately five years later.

The TIRS-2 instrument passed its Pre-Ship Review in August, and it was shipped from the Northrop Grumman facility in Arizona to NASA's Goddard Space Flight Center in Maryland later in the month so it could be integrated in the Landsat 9 satellite. Landsat 9 is a continuation of the global land-surface observation satellites.

NASA completed the EVI-5 evaluation panel in April 2019 by selecting the <u>Geosynchronous</u> Littoral Imaging and Monitoring Radiometer.



Engineers at the Goddard Space Flight Center prepare the TIRS-2 instrument for integration with Landsat 9 in August 2019. TIRS-2 will measure surface temperatures on Earth from the Landsat 9 satellite. Photo credit: NASA

FY 2020-2021 Performance Plan: New Performance Goals

1.1.1: Demonstrate progress in exploring and advancing understanding of the physical processes and connections of the Sun, space, and planetary environments throughout the solar system.

NASA portfolio assessment guided by an annual external expert review determination of contributing programs, missions, and research

Fiscal Year	2020	2021
Target	Significant progress demonstrated	Significant progress demonstrated

1.1.2: Demonstrate progress in exploring and probing the origin, evolution, and destiny of the galaxies, stars, and planets that make up the universe.

NASA portfolio assessment guided by an annual external expert review determination of contributing programs, missions, and research

Fiscal Year	2020	2021
Target	Significant progress demonstrated	Significant progress demonstrated

1.1.3: Demonstrate progress in exploring, observing, and understanding objects in the solar system in order to understand how they formed, operate, interact, and evolve.

NASA portfolio assessment guided by an annual external expert review determination of contributing programs, missions, and research

Fiscal Year	2020	2021
Target	Significant progress demonstrated	Significant progress demonstrated

1.1.4: Demonstrate progress in discovering and studying planets around other stars.

NASA portfolio assessment guided by an annual external expert review determination of contributing programs, missions, and research

Fiscal Year	2020	2021
Target	Significant progress demonstrated	Significant progress demonstrated

Areas for external review panel determination in FY 2020

1. Annual external expert review determination of programs, missions, and published, peer-reviewed research contributing to Performance Goal 1.1.4.

Areas for external review panel determination in FY 2021

- 1. Annual external expert review determination of programs, missions, and published, peer-reviewed research contributing to Performance Goal 1.1.4.
- 2. Complete Transiting Exoplanet Survey Satellite (TESS) mission success criteria.

1.1.5: Demonstrate progress in improving understanding of the origin and evolution of life on Earth to guide the search for life elsewhere, exploring and finding locations where life could have existed or could exist today, and exploring whether planets around other stars could harbor life.

NASA portfolio assessment guided by an annual external expert review determination of contributing programs, missions, and research

Fiscal Year	2020	2021
Target	Significant progress demonstrated	Significant progress demonstrated

1.1.6: Demonstrate progress in developing the capability to detect and knowledge to predict extreme conditions in space to protect life and society and to safeguard human and robotic explorers beyond Earth.

NASA portfolio assessment guided by an annual external expert review determination of contributing programs, missions, and research

Fiscal Year	2020	2021
Target	Significant progress demonstrated	Significant progress demonstrated

Areas for external review panel determination in FY 2020

- 1 Annual external expert review determination of programs, missions, and published, peer-reviewed research contributing to Performance Goal 1.1.6.
- 2 External expert review panel determination indicating whether expectations for research program have been fully met or exceeded in advancing scientific understanding of background solar wind, solar wind structures, and coronal mass ejections, which can be integrated into key models used to predict the arrival time and impact of space storms at Earth.

Areas for external review panel determination in FY 2021

1. Annual external expert review determination of programs, missions, and published, peer-reviewed research contributing to Performance Goal 1.1.6.

2. External expert review panel determination indicating whether expectations for research program have been fully met or exceeded in advancing scientific understanding of background solar wind, solar wind structures, and coronal mass ejections, which can be integrated into key models used to predict the arrival time and impact of space storms at Earth.

1.1.7: Demonstrate progress in identifying, characterizing, and predicting objects in the solar system that pose threats to Earth or offer resources for human exploration.

NASA portfolio assessment guided by an annual external expert review determination of contributing programs, missions, and research

Fiscal Year	2020	2021
Target	Significant progress demonstrated	Significant progress demonstrated

Areas contributing to performance goal in FY 2020

- 1. Annual external expert review of programs, missions, and published, peer-reviewed research contributing to Performance Goal 1.1.7.
- 2. Identify and catalogue 9500 near-Earth asteroids that are 140 meters in diameter or larger.

Areas contributing to performance goal in FY 2021

- 1. Annual external expert review of programs, missions, and published, peer-reviewed research contributing to Performance Goal 1.1.7.
- 2. Identify and catalogue near-Earth asteroids that are 140 meters in diameter or larger.

1.1.8: Demonstrate progress in characterizing the behavior of the Earth system, including its various components and the naturally-occurring and humaninduced forcings that act upon it.

NASA portfolio assessment guided by an annual external expert review determination of contributing programs, missions, and research

Fiscal Year	2020	2021
Target	Significant progress demonstrated	Significant progress demonstrated

Areas contributing to performance goal in FY 2020

- 1. Annual external expert review of programs, missions, and published, peer-reviewed research contributing to Performance Goal 1.1.8.
- 2. Complete the mission success criteria for Ice, Cloud and land Elevation Satellite (ICESat)-2.

Areas contributing to performance goal in FY 2021

1. Annual external expert review of programs, missions, and published, peer-reviewed research contributing to Performance Goal 1.1.8.

2. Complete Gravity Recovery and Climate Experiment Follow-On (GRACE-FO) mission success criteria.

1.1.9: Demonstrate progress in enhancing understanding of the interacting processes that control the behavior of Earth system, and in utilizing the enhanced knowledge to improve predictive capability.

NASA portfolio assessment guided by an annual external expert review determination of contributing programs, missions, and research

Fiscal Year	2020	2021
Target	Significant progress demonstrated	Significant progress demonstrated

Areas for external review panel determination in FY 2020

- 1. Annual external expert review of programs, missions, and published, peer-reviewed research contributing to Performance Goal 1.1.9.
- 2. 40% of Earth science applications projects advance one Applications Readiness Level (ARL) with 3 projects advance to ARL 8 or 9.
- Customer satisfaction rating for the Earth Observing System Data and Information System (EOSDIS) exceeds the most recently available Federal Government average rating of the American Customer Satisfaction Index.

Areas for external review panel determination in FY 2021

- 1. Annual external expert review of programs, missions, and published, peer-reviewed research contributing to Performance Goal 1.1.9.
- 2. 40% of Earth science applications projects advance one Applications Readiness Level (ARL) with 3 projects advance to ARL 8 or 9.
- Customer satisfaction rating for the Earth Observing System Data and Information System (EOSDIS) exceeds the most recently available Federal Government average rating of the American Customer Satisfaction Index.

1.1.10: Achieve critical milestones of Science Mission Directorate major projects.

Number of critical milestones completed

Fiscal Year	2020	2021
Target	12	12

List of major projects critical milestones FY 2020

- 1. Complete Interstellar Mapping and Acceleration Probe (IMAP) Key Decision Point (KDP)-B review.
- Complete the 2016 Medium Explorer (SPHEREx) Announcement of Opportunity Key Decision Point (KDP)-C review.
- 3. Complete the Europa Clipper mission Critical Design Review (CDR).

- Complete the Lucy mission Critical Design Review (CDR).
- 5. Launch the Mars 2020 mission.
- 6. Complete the Psyche mission Critical Design Review (CDR).
- 7. Complete the Double Asteroid Redirection Test (DART) mission Key Decision Point (KDP)-D review.
- 8. Award the second Commercial Lunar Payload Services (CLPS) mission task order.
- 9. Complete the Landsat 9 Key Decision Point (KDP)-D review.
- 10. Complete the Sentinel-6A satellite Flight Acceptance Review.
- 11. Complete the Surface Water and Ocean Topography (SWOT) System Integration Review (SIR).
- 12. Complete the NASA-Indian Space Research Organization (ISRO) Synthetic Aperture Radar (NISAR) System Integration Review (SIR).

List of major projects critical milestones FY 2021

- 1. Launch Sentinel-6A.
- 2. Launch Landsat 9.
- Initiate Surface Water and Ocean Topography (SWOT) mission Observatory Integration and Testing (I&T).
- 4. Land the Mars 2020 rover in the Jezero Crater, complete checkout, and begin surface operations.
- 5. Complete the Mars Sample Return mission Key Decision Point (KDP)-A.
- 6. Complete the Double Asteroid Redirection Test (DART) mission Pre-Ship Review (PSR).
- 7. Complete the Europa Clipper mission System Integration Review (SIR).
- 8. Complete the Psyche mission System Integration Review (SIR).
- 9. Complete the Lucy mission Pre-Environmental Review (PER).
- 10. Complete one Dragonfly mission instrument Preliminary Design Review (PDR).
- 11. Complete the Interstellar Mapping and Acceleration Probe (IMAP) Preliminary Design Review (PDR).
- Complete the Spectro-Photometer for the History of the Universe, Epoch of Reionization and Ices Explorer (SPHEREx) Critical Design Review (CDR).

Strategic Objective 1.2: Understand the responses of physical and biological systems to spaceflight.

LEAD OFFICE

Human Exploration and Operations Mission Directorate (HEOMD)

GOAL LEADER

Altonell (Toni) Mumford, Deputy Associate Administrator for Policy and Plans, HEOMD

	Buc	dget
	FY	\$M
Actual	2019	\$405.0
Enacted	2020	\$374.9
Requested	2021	\$350.9
	2022	\$342.9
Outra	2023	\$330.9
Outyear	2024	\$331.0
	2025	\$336.1

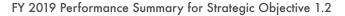
The International Space Station (ISS), conceived and constructed to be a laboratory in space, provides opportunities to understand the role of gravity in physical and biological systems. As a research and technology development facility, the ISS provides the capability for human-tended, long-duration space-based research, which is critical to the research and development of technologies supporting Artemis and future deep space exploration. ISS research also supports investigations in human physiology and biotechnology. As NASA's only current long-duration, crewed orbital testbed, the ISS is used by researchers to study the effects of long-duration exposure to the space environment on the crew and devise and test countermeasures to offset health risks. NASA's strategy for prioritizing and enabling fundamental physical and biological systems research is guided by several studies released by the National Academies' over the past two decades, including the 2011 decadal survey.

In spring 2019, NASA determined that it was showing noteworthy progress in its efforts to achieve this strategic objective. NASA had a clear strategy to build a research program that enables current and future space exploration, based on recommendations in the decadal survey. NASA selected four investigations to launch on <u>Artemis 1</u> that will examine the biological consequences of exposure to the deep space environment. The results of these investigations will help define priorities for mid-decade space biology research on the Gateway and lunar surface.

Above: NASA astronaut Christina Koch uses the ISS Life Sciences Glovebox to conduct research for the Kidney Cells investigation, which is seeking innovative treatments for kidney stones, osteoporosis, and toxic chemical exposures, in May 2019. Photo credit: NASA

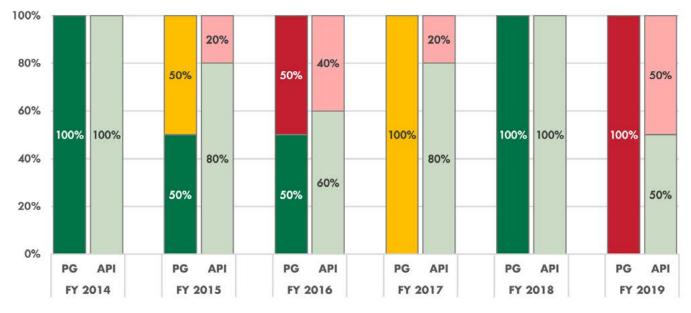
NASA conducted a broad range of research in its Path to Risk Reduction agenda. This included delivering the Advanced Twin Lifting and Aerobic System Breadboard and by pursuing groundbased analog studies on behavioral health, team dynamics, and microgravity deconditioning. Recent research progress has established a ground-based model for Spaceflight Associated Neuro-ocular Syndrome, the chronic decrement in vision that has been observed in approximately a third of male astronauts.

NASA began working on a collaboration with the U.S. Department of Agriculture to conduct agricultural research on food production in controlled environments in space and on Earth. NASA signed agreements with the Department of Health and Human Services and the Food and Drug Administration to enable ground-based research and exchange data that enable exploration. The Agency also signed an agreement with the Mayo Clinic to enable a flight experiment, and an agreement with the German Aerospace Center, DLR, is enabling cutting-edge cold atom research on the ISS. Agreements made with the Center for the Advancement of Science in Space (CASIS), which manages the ISS National Laboratory, and Roscosmos provided ISS crew time for physical and biological systems investigations.





Summary of Performance for PGs and APIs Contributing to Strategic Objective 1.2, FY 2014-2019



Note: FY 2018 and FY 2019 contribute to Strategic Objective 1.2, as established by the NASA 2018 Strategic Plan. For FY 2014 through FY 2017, individual PGs and APIs were assigned to a strategic objective based on contributing work.

Performance Goal 1.2.1: Conduct basic and applied biological and physical research to advance and sustain U.S. scientific expertise.

2014	2015	2016	2017	2018	2019
Green	Yellow	Red	Yellow	Green	Red

FY 2019 Annual Performance Indicators

ISS-19-1: Through the Center for Advancement of Science in Space (CASIS) cooperative agree- ment, meet the goals identified in the annual performance plan to completely use the 50 per- cent National Laboratory allocation; and develop and execute the sponsored research.	Green
ISS-19-2: Conduct experiments across the range of space biology, including research on rodents, an investigation in cell biology, and an inves- tigation on the microbiome of the International Space Station (ISS), to sustain progress in a balanced research portfolio.	Red
ISS-19-3: Complete the temperature-controlled series of investigations on self-assembling and self-organizaing particles in the Advanced Colloids Experiment (ACE) facility, hold suc- cessful Pre-Ship Reviews (PSRs) for the Solid Fuel Ignition and Extinction (SoFIE) facility and the Flow Boiling and Condensation Experiment instrument, and enter experiment operations with the Cold Atom Laboratory facility.	Red
ISS-19-4: Enable the production of 500 peer-re- viewed publications from spaceflight and ground projects in human research, space biolo- gy, and physical sciences.	Green

FY 2020-2021 Performance Plan

No performance goal after FY 2019. A new performance goal for Strategic Objective 1.2 is on page 55.

FY 2019 Performance Progress

NASA did not complete several scheduled ISS experiments as planned during FY 2019 due to numerous on-orbit hardware failures, resulting in a red rating for this performance goal.

NASA delayed rodent research flight investigations while assessing the impact of new housing standards released by the Institutional Animal Care and Use Committee. Other space biology experiments had schedule delays or had to be reflown due to hardware failures for the Advanced Plant Habitat (APH) and the commercial Multi-use Variable-g Space Life and Physical Sciences Research and Applications Division and the Human Research Program work with the International Space Station Division to develop experiments and conduct them aboard the ISS. They are part of NASA's Human Exploration and Operations Mission Directorate.

Platform (MVP). The crew repaired the APH and returned it to service before the end of FY 2019. Contractors continued to troubleshoot MVP into FY 2020.

The Light Microscopy Module in Fluids Integrated Rack (LMM/FIR), the Combustion Integrated Rack (CIR), and the Materials Science Research Rack (MSRR), which support physics research, also had hardware failures that affected the research schedule. The three facilities were returned to service within FY 2019. In addition, development delays moved the Pre-Ship Reviews for SoFIE and the Flow Boiling and Condensation Experiment into FY 2020. The Cold Atom Laboratory, which studies the fundamental laws of nature using ultracold atoms known as Bose-Einstein condensates, successfully completed its first phase of science operations.

During the fiscal year, NASA-supported investigators achieved its other targets for this performance goal, including producing 555 peer-reviewed publications on human research, space biology, and physical sciences.



NASA astronaut Jessica Meir works on components of the Combustion Integrated Rack aboard the ISS on October 24, 2019. Photo credit: NASA

FY 2020-2021 Performance Plan: New Performance Goal

1.2.1: Advance scientific research with the potential to understand the responses of physical and biological systems to spaceflight.

Number of peer reviewed published studies

Fiscal Year	2020	2021
Target	500	500

STRATEGIC GOAL 2

Extend human presence deeper into space and to the Moon for sustainable long-term exploration and utilization.

Tracy Parks, Recovery Operations Integrator for Underway Recovery Test-7, reviews recovery operations with team members in the well deck of the USS John P. Murtha on October 31, 2018. NASA's Exploration Ground Systems and the U.S. Navy used a test version of the Orion crew module, several rigid hull inflatable boats, and support equipment during the test. This was one in a series of tests conducted to verify and validate procedures and hardware that will be used to recover Orion spacecraft after they splash down in the Pacific Ocean following deep space exploration missions. Photo credit: NASA/Kim Shiflett

Explore

Strategic Objective 2.1: Lay the foundation for America to maintain a constant human presence in low Earth orbit enabled by a commercial market.

LEAD OFFICE

Human Exploration and Operations Mission Directorate (HEOMD)

GOAL LEADER

Altonell (Toni) Mumford, Deputy Associate Administrator for Policy and Plans, HEOMD

	Bu	dget
	FY	\$M
Actual	2019	\$1,218.4
Enacted	2020	\$1,186.6
Requested	2021	\$1,139.7
	2022	\$1,148.9
	2023	\$1,111.2
Outyear	2024	\$1,087.7
	2025	\$1,087.9

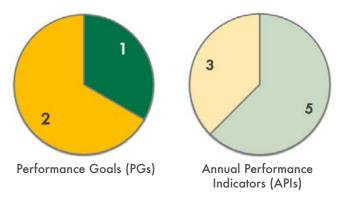
NASA is enabling a space-based low Earth orbit economy by transitioning the International Space Station (ISS) operations and maintenance to commercial and international partners, while continuing to leverage ISS for research and technology development.

NASA is maximizing ISS utilization and throughput, using diverse commercial acquisition strategies, and offering customers research capacity in both space and Earth-similar laboratories. NASA is also working to develop a healthy commercial supplier base for low Earth orbit activities and addressing acquisition policy by looking for ways to eliminate barriers to commercialization. All aspects of crew health are managed as part of this strategic objective, as well, including implementation of a comprehensive health care program for astronauts and the prevention and mitigation of negative, long-term health consequences of space flight.

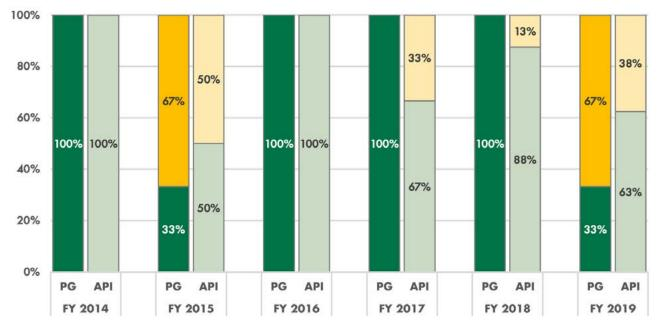
In spring 2019, NASA determined that there was noteworthy progress for this strategic objective. During the review period, NASA and its international and commercial partners kept the ISS supplied with new scientific investigations and cargo on time and as planned. The resupply missions allowed the crew to conduct an average number of research hours per week that exceeded goals.

Above: NASA Astronaut Andrew Morgan replaces older hydrogen-nickel batteries with newer, more powerful lithium-ion batteries on the ISS's Port 6 truss segment on October 11, 2019. The batteries store and distribute power collected from the ISS's basketball courtsized solar arrays directly behind and above Morgan. These kinds of upgrades ensure that the ISS has the power to support the crew, hardware, and experiments. Photo credit: NASA As part of the strategy to transition ISS operations to private industry, NASA solicited input from industry and began developing a policy document on the commercial use of the ISS. NASA also entered into agreements with 12 industry partners to study the commercialization of low Earth orbit. These studies solicited industry's commercialization concepts, business plans, and habitation concepts, whether using ISS or free flying, that would enable a commercial marketplace in low Earth orbit where NASA would be one of many customers.

FY 2019 Performance Summary for Strategic Objective 2.1







Note: FY 2018 and FY 2019 contribute to Strategic Objective 2.1, as established by the NASA 2018 Strategic Plan. For FY 2014 through FY 2017, individual PGs and APIs were assigned to a strategic objective based on contributing work.

Ratings for may not total 100 percent due to rounding.

Performance Goal 2.1.1: Increase the crew time for research and development beyond the three U.S. Orbital Segment crew baseline.

2014	2015	2016	2017	2018	2019
Green	Green	Green	Green	Green	Yellow

FY 2019 Annual Performance Indicators

ISS-19-5: In concert with international partners, maintain a continuous five- or six-crew capabil- ity on the International Space Station (ISS) by coordinating and managing resources, logistics, and operational procedures.	Yellow
ISS-19-6: Maintain the capability to perform at least 40 hours of research per week by coordinating and managing resources, logistics, and research and development procedures.	Green

v capabil-(ISS) by **Yellow**

FY 2020-2021 Performance Plan

No performance goal after FY 2019. New performance goals for Strategic Objective 2.1 are on page 62.

FY 2019 Performance Progress

NASA was slightly below target for this goal due to a Russian Soyuz launch (mission 56S) failure on October 11, 2018. The capsule was transporting the new U.S. and Russian crew members to the ISS. When a malfunction was detected two minutes after liftoff, the capsule jettisoned from the rocket and returned the crew safely to Earth. The ISS was staffed with three crew members, instead of its usual five or six crew members, for approximately two months while the anomaly was investigated. During this time, the ISS crew did not exceed the baseline of spending 35 hours per week on research and development, resulting in a yellow rating for this performance goal. The Soyuz returned to service on December 3 (mission 58S) and restored ISS crew rotation.

Human Space Flight Operations, part of NASA's Human Exploration and Operations Mission Directorate, is responsible for flight crew planning, management, direction, and training.

Performance Goal 2.1.2: Ensure vital assets are ready, available, and appropriately sized to conduct NASA's Mission.

2014	2015	2016	2017	2018	2019
Green	Green	Green	Green	Green	Green

FY 2019 Annual Performance Indicator

SFS-19-1: Ensure the astronaut corps meets all mission-related training requirements and mission-related health standards.	Green
--	-------

FY 2020-2021 Performance Plan

No performance goal after FY 2019. New performance goals for Strategic Objective 2.1 are on page 62.

FY 2019 Performance Progress

NASA's <u>Astronaut Corps</u> ensured that its pool of active astronauts were prepared for missions by completing all planned mission-related training in FY 2019.

Human Space Flight Operations, part of NASA's Human Exploration and Operations Mission Directorate, is responsible for flight crew planning, management, direction, and training.

Performance Goal 2.1.3: Facilitate the commercial development of low Earth orbit (LEO) to transition to a commercial LEO human spaceflight enterprise where NASA is one of many customers.

2014	2015	2016	2017	2018	2019
	None before FY 2018				Yellow

FY 2019 Annual Performance Indicators

ISS-19-8: Deliver the commercial airlock for launch integration on the International Space Station (ISS).	Yellow
ISS-19-10: Award one or more proposals for the commercial use of low Earth orbit (LEO) for ongoing human spaceflight activities.	Yellow
ISS-19-11: Sign agreements with at least 20 new National Laboratory customers during FY 2019.	Green
ISS-19-12: Add at least two new in-orbit com- mercial International Space Station (ISS) facili- ties and/or facility managers during FY 2019.	Green
ISS-19-13: Sign agreements with at least 15 repeat National Laboratory customers during FY 2019.	Green

FY 2020-2021 Performance Plan

No performance goal after FY 2019. New performance goals for Strategic Objective 2.1 are on page 62.

FY 2019 Performance Progress

NASA achieved three of its five annual performance indicators for this performance goal in FY 2019, resulting in a yellow rating for the performance goal. In June 2019, NASA released a report, *NASA's Plan for Commercial LEO Development*, summarizing a five part plan of nearterm actions the Agency is pursuing to encourage the growing commercial space sector, with the long-term goal of being one of many customers in the low Earth orbit marketplace. NASA also achieved the first part of the plan in June by establishing commercial use and pricing policy for the ISS. (Read more about NASA's June releases.)

During the fiscal year, NASA signed agreements with 34 new and 28 repeat ISS National Laboratory customers. The ISS National Laboratory, managed by the Center for Advancement of Science in The International Space Station Division, part of NASA's Human Exploration and Operations Mission Directorate, plans, develops, and manages the capabilities that support the expanding commercial use of the ISS.

Space (CASIS), enables commercial, academic, and non-NASA government users access to the research facilities on the ISS.

Delivery of the commercial airlock to NASA is planned for the third quarter of FY 2020, and NASA will launch the airlock to the ISS during the fourth quarter.



Former NASA Associate Administrator for the Human Exploration and Operations Directorate William Gerstenmaier (left), NASA Chief Financial Officer Jeff DeWit (center), and NASA ISS Deputy Director Robyn Gatens (right) announces the Agency's five-part plan to open the ISS to expanded commercial and marketing activities and private astronaut missions, as well as to enable additional commercial destinations in low Earth orbit, on June 7, 2019, at the Nasdaq MarketSite in New York City. Photo credit: NASA/Bill Ingalls

FY 2020-2021 Performance Plan: New Performance Goals

2.1.1: Initiate technology demonstrations on the International Space Station to advance deep space exploration.

Number of research and technology demonstrations conducted

Fiscal Year	2020	2021
Target	5	5

2.1.2: Enable a robust commercial low Earth orbit economy in which transportation, habitation, and onorbit services are available for purchase by NASA and other customers. (Agency Priority Goal)

Number of milestones met

Fiscal Year	2020	2021
Target	4	4

Development milestones for FY 2020

- Make awards for the port solicitation NextStep 2 Broad Agency Announcement (Appendix I).
- Make awards for the free-flyer solicitation NextStep 2 Broad Agency Announcement (Appendix K).
- 3. Initiate astronaut training for initial private astronaut mission under a reimbursable space act agreement.
- 4. Both commercial crew industry partners complete demonstration missions.

Development milestones for FY 2021

- 1. Execute an outreach and communication campaign to expand pipeline of new entrants into the LEO economy.
- 2. Complete Preliminary Design Review for at least one port solicitation awardee.
- 3. Complete Preliminary Design Review for at least one free-flyer solicitation awardee.
- 4. Commence regular commercial crew operations.

Strategic Objective 2.2: Conduct human exploration in deep space, including to the surface of the Moon.

LEAD OFFICE

Human Exploration and Operations Mission Directorate (HEOMD)

GOAL LEADER

Altonell (Toni) Mumford, Deputy Associate Administrator for Policy and Plans, HEOMD

	Budget			
	FY	\$M		
Actual	2019	\$5,044.8		
Enacted	2020	\$6,017.6		
Requested	2021	\$8,761.7		
	2022	\$10,299.7		
	2023	\$11,605.1		
Outyear	2024	\$10,887.7		
	2025	\$8,962.2		

NASA has announced Artemis, with a goal to return American astronauts to the surface of the Moon. NASA will land the first woman and next man on the Moon by 2024, using innovative technologies to explore more of the lunar surface than ever before. This is a collaborative effort with commercial and international partners and establishes sustainable exploration. NASA will use what was learned on and around the Moon to take the next giant leap—sending astronauts to Mars.

NASA is designing mission capabilities that will support multiple objectives in deep space and enable increasingly complex missions to a range of destinations. These capabilities will form a sustainable architecture comprised of exploration ground systems, a launch system, a deep-space human-rated module, a lunar gateway around the Moon, lunar landers, and a new generation of spacesuits.

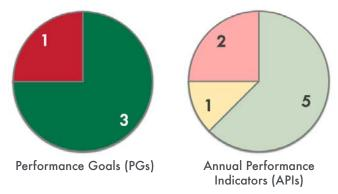
In spring 2019, NASA's 2019 Strategic Review determined that, overall, this was a focus area for improvement. While NASA made significant progress in developing future lunar and deep space systems, at the time of the review, the programs developing the <u>Space</u> Launch System (SLS), Orion, and Exploration Ground Systems (EGS) had challenges with cost and schedule. The agency priority goal

Above: NASA successfully conducts the Ascent Abort-2 test on July 2, 2019. During the test, a booster sent a test version of Orion to around 31,000 feet at more than 1,000 mph. In the unlikely event of an emergency during launch, the Launch Abort System (LAS) is designed to get Orion and its crew safely away from the launch vehicle. Three motors on the LAS—the bumps halfway up the long spike on the top—successfully fired and pulled the test version of Orion clear of the booster. Orion will be qualified for human spaceflight on Artemis 2. Photo credit: NASA/Tony Gray and Kevin O'Connell

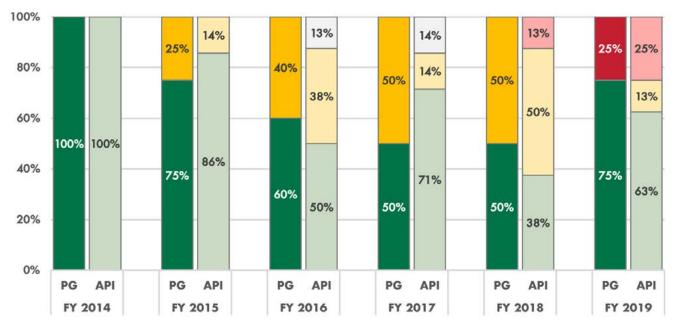
associated with these programs (2.2.1) ended FY 2019 with a red rating.

Formulation activities began for <u>Gateway</u> and a human-rated lunar lander. NASA continued to use the <u>International Space Station (ISS)</u> as a testbed for technologies and systems critical for long-duration missions. By the end of FY 2019, NASA had achieved most of the planned milestones for the agency priority goal (2.2.3) and ended FY 2019 with a green rating.





Summary of Performance for PGs and APIs Contributing to Strategic Objective 2.2, FY 2014-2019



Note: FY 2018 and FY 2019 contribute to Strategic Objective 2.2, as established by the NASA 2018 Strategic Plan. For FY 2014 through FY 2017, individual PGs and APIs were assigned to a strategic objective based on contributing work.

Ratings for a fiscal year may not total 100 percent due to rounding.

Performance Goal 2.2.1: Achieve critical milestones in development of new systems for the human exploration of deep space. (Agency Priority Goal)

2014	2015	2016	2017	2018	2019
Green	Green	Green	Green	Yellow	Red

FY 2019 Annual Performance Indicators

ESD-19-1: Perform the green run hot-fire test of the Space Launch System's Core Stage at the Stennis Space Center.	Red
ESD-19-2: Conduct the Ascent Abort-2 test of the Orion Launch Abort System.	Green
ESD-19-3: Roll the Mobile Launcher to the Vehicle Assembly Building to support the start of Exploration Mission-1 stacking operations.	Yellow

FY 2020-2021 Performance Plan

2.2.1: Advance America's goal to land the first woman and the next man on the Moon by 2024 by demonstrating the necessary capabilities that advance lunar exploration. (Agency Priority Goal)

Number of milestones met

Fiscal Year	2020	2021
Target	4	4

Development milestones for FY 2020

- 1. Ship the Artemis I Orion spacecraft to Plum Brook Station for testing.
- 2. Integrated Human Landing System contract Awards. (NextSTEP-2, Appendix H)
- 3. Award Gateway Logistics Contract.
- 4. Perform Green Run.

Development milestones for FY 2021

- 1. Initiate Artemis II Crew Module Functional Testing.
- 2. Begin outfitting of the Artemis II Launch Vehicle Stage Adapter.
- 3. Complete Artemis I Core Stage mate to Boosters.
- 4. Launch Artemis I.

FY 2019 Performance Progress

NASA had schedule delays during FY 2019 that resulted in it not achieving this agency priority goal. The green run hot-fire test for the Space Launch System's (SLS's) core stage is now planned to be completed during the first quarter of FY 2021. First-time assembly challenges in conNASA's Exploration Systems Development, part of the Human Exploration and Operations Mission Directorate, is comprised of the Space Launch System, Orion Spacecraft, and Exploration Ground Systems programs.

structing the engine section delayed completion of the core stage and shipment to NASA's Stennis Space Center, where the test will be conducted.

On July 2, NASA successfully completed the Ascent Abort-2 test. The Launch Abort System's three motors fired, propelling a test version of Orion away from a booster. The abort system is designed to pull the crew vehicle away from a speeding launch vehicle in the unlikely event of an emergency during ascent. (Watch a <u>video of the</u> test taken from mid-air.)

NASA was delayed in rolling the mobile launcher from Launch Complex 39 to the Vehicle Assembly Building. Throughout the fiscal year, NASA conducted verification and validation testing on the Mobile Launcher, and in June 2019, the mobile launcher took the <u>10-hour trip</u> from the VAB to Launch Complex 39 for additional verification and validation. This testing took longer than expected, and in August, NASA had to move the Mobile Launcher back to the Vehicle Assembly Building (before testing was complete) to protect it from hurricane Dorian. As a result of these schedule impacts, NASA will not complete testing until the first quarter of FY 2020.

Performance Goal 2.2.2: Demonstrate deep space habitat concepts using prototypes developed in partnership with Next Space Technologies for Exploration Partnerships (NextSTEP) Phase 2 industry partners.

2014	2015	2016	2017	2018	2019
	None	before FY	2019		Green

FY 2019 Annual Performance Indicator

ERD-19-1: Complete ground testing of Next Space Technologies for Exploration Partnerships (NextSTEP) Phase 2 prototype habitat concepts to evaluate human factors, develop and verify interoperability standards and common interfaces for cis-lunar habitats with industry and international partner participation, and develop the final reference configuration for the acquisition phase.

FY 2020-2021 Performance Plan

2.2.2: Commence lunar surface science investigations, technology, and exploration demonstrations to enable a sustainable lunar surface exploration strategy. (Agency Priority Goal)

Number of critical milestones met

Fiscal Year	2020	2021
Target	4	4

Development milestones for FY 2020

- 1. Plan strategy for agency priority goal coordinated with the President's Budget Release.
- Complete onramp of additional Commercial Lunar Payload Services (CLPS) providers to enhance lunar delivery capability.
- 3. Complete Autonomous Mobility Field Test.
- 4. Conduct Exploration Extravehicular Mobility Unit (xEMU) Systems Requirements Review.

Development milestones for FY 2021

- 1. Complete Precision Landing suborbital demonstration.
- 2. Deliver selected NASA-sponsored instruments to the awarded CLPS providers for integration.
- 3. Complete Volatiles Investigating Polar Exploration Rover (VIPER) Critical Design Review.
- 4. Prepare hardware for flight demonstration for lunar polar water mining technology.

FY 2019 Performance Progress

At the end of March 2019, NASA began ground testing of habitation prototypes developed

Advanced Exploration Systems, part of the Human Exploration and Operations Mission Directorate, integrates and tests new technologies for enable and advance human space exploration.

by Bigelow Aerospace, Boeing, Lockheed Martin, Northrop Grumman, and Sierra Nevada Corporation. The tests were completed in September.

During testing of each prototype, engineers analyzed systems for capabilities and performance. Human factors teams evaluated layout and ergonomics in order to optimize efficiency and performance, and astronaut team members provided their perspectives while simulating routine in-flight operations.

NASA is using the <u>NextSTEP</u> Habitation effort to rapidly develop and test prototype systems, demonstrate key capabilities, and validate operational concepts for the Gateway that will stay in orbit around the Moon.



NASA astronaut Raja Chari climbs through a hatch of Lockheed Martin's ground prototype habitat at Kennedy Space Center on March 25, 2019. Chari was one of the astronauts helping engineers refine requirements for the design of the deep-space Gateway. Photo credit: NASA/Kim Shiflett

Performance Goal 2.2.3: Use the International Space Station (ISS) as a testbed to demonstrate the critical systems necessary for long-duration missions. Between October 1, 2017, and September 30, 2019, NASA will initiate at least eight in-space demonstrations of technology critical to enable human exploration in deep space. (Agency Priority Goal)

2014	2015	2016	2017	2018	2019
Green	Yellow	Green	Green	Green	Green

FY 2019 Annual Performance Indicators

ERD-19-2: Deliver the Universal Waste Management System (UWMS) for flight on the International Space Station (ISS).	Red
ERD-19-3: Complete and deliver the Advanced Twin Lifting and Aerobic System (ATLAS) deep space exercise device for testing and validation; implement a human health and performance study with the National Science Foundation on the effects of remote location, extreme isolation, and confinement; and imple- ment a bedrest study with the European Space Agency to assess the use of artificial gravity as a human physiology countermeasure.	Green
ISS-19-7: Initiate in-space demonstration of three new technologies for Environmental Control and Life Support or Environmental Monitoring, including the Spacecraft Atmosphere Monitor (SAM).	Green

FY 2020-2021 Performance Plan

No performance goal after FY 2019.

FY 2019 Performance Progress

NASA closed out this FY 2018–2019 agency priority goal with a green rating by initiating eight in-space demonstrations and completing most of the planned FY 2019 milestones.

Completed In-Space Demonstrations

Aerosol Sampler	Hybrid Electronic Radiation Assessor
Astrobee	Refabricator
Combination Acoustic Monitor	Spacecraft Atmosphere Monitor
Charcoal HEPA Integration Particle Scrubber (CHIPS) filters for siloxane removal	Thermal Amine Scrubber

Advanced Exploration Systems and the Human Research Program work with the International Space Station Division to demonstrate new technologies that will support long-duration missions aboard the ISS. They are part of NASA's Human Exploration and Operations Mission Directorate.

The Universal Waste Management System, a compact toilet designed to be used for multiple crewed vehicles and habitats, is scheduled to be delivered to the Kennedy Space Center in preparation for launch to ISS in January 2020. However, due to the late delivery of long-lead components and assembly issues, this schedule may slip. As a result, NASA rated ERD-19-2 red.

The ATLAS deep space exercise device was delivered to the Crew Health and Performance Systems Capability Leadership Team for testing and evaluation. The team also is evaluating the European Space Agency's (ESA's) European Enhanced Exploration Exercise Device (E4D). When evaluations are complete, the team will select one of the devices for demonstration aboard the ISS in FY 2020.

NASA is partnering with the German Space Agency (DLR) and ESA to evaluate using centrifuges as a countermeasure to negative effects induced by spaceflight. The partners conducted two bed rest campaigns with 12 participants each in head-down, tilt position for 60 days. To assess the effectiveness of artificial gravity, each campaign was divided into three groups: control not using a centrifuge; centrifuge for 30 minutes per day without stopping; and spin intermittently for a total of 30 minutes per day. The first campaign began in March 2019 and the second campaign began in late September.

Performance Goal 2.2.5: Achieve milestones in the design and development of a Power and Propulsion Element in partnership with industry.

2014	2015	2016	2017	2018	2019
	None befo	re FY 2018	3	Green	Green

FY 2019 Annual Performance Indicator

ERD-19-4: In partnership with industry, conduct one or more Preliminary Design Reviews for the Power and Propulsion Element.

FY 2020-2021 Performance Plan

No performance goal after FY 2019.

FY 2019 Performance Progress

On May 23, 2019, NASA achieved this performance goal, and took one of the first steps in the Agency's Artemis lunar exploration plans, by announcing the selection of Maxar Technologies to develop and demonstrate power, propulsion, and communications for NASA's Gateway. For this award, Maxar Technologies will design a solar electric propulsion spacecraft to maintain the Gateway's position and to shift it between lunar orbits as needed. The first activity after the contract was signed was to conduct a Systems Requirements Review (SRR), which was held in September. The **Gateway** program, part of the **Human Explo**ration and **Operations Mission Directorate**, is managing development of a power and propulsion element through a partnership with U.S. industry.

STRATEGIC GOAL 3

Address national challenges and catalyze economic growth.

Nearly 100 teams took part in the 2019 Human Exploration Rover Challenge, held April 12-13, 2019, at the U.S. Space and Rocket Center in Huntsville, Alabama. The 25th annual competition, hosted by Marshall Space Flight Center's Office of STEM [science, technology, engineering, and mathematics] Engagement, challenged high school and college teams to design and build human-powered roving vehicles that they then competed on a three-quarter-mile course that traversed terrains similar to the ones astronauts will explore one day. In addition, team members had to complete tasks, such as sample collection and instrument deployment. This year's competition also offered a Technology Challenge Award, which tasked teams to construct their own wheels (with the exception of the hub) rather than purchase them commercially. Photo credit: NASA

Develop

Strategic Objective 3.1: Develop and transfer revolutionary technologies to enable exploration capabilities for NASA and the Nation.

LEAD OFFICE Space Technology Mission Directorate (STMD)

GOAL LEADER

Prasun Desai, Deputy Associate Administrator for Management, STMD

\bigcirc	Bu	dget
	FY	\$M
Actual	2019	\$926.9
Enacted	2020	\$1,100.0
Requested	2021	\$1,578.3
	2022	\$1,765.4
Outraser	2023	\$1,906.2
Outyear	2024	\$1,954.2
	2025	\$2,038.2

NASA develops transformative space technologies to enable future missions. Collaboration is key to NASA's strategy in technology development. As NASA embarks on its next era of exploration, it engages and inspires thousands of entrepreneurs, researchers and innovators, creating a community of America's best and brightest working on the Nation's toughest challenges. The Agency actively engages with universities, U.S. businesses, and in-house scientists and engineers at NASA centers and other Federal agencies. NASA's technology portfolio spans varied disciplines and readiness levels, guided by external committees and advisory groups.

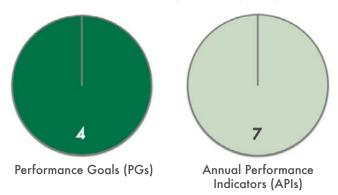
NASA's 2019 Strategic Review determined that progress on this strategic objective remained satisfactory. NASA continued to develop and transfer technologies, with a greater focus on supporting lunar landing goals. Some of the key accomplishments highlighted included the following:

- The Optical Communication and Sensor Demonstration (OCSD) satellite <u>completed the first space-to-</u>ground optical communications in August 2018.
- NASA announced partnerships with U.S. companies on new lunar-focused "tipping point" technologies.

Above: NASA began pack and deployment testing for the Low Earth Orbit Flight Test of an Inflatable Decelerator, or LOFTID (shown here fully inflated as it would be when deployed), in June 2019 with a load test to verify that the heat shield will perform as expected in flight under real-life conditions. LOFTID is a Technology Demonstration project funded by the Space Technology Mission Directorate. Photo credit: NASA

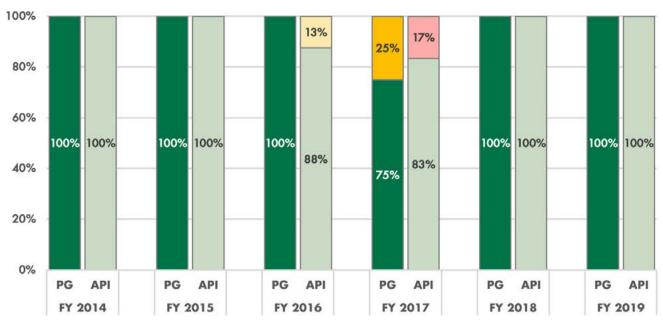
- The Terrain Relative Navigation (TRN) and the Mars Oxygen In-Situ Resource Utilization Experiment (MOXIE) were delivered for installation on Mars 2020 in the first and second quarter of FY 2019, respectively.
- A CubeSat called Mars Cube One, or <u>MarCO</u>, used NASA's Integrated Solar Array and Reflectarray Antenna (ISARA) to communicate with the Interior Exploration using Seismic Investigations, Geodesy and Heat Transport (InSight) mission as it landed on Mars.

NASA has major technology demonstrations planned for the upcoming years. These include cryogenic fluids management, laser communications, and propulsion. NASA has strategies for maturing in-situ resource utilization technologies (such as converting lunar regolith to oxygen) on the ground and on precursor lunar landers. Additionally, NASA has begun pre-formulation activities to enable critical lunar demonstrations in the areas of advanced life support, surface power, and precision landing.



Summary of Performance for PGs and APIs Contributing to Strategic Objective 3.1, FY 2014-2019





Note: FY 2018 and FY 2019 contribute to Strategic Objective 3.1, as established by the NASA 2018 Strategic Plan. For FY 2014 through FY 2017, individual PGs and APIs were assigned to a strategic objective based on contributing work.

Ratings may not total 100 percent due to rounding.

2014	2015	2016	2017	2018	2019
Green	Green	Green	Green	Green	Green

FY 2019 Annual Performance Indicators

ET-19-1: Invest in at least 185 promising new early stage technologies and concepts, with potential for transformative impact.

FY 2020-2021 Performance Plan

3.1.1: Encourage creative and innovative solutions to space technology challenges by investing in early stage technologies and concepts from U.S. innovators.

Number of new early stage technologies and concepts invested in

Fiscal Year	2020	2021
Target	210	210

FY 2019 Performance Progress

NASA has achieved this multi-year performance goal by investing in 229 new early stage technologies and concepts, exceeding the target of 185. These investments ensure a healthy base of promising early stage solutions for further future development by other programs and organizations.

NASA selected 65 NASA Space Technology Research Fellowships, 14 Early Stage Innovations awards, 2 Space Technology Research Institutes projects, and 1 project through the National Robotics Initiative. The Agency also encouraged creativity and innovation within NASA centers by supporting emerging technologies and creative initiatives, selecting 127 Center Innovation Fund projects. NASA's **Space Technology Mission Directorate** nurtures innovative and high-risk/high-payoff technologies and concepts, including early stage ideas, that could transform future NASA missions, as well as the aerospace industry.

NASA selected 20 new concept studies for the NASA Innovative Advanced Concepts (NIAC) program, including 12 Phase I projects and 6 Phase II projects. For the first time this year, NASA selected two Phase III projects, which will transition the most promising NIAC concepts to other NASA programs, other government agencies, or commercial partners.



NASA's Space Technology Research Institute for Ultra-Strong Composites by Computational Design, one of two Space Technology Research Institutes selected in FY 2019 to support work on smart habitat systems, is responsible for scaling-up the fabrication of ultra-strong composite materials. Photo credit: NASA/US-COMP

Performance Goal 3.1.2: Mature technologies that offer significant improvement to existing solutions or enable space exploration capabilities.

2014	2015	2016	2017	2018	2019
Green	Green	Green	Yellow	Green	Green

FY 2019 Annual Performance Indicators

ET-19-2: Mature state of the art technologies by completing at least 70 percent of Technology Maturation program milestones.	Green
--	-------

FY 2020-2021 Performance Plan

3.1.2: Mature technology projects that offer significant improvement to existing solutions or enable new space exploration capabilities.


Percentage of key performance parameters completed for Technology Maturation projects

Fiscal Year	2020	2021
Target	60%	60%

FY 2019 Performance Progress

NASA has achieved this multi-year performance goal by completing 74 percent of its milestones (36 out of the total 49 milestones), exceeding the targeted 70 percent. These milestones advance space technologies that may lead to entirely new approaches for the Agency's future space missions and provide solutions to significant national needs.

Significant milestones from FY 2019 include an <u>on-demand microbial nutrient production</u> experiment launched to the International Space Station (ISS) for demonstration; commissioning of <u>Astrobee</u>, a free flying autonomous robot; and high-speed rocket sled test verifying the performance of Navigation Doppler Lidar, which uses lasers to provide precise measurements of speed, altitude, and direction. (Watch a <u>video</u> about the test.) NASA's **Game Changing Development program**, part of the **Space Technology Mission Directorate**, guides innovative, high-impact technologies and capabilities from proof of concept through component or breadboard testing in a relevant environment.



On June 14, 2019, Bumble (the cube to the right of astronaut David Saint-Jacques, of the Canadian Space Agency, and the laptop) became the first of NASA's Astrobee robots to fly under its own power in space. Astrobee robots, which can move in any direction and rotate on an axis, will help the astronauts test new technologies and perform routine work aboard the ISS. Photo credit: NASA.

Performance Goal 3.1.3: Demonstrate new technologies and capabilities for space exploration.

2014	2015	2016	2017	2018	2019
Green	Green	Green	Green	Green	Green

FY 2019 Annual Performance Indicators

ET-19-3: Advance development, demonstration, and mission implementation of new exploration technologies by reaching a key milestone in at least six small spacecraft projects.	Green
ET-19-4: Advance Technology Demonstration capabilities by completing at least six key decision points towards technology demonstration.	Green

FY 2020–2021 Performance Plan

3.1.3: Demonstrate new technology and capabilities for space exploration.

Critical milestones achieved for two programs supporting the performance goal

Fiscal Year	2020	2021
Target	6 milestones for each of two contrib- uting programs	6 milestones for each of two contrib- uting programs

Critical milestones for FY 2020

- 1. Achieve 6 key milestones for the Small Spacecraft program.
- 2. Achieve 6 key milestones for the Technology Demonstration program.

Critical milestones for FY 2021

- 1. Achieve 6 key milestones for the Small Spacecraft program.
- 2. Achieve 6 key milestones for the Technology Demonstration program.

FY 2019 Performance Progress

NASA achieved this multi-year performance goal, completing all 14 of the targeted milestones and key decision points, and continues to foster and mature new crosscutting space technology capabilities for demonstration. These milestones and key decision points focus on technologies with strong customer interest that meet the needs of NASA and industry by enabling new missions or greatly enhancing existing ones. The Small Spacecraft Technology Program and Technology Demonstration Missions are part of the Space Technology Mission Directorate. The Small Spacecraft Technology Program develops and demonstrates new small spacecraft technologies and capabilities for NASA's missions in science, exploration, and space operations. Technology Demonstration Missions bridge the gap between laboratory-proven and final infusion by providing ground- and flight testing for promising technologies.

NASA made significant achievements, including the launch of the CubeSat Handling Of Multisystem Precision Time Transfer (CHOMPTT) partnership mission with the University of Florida; the orbit optical <u>crosslink test</u> between CubeSats on the Optical Communications and Sensor Demonstration (OCSD) mission and the CubeSat Multispectral Observation System (CUMULOS) payload from Aerospace Corporation; reaching major milestones for the Starling distributed spacecraft, the Pathfinder Technology Demonstrator (PTD)-1 mission with Tyvak; and successful completion of the HYDROS-C Tipping Point public–private partnership with Tethers Unlimited transitioning to the PTD-1 mission.

NASA also completed key decision points for Low Earth Orbit-based Flight Test demonstration of Inflatable Decelerator (LOFTID), Restore-L Spacecraft, Green Propellant Infusion Mission (GPIM), Deep Space Atomic Clock (DSAC), Deep Space Optical Communications (DSOC), and Solar Electric Propulsion (SEP). GPIM and DSAC were both launched aboard a SpaceX Falcon 9 rocket in June. GPIM will test a new propulsion system that runs on a high-performance and non-toxic spacecraft fuel. DSAC was successfully activated and is ready to begin its year-long tech demo. NASA's DSAC is a critical step toward enabling spacecraft to safely navigate themselves in deep space rather than rely on the time-consuming process of receiving directions from Earth.

Performance Goal 3.1.4: Engage the established commercial sector, emerging aerospace markets, and economic regions to leverage common interests and grow the national economy.

2014	2015	2016	2017	2018	2019
Green	Green	Green	Green	Green	Green

FY 2019 Annual Performance Indicators

ET-19-5: Conduct at least four prize competi- tions to encourage innovation and address tech- nology challenges through engaging non-tradi- tional NASA partners.	Green
ET-19-6: Create 10 opportunities for advance- ment of SBIR/STTR technologies beyond Phase II, leveraging non-SBIR/STTR NASA investment or external investment.	Green
ET-19-7: Competitively select at least 14 pay- loads from NASA centers, other government agencies, industry, or academia for flight on commercial flight vehicles to achieve Agency priorities.	Green

FY 2020-2021 Performance Plan

3.1.4: Spur technology development through engagement with the commercial sector and the general public.

Critical activities completed for three programs supporting the performance goal

Fiscal Year	2020	2021
Target	3	3

Critical activities for FY 2020

- 1. Conduct 42 NASA challenges, prize competitions, and crowdsourcing activities.
- 2. Advance 45 Small Business Innovative Research/ Small Business Technology Transfer (SBIR/STTR) technologies beyond Phase II.
- 3. Manifest 16 payloads on commercial suborbital flights for testing.

Critical activities for FY 2021

- 1. Conduct 42 NASA challenges, prize competitions, and crowdsourcing activities.
- 2. Advance 45 Small Business Innovative Research/ Small Business Technology Transfer (SBIR/STTR) technologies beyond Phase II.
- 3. Manifest 16 payloads on commercial suborbital flights for testing.

NASA's **Space Technology Mission Directorate** (STMD) offers prizes for meeting key technology challenges, while reaching out to non-traditional NASA partners. STMD also provides an opportunity for small businesses and research institutions to participate in government-sponsored research and development efforts in key technology areas.

FY 2019 Performance Progress

NASA achieved this multi-year performance goal by exceeding its target for conducting prize competitions, exceeding its target for engagements with small businesses and research institutions, and selecting the targeted number of flight opportunity payloads.

NASA conducted several prize challenges in FY 2019, including the 3D-printed Hab Challenge Phase III, CO2 Conversion Challenge Phase I, Space Robotics Phase II (In Formulation), Vascular Tissue Challenge, CubeQuest Challenge, and the Earth and Space Air Prize. NASA also provided opportunities for small, highly innovative companies and research institutions through the SBIR/ STTR program. NASA created 55 post-Phase II opportunities, compared to the targeted 10 opportunities, including 44 Phase II-E/X and 11 Civilian Commercialization Readiness Pilot Program opportunities. NASA also competitively selected 25 payloads, compared to the targeted 14 payloads, from industry and academia for flight on commercial flight vehicles to achieve agency priorities.



Strategic Objective 3.2: Transform aviation through revolutionary technology research, development, and transfer.

LEAD OFFICE Aeronautics Research Mission Directorate (ARMD)

GOAL LEADER Robert Pearce, Associate Administrator, ARMD

\bigcirc	Buc	dget
	FY \$M	
Actual	2019	\$724.8
Enacted	2020	\$783.9
Requested	2021	\$819.0
	2022	\$820.7
Outras	2023	\$820.7
Outyear	2024	\$820.7
	2025	\$820.7

NASA is advancing U.S. global leadership in aviation through application of new concepts and technologies pioneered by NASA and developed in partnership with U.S. industry that lead to transformative improvements in mobility, efficiency, and safety.

NASA focuses its high-risk, high-reward aviation research and technology in six challenge themes: safe and efficient growth in global operations; innovation in commercial supersonic aircraft; ultra-efficient commercial vehicles; transition to alternative propulsion and energy; real-time system-wide safety assurance; and assured autonomy for aviation transformation. In understanding fundamentals and delivering solutions, the Agency applies a strategy of convergent research, integrating multi-disciplinary work across the six challenge themes. NASA leverages its in-house aeronautics expertise with partners in other agencies, industry, and academia to support innovative concepts and technologies, and with international counterparts to leverage complementary investments.

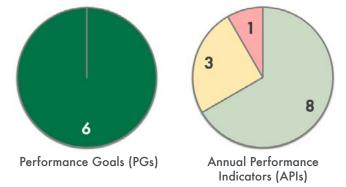
NASA's 2019 Strategic Review determined that progress for the strategic objective remained satisfactory. NASA remained on schedule to complete major projects. The Low Boom Flight Demonstration project completed major reviews and continued manufacturing. The final piece of research for the Air Traffic Management Technology Demonstration (ATD)-1 was transferred to the Federal Aviation

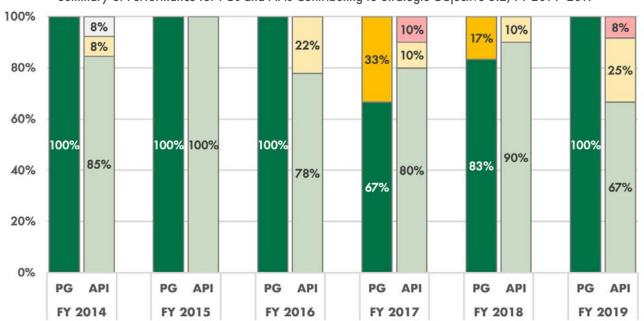
Above: A NASA engineer conducts dynamic testing on an eight-percent scale model of the X-59 Quiet SuperSonic Technology, or QueSST, aircraft at Langley Research Center's 12-Foot Low Speed Wind Tunnel in October 2018. The QueSST is shaped to reduce the noise associated with sonic booms. Photo credit: NASA

Administration and ATD-2 was on track for completion and final delivery. NASA continues to successfully pursue its work in support of urban air mobility and on-demand mobility vehicles.

The Agency is well positioned for continued pursuit of its long-term aeronautics goals, including those related to reducing noise on flight approaches and landings, providing tools and solutions for real-time decision making, improving flight safety, and enabling more environmentally-friendly flight systems.

FY 2019 Performance Summary for Strategic Objective 3.2





Summary of Performance for PGs and APIs Contributing to Strategic Objective 3.2, FY 2014-2019

Note: FY 2018 and FY 2019 contribute to Strategic Objective 3.2, as established by the NASA 2018 Strategic Plan. For FY 2014 through FY 2017, individual PGs and APIs were assigned to a strategic objective based on contributing work.

Ratings may not total 100 percent due to rounding.

Performance Goal 3.2.1: Develop solutions that will advance decision-making ability for improving air traffic management to accommodate future growth in air travel, and for increasing aviation safety under hazardous conditions.

2014	2015	2016	2017	2018	2019
Green	Green	Green	Green	Green	Green

FY 2019 Annual Performance Indicators

AR-19-1: Assess and document capacity of future air traffic services that increase Urban Air Mobility (UAM) capacity over current-day operations.	Green
AR-19-6: Conduct Shadow Mode assessment of Integrated Arrival/Departure/Surface (IADS) metroplex departure metering prototypes.	Green

FY 2020-2021 Performance Plan

3.2.1: Develop solutions that will advance decision-making ability for improving air traffic management to accommodate future growth in air travel, and for increasing aviation safety under hazardous conditions.

Development milestone(s) completed

Fiscal Year	2020	2021
Target	2	1

Development milestones for FY 2020

- 1. Evaluate a service-oriented architecture, intended to improve safety and efficiency, for traditional operations in a relevant airspace.
- 2. Conduct an operational assessment of the Integrated Arrival/Departure/Surface (IADS) metroplex departure management prototype.

Development milestone for FY 2021

1. Develop an initial Urban Air Mobility airspace management system.

FY 2019 Performance Progress

NASA achieved this performance goal for FY 2019 by conducting evaluations for <u>UAM</u> airspace management and for air traffic management capabilities.

NASA is studying what is needed to incorporate new UAM, from package delivery drones to passenger-carrying air taxis, safely into the national airspace. In FY 2019, NASA announced the UAM. The Airspace Operations and Safety Program, part of the Aeronautics Research Mission Directorate, is working with partners to conceive and develop the Next Generation Air Transportation, or NextGen, technologies to further improve safety, capacity, and efficiency in the national airspace.

<u>Grand Challenge</u> to conduct a full field demonstration of UAM systems in a variety of weather and traffic conditions. NASA <u>collaborated with Uber</u> to complete a comprehensive test of the airspace management system to be used for the Grand Challenge. During the 40-minute engineering simulation, NASA and Uber tested the connectivity between their UAM management systems by submitting operations for a set of modeled UAM flights operating in a common airspace. NASA also expects the tests to reduce risk and expedite the future integration of partners into this system as the Grand Challenge continues.

During the summer of 2019, NASA conducted the IADS Phase 3 initial concept evaluation in collaboration with Southwest Airlines and American Airlines operations centers and four Federal Aviation Administration facilities in North Texas. Phase 3 extends the IADS concept and technologies to the metroplex, or multiple airport, environment. The testing resulted in key findings and lessons learned that are being used to refine system requirements in preparation for the FY 2020 Phase 3 operational evaluation. Watch a video about NASA's Airspace Technology Demonstration-2 IADS Traffic Management.

Performance Goal 3.2.2: Demonstrate the ability to reduce sonic booms, enabling future industry innovation in commercial supersonic aircraft.

2014	2015	2016	2017	2018	2019
Green	Green	Green	Green	Green	Green

FY 2019 Annual Performance Indicators

AR-19-2: Complete the Low-Boom Flight Demonstration (LBFD) Critical Design Review (CDR).	Yellow
--	--------

FY 2020-2021 Performance Plan

3.2.2: Demonstrate the ability to reduce sonic booms, enabling future industry innovation in commercial supersonic aircraft.

Development milestone(s) completed

Fiscal Year	2020	2021
Target	1	2

Development milestone for FY 2020

1. Complete final assembly of the Low Boom Flight Demonstrator (LBFD) aircraft.

Development milestones FY 2021

- 1. Complete the final system checkouts of the Low Boom Flight Demonstrator (LBFD) aircraft.
- 2. Deliver a validated F-15-based test capability that enables precise, near-field probing of the LBFD shock wave structure.


FY 2019 Performance Progress

NASA achieved this performance goal by completing key milestones on the path to developing a Low Boom Flight Demonstrator aircraft, called the X-59 QueSST. NASA also obtained approval for a plan to test community response to quiet supersonic aircraft overflight in FY 2022. These tests will be used in the decision making by the Federal Aviation Administration and international regulators as they consider potential revisions to the supersonic overland flight rule.

In October 2018, NASA's Low Boom Flight Demonstration project completed a major review called Key Decision Point-C that resulted in establishing the project cost and schedule baseline to produce the X-59 aircraft. Despite a schedule slowdown at the beginning of 2019, the project was able to complete a CDR crucial for assessing The Integrated Aviation Systems and Advanced Air Vehicles programs, part of NASA's Aeronautics Research Mission Directorate, are working together to develop a supersonic aircraft that reduces a sonic boom to a gentle thump.

the project's readiness to continue with manufacturing of the X-59 QueSST aircraft. However, because the CDR was conducted in mid-September, NASA was unable to complete follow-up actions from the review during FY 2019, resulting in a yellow rating for AR-19-2. This did not impact the schedule for fabricating and testing the aircraft.

In addition, NASA conducted an Integrated Low Boom Flight Demonstration Mission Review that assessed plans for Community Response testing, key interim milestones being accomplished by each contributing project, and plans for ensuring long-term integration of activities for success of the Low Boom Flight Demonstration mission. All of these activities contribute to readiness to successfully conduct the Low Boom Flight Demonstration mission and facilitate the NASA strategy to inform a certification standard for supersonic overland flight.



Watch a video of a scale model of the X-59 QueSST being prepared for wind tunnel testing at Glenn Research Center on August 13, 2019. The test was used to verify the performance of the aircraft's unique top-mounted engine through various flight conditions, from takeoff to nearly one and half times the speed of sound (Mach 1.4). Photo credit (from video): NASA

Performance Goal 3.2.3: Advance airframe and engine technologies to enable the development of future generations of ultra-efficient air vehicles that minimize environmental impact.

2014	2015	2016	2017	2018	2019
Green	Green	Green	Green	Yellow	Green

FY 2019 Annual Performance Indicators

AR-19-3: Design, fabricate, and conduct high- speed wind tunnel performance test on an advanced Transonic Truss Braced Wing (TTBW) configuration at a cruise Mach number near 0.8 and quantify its overall fuel-burn benefits.	Green
AR-19-7: Develop multidisciplinary design opti- mization capability that will enable assessment of On-Demand Mobility (ODM) vehicle designs with tightly integrated propulsion-airframe systems that optimally account for competing re- quirements for performance, noise, and energy usage.	Yellow
AR-19-8: Demonstrate tools and methodolo- gies able to reduce the timeline to develop and certify composite structures and demonstrate timeline benefit through systems analysis.	Yellow
AR-19-11: Achieve noise reduction of at least five decibels (dB) on approach to landing during flight test operations designed for low noise.	Green

FY 2020-2021 Performance Plan

3.2.3: Advance airframe and engine technologies to enable the development of future generations of ultra-efficient air vehicles that minimize environmental impact including electric aircraft propulsion concepts.

Development milestone(s) completed

Fiscal Year	2020	2021
Target	5	1

Development milestones for FY 2020

- 1. Design, fabricate, assemble, and test components and sub-systems for a small core, high-pressure compressor concept engine, intended to improve operational efficiency.
- 2. Develop and flight test a flexible, deployable vortex generator system for cost-effective fuel reduction on transport aircraft using passive-shape, low-temperature shape memory alloys.

The Advanced Air Vehicles and Transformative Aeronautics Concepts programs, part of NASA's Aeronautics Research Mission Directorate, evaluate, develop, and test technologies and capabilities for ultra-efficient aircraft.

- Complete detailed analysis of turbulent heat flux data obtained from NASA's Turbulent Heat Flux (THX) experiment to enable better computational tools for prediction and design of future air vehicle propulsion systems.
- 4. Provide test capability for MW-scale powertrain (electrical) at altitude.
- Complete system integration and verification and validation testing and begin flight testing of the X-57 Maxwell electric aircraft (Mod II).

Development milestone for FY 2021

1. Design and fabricate a low-noise variant of the High-Lift Common Research Model and conduct a wind tunnel experiment to perform acoustic measurements of innovative slat noise reduction concepts entailing realistic materials and component sizes.

FY 2019 Performance Progress

NASA achieved this performance goal by completing wind tunnel testing of an advanced TTBW configuration, showing significant potential fuel-burn benefits, and developing an optimized multi-disciplinary framework for vertical take-off and landing (VTOL) aircraft design.

The truss-braced wing technology tested in July and August 2019 has shown a 9 percent fuel-burn benefit, for an estimated overall system fuel-burn benefit of 59 percent for a TTBW future vehicle. NASA rated AR-19-3 yellow because it did not complete the data analysis to quantify overall fuelburn benefits during FY 2019. However, due to the promising results to date, the U.S. aircraft industry is interested in TTBW technologies and configurations for infusion into the next generation of aircraft. Lessons learned from this testing will form the basis for maturation of future TTBW concepts.

Develop

NASA also completed the development of an optimized multi-disciplinary framework for VTOL aircraft design and used the framework to design four NASA concept vehicles that represent a new type of electric vertical flight aircraft. The NASA concept vehicles are being used by NASA and external organizations as a way to talk about the new mission and requirements without discussing any proprietary information. NASA's design software for vertical lift vehicles has been released to over 160 requestors, and NASA is now providing annual training on the use of the design software.

Performance Goal 3.2.4: Facilitate significant environmental and efficiency improvements through research on alternative jet fuel use, and on hybrid gas-electric propulsion system concepts.

Green	Green	Green	Yellow	Green	Green
2014	2015	2016	2017	2018	2019

FY 2019 Annual Performance Indicators

AR-19-5: Design, assemble, and initiate testing of a megawatt (MW)-scale electrified aircraft powertrain.	Green
AR-19-12: Demonstrate integrated electrical system functionality of the X-57 aircraft through assembling components with a power delivery system and conducting an Integrated Electrical End-to-End Test.	Red

FY 2020-2021 Performance Plan

No performance goal after FY 2019. A new performance goal for Strategic Objective 3.2 is on page. 86.

FY 2019 Performance Progress

NASA achieved this performance goal, which facilitates significant environmental and efficiency improvements through research on hybrid gas-electric propulsion system concepts.

In June 2019, the X-57 project achieved a major milestone when engineers for the first time tested the electric cruise motors and propellers in an initial spin test of the X-57 Mod II aircraft, the aircraft configuration in which NASA will flight test the research propulsion system. However, NASA did not complete the end-to-end integrated system ground test during the fiscal year, resulting in a red rating for AR-19-12. NASA took delivery of the X-57 Mod II from its contractor partner on October 2 and completion of the integrated system ground test is expected during the second quarter of FY 2020.

NASA successfully completed integrated ground test of megawatt-scale power system components at the NASA Electric Aircraft Testbed (NEAT) facility. NASA studies established performance targets for electric machines with greater than 6 horsepower per pound and 96 percent efficiency and converters with greater than 7 horsepower per pound and 98 percent efficiency. Two efforts The Advanced Air Vehicles and Integrated Aviation Systems programs, part of NASA's Aeronautics Research Mission Directorate, work together to develop and mature alternative fuels and propulsion technologies and accelerate their transition to industry.

successfully met the targets to design, build, and test key electric aircraft powertrain components capable of achieving performance required for large commercial applications. They conducted sub-scale testing to establish feasibility. This work strengthens the case for electrified aircraft making a market impact in the 2030s, with significant environmental and efficiency improvement potential in the single-aisle and smaller-size subsonic transport classes.

Performance Goal 3.2.5: Significantly increase the ability to anticipate and resolve potential safety issues, and to predict the health and robustness of aviation systems.



FY 2019 Annual Performance Indicators

AR-19-4: Identify data architecture requirements (i.e., content and quality) for real-time monitoring of selected operational risks for small Unmanned Aircraft Systems (UAS).

FY 2020-2021 Performance Plan

3.2.5: Significantly increase the ability to anticipate and resolve potential safety issues and predict the health and robustness of aviation systems.

Development milestone(s) completed

Fiscal Year	2020	2021
Target	2	1

Development milestones for FY 2020

- 1. Demonstrate the use of formalizable requirements in order to reduce errors, improve traceability to verification and validation data, and mitigate safety risks.
- 2. Complete a third-generation architecture and in-time, system-wide safety assurance (ISSA)/emerging operations (EO) capability simulation and flight tests.

Development milestone for FY 2021

1. Evaluate costs and benefits given a demonstrated automated evaluation of safety risk over multiple simultaneous events utilizing non-traditional data.

FY 2019 Performance Progress

NASA achieved this performance goal, which focuses on establishing requirements for safe/ normal operations, advancing anomaly detection and precursor identification tools toward an "in-time" capability, and initial mitigation response capabilities for selected applications. This fiscal year, NASA defined architectures and completed multiple simulations and flight tests.

The lack of requirements for safe/normal operations—such as the identification of data architecture and information requirements for the in-time monitoring, assessment, and prediction of selected operational risks for future operations of small The Airspace Operations and Safety Program, part of the Aeronautics Research Mission Directorate, develops real-time safety monitoring and assurance system technologies and capabilities to enhance air transportation safety, capacity, and efficiency.

unmanned aircraft systems at low altitudes in urban areas—has been identified as a barrier to including emerging operations in the U.S. national airspace. In order to develop appropriate recommendations for data architecture and information requirements, NASA developed three safety service tools that can monitor for and assess risks. NASA then flew vehicles using these services both in simulation and in controlled flight tests, completing initial testing of these safety risk monitoring and assessment services. Development of functions that can reduce the risk of other identified hazards is continuing. These functions will ultimately improve the accuracy of real-time detection, diagnosis, and prediction of hazardous states, as well as the states' impact on system safety.

Performance Goal 3.2.6: Support transformation of civil aircraft operations and air traffic management through the development, application, and validation of advanced autonomy and automation technologies, including addressing critical barriers to enabling urban on-demand air mobility and unmanned aircraft systems (UAS) operations in low-altitude airspace.

2014	2015	2016	2017	2018	2019
Green	Green	Green	Green	Green	Green

FY 2019 Annual Performance Indicators

AR-19-9: Demonstrate the fourth Unmanned Aircraft System (UAS) Traffic Management (UTM) Technology Capability Level (TCL) to enable management of beyond visual line of sight UAS operations in a populated urban setting in a live virtual constructive environment.	Green
AR-19-10: Complete the data collection, analy- sis, and reporting for the Detect and Avoid (DAA) flight test five (FT5) and for the Command and Control (C2) version six (v6) terrestrial communi- cation system flight test.	Green

FY 2020-2021 Performance Plan

3.2.6: (Ends after FY 2020) Support transformation of civil aircraft operations and air traffic management through the development, application, and validation of advanced autonomy and automation technologies, including addressing critical barriers to enabling urban on-demand air mobility and unmanned aircraft systems (UAS) operations in low-altitude airspace.

Development milestone completed

Fiscal Year	2020	2021
Target	1	N/A

Development milestone for FY 2020

1. Develop, conduct, and validate through simulation increasingly autonomous and automated technologies to support transformation of civil aircraft operations and air traffic management and address critical barriers to enabling on-demand urban air mobility operations in low-altitude airspace.

The Advanced Air Vehicles and Integrated Aviation Systems programs, part of NASA's Aeronautics Research Mission Directorate, are developing technologies and capabilities to enable autonomous aircraft and urban air mobility.

3.2.6: (Begins in FY 2021) Contribute toward the safe introduction of on-demand Urban Air Mobility (UAM) by developing, applying, demonstrating, and validating advanced autonomy and automation technologies and providing methods or research results that support certification of autonomous systems.

Development milestone(s) completed

Fiscal Year	2020	2021
Target	N/A	2

Development milestones for FY 2021

- 1. Evaluate increasingly autonomous air traffic management technology.
- 2. Evaluate the use of run-time monitoring as a tool for the assurance of untrusted components in a system.

FY 2019 Performance Progress

NASA achieved this performance goal for FY 2019 by completing two high-profile drone traffic-management flight demonstrations in Reno, Nevada, and Corpus Christi, Texas.

The flight demonstrations involved extensive partnerships between NASA, the Federal Aviation Administration, the unmanned aircraft system test sites, city governments, industry members, and universities. The tests demonstrated the capability for drones to fly beyond a pilot's visual line of sight in an urban environment, safely avoiding conflicts with other aircraft while flying over city streets and between buildings. During the tests, certified drone pilots operated multiple live drones over controlled areas of the cities. Additional virtual aircraft were added to increase the traffic density. Key technologies tested included integrated detect-and-avoid capabilities, vehicle-to-vehicle communication and collision avoidance, automated safe landing technologies, and traffic management services that support drone operations. Findings from both evaluations will significantly advance the implementation of urban air mobility. In addition to the flight demonstrations, NASA completed additional flight tests involving drone detect and avoid systems and command and control communications along with supporting documentation. NASA provided results to industry partners and the RTCA Working Group <u>SC-228</u>.



Pilots fly drones through downtown Reno, Nevada, in June and July 2019 to test the vehicles' abilities to navigate around each as they flew through the tricky urban wind patterns during the Technical Level 4 campaign, the fourth series of test flights. Photo credit: NASA/ Dominic Hart

FY 2020-2021 Performance Plan: New Performance Goal

Performance Goal 3.2.4: Advance airframe and propulsion technologies to enable the development of vertical take-off and landing (VTOL) vehicles that minimize noise and maximize safety.

Development milestone completed

Fiscal Year	2020	2021
Target	1	1

Development milestone for FY 2020

1. Develop the theory for, and implement and assess the functionality of, Broadband Acoustic Rotor Codes for application to VTOL Urban Air Mobility (UAM) vehicles.

Development milestone for FY 2021

1. Complete conceptual design and sizing trade studies for VTOL Urban Air Mobility (UAM) configurations.

Develop



Strategic Objective 3.3: Inspire and engage the public in aeronautics, space, and science.

LEAD OFFICES Missions Support Directorate and Office of Communications

GOAL LEADER Bettina Inclán, Associate Administrator, Office of Communications

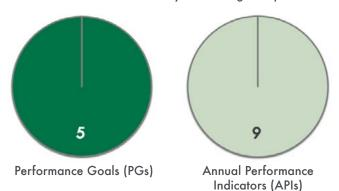
	Buc	lget
	FY	\$M
Actual	2019	\$266.8
Enacted	2020	\$280.3
Requested	2021	\$197.3
	2022	\$197.3
Outras	2023	\$197.3
Outyear	2024	\$197.3
	2025	\$197.3

NASA's multi-faceted approach to this goal is to inspire and engage the public and provide unique science, technology, engineering, and math (STEM) opportunities for diverse audiences. By increasing public knowledge about NASA's work, the Agency can contribute to science literacy and an improved national understanding and appreciation of the value of STEM work and careers. The Agency also believes that it can help strengthen diversity in STEM fields by ensuring that grantee universities comply with Federal requirements for minimizing and addressing issues related to discrimination and harassment.

NASA is integrating metrics and using data to inform decisions on better reaching the public, engaging stakeholders, evaluate outcomes, and safeguard against unlawful practices. NASA continues to use data to refine content and social media distribution platforms, targeted to audience preferences. The Agency is also assessing its higher education challenges, competitions, and internships. This will enable NASA leaders to understand how and to what extent these activities are contributing to NASA's missions and result in participant engagement and achieving programmatic outcomes.

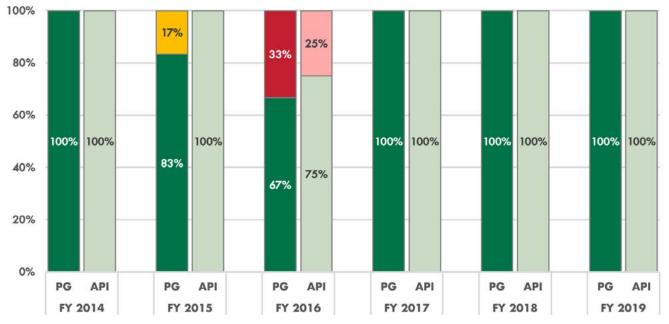
Above: NASA astronaut Serena Auñón-Chancellor talks with students about her experience on Expeditions 56 and 57 aboard the International Space Station—from spending 197 days in space to working with hundreds of experiments while there—at Excel Academy Public Charter School in Washington, DC, on June 10, 2019. Photo credit: NASA/Aubrey Gemignani

The 2019 Strategic Review determined that NASA's progress continued to be satisfactory for this strategic objective, with the Agency on track to achieve both near- and long-term goals. In October 2018, NASA released its final strategic communications plan, which lists communication priorities for each of NASA's six communication themes for FY 2019 through FY 2021. NASA's social media following is the largest in the Federal Government and NASA has one of the most-followed Twitter accounts, with close to 200 million followers across all accounts. In areas of grantee compliance, NASA is implementing new compliance requirements that strengthen visibility and accountability, while streamlining documentation requirements for greater usability by reporting organizations. The Agency is increasing the number of grantee institutions that can be audited each year and implanting new terms and conditions on grants that better allow the Agency to monitor for sexual harassment and discrimination in NASA-funded programs.









Note: FY 2018 and FY 2019 contribute to Strategic Objective 3.3, as established by the NASA 2018 Strategic Plan. For FY 2014 through FY 2017, individual PGs and APIs were assigned to a strategic objective based on contributing work.

Performance Goal 3.3.1: Enhance reach and effectiveness of programs and projects that engage the public.

2014	2015	2016	2017	2018	2019
Green	Yellow	Green	Green	Green	Green

FY 2019 Annual Performance Indicators

AMO-19-1: Add at least one new communi- cations technology, platform, tool, or method to make more effective operations and use of resources in alignment with the communications priorities.	Green
AMO-19-2: Add at least one new communica- tions technology, platform, tool or method to achieve more systematic measurement and eval- uation of reach, outcomes, and value of agency communications investments.	Green
AMO-19-3: Add at least one new communica- tions technology, platform, tool or method to help prepare NASA employees to engage in telling the NASA story.	Green
SMD-19-1: Expand Science Mission Directorate unique assets to support learners in all 50 states.	Green

FY 2020-2021 Performance Plan

3.3.1: Increase NASA's public engagement through social media.

Percentage of annual social media audience growth across all flagship platforms

Fiscal Year	2020	2021
Target	10%	10%

FY 2019 Performance Progress

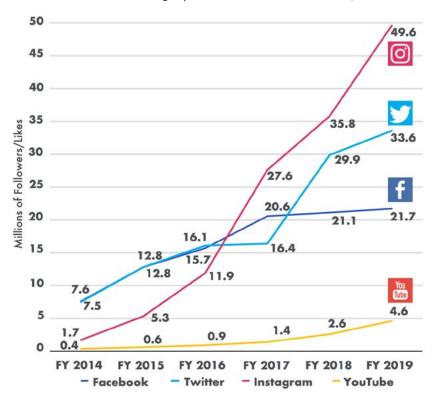
NASA achieved this performance goal in FY 2019 by achieving all three performance indicators, which were to improve operations, metrics analysis and employee engagement through the addition of one or more communications technologies, platforms, tools or methods.

NASA added three content distribution platforms and two special-purpose communications toolkit pages, which include downloadable fact sheets, photos, graphics, and more. NASA also refined its media measurement methodology and applied new strategic approaches to public engagement. NASA's **Office of Communications** develops and implements outreach strategies to communicate NASA's activities, priorities, and achievements to a wide audience.

These improvements have resulted in better stewardship of communications resources, a better-informed workforce, and better awareness of NASA's work among stakeholders and the public.

To increase public engagement, <u>NASA TV</u> became available on Samsung Worldwide and Hulu, and a new NASA newsletter (<u>subscribe here</u>) was launched with a subscriber base that has already grown to one million. NASA is now tracking clicks on search queries related to <u>Artemis</u> as a proxy for increasing public interest in the program. Clicks are exceeding the target of five percent growth each week.

Better management of digital presence also has decreased information redundancy and enhanced audience engagement, as shown when the History.nasa.gov domain was overhauled in July 2019. This project made the site mobilefriendly and dramatically improved searchability. NASA has also initiated a project to right-size its digital footprint by eliminating or consolidating low value, low traffic websites and social media accounts, with a goal of a 30 percent reduction among 3,000 websites and 710 social media accounts. This effort will give even more visibility to NASA's flagship social media accounts, which have more than 110 million followers (see the figure on the following page), and will strengthen cybersecurity.



NASA Flagship Social Media Account Sizes (Millions of Followers/Likes), FY 2014–2019

Over the past five years, NASA has shown steady growth for its four flagship social media accounts (likes for Facebook and followers for Twitter, Instagram, and YouTube). In particular, the following for NASA's flagship Instagram account increased from 1.7 million followers in FY 2014 to 49.6 million in FY 2019. Social Media at NASA



Emil de Cou conducts the National Symphony Orchestra to a backdrop of Apollo 11 images during the "NSO Pops, Apollo 11: A 50th Anniversary, One Small Step, One Giant Leap" event at the John F. Kennedy Center for the Performing Arts in Washington, DC, on July 20, 2019. NASA applied its proven communication theme integration principles for the very successful celebration of the Apollo 11 50th anniversary that included musical acts, speakers, and images and video related to the first mission to land astronauts—Neil Armstrong (shown center), Michael Collins (right), and Buzz Aldrin (left)—on the Moon. Photo credit: NASA/Aubrey Gemignani

Performance Goal 3.3.2: Promote equal opportunity compliance and encourage best practices among NASA grant recipient institutions.

2014	2015	2016	2017	2018	2019
Green	Green	Green	Green	Green	Green

FY 2019 Annual Performance Indicators

AMO-19-4: Continue to conduct civil rights compliance assessments at a minimum of two STEM or STEM-related programs that receive NASA funding; and broaden the scope of civil rights technical assistance to NASA grantees through the MissionSTEM website, focused on grantee civil rights requirements and promising practices for grantee compliance and diversity and inclusion.

FY 2020-2021 Performance Plan

3.3.2: Promote equal opportunity and encourage best practices among NASA grant recipient institutions.

Percentage of Agency civil rights recommendations/corrective actions to grant recipient institutions reviewed for compliance that are implemented within one year

Fiscal Year	2020	2021
Target	90%	90%

FY 2019 Performance Progress

NASA achieved its three equal opportunity (EO) compliance targets for FY 2019, earning a green rating for this performance goal. NASA EO reviewed university grantees were at levels of compliance with Agency recommendations of 100 percent, exceeding the 90 percent target after one year, data analytics on the MissionSTEM website increased page views from 7.320 in FY 2018 to 8,129 in FY 2019, and there were increases of 1 percent in the numbers of NASA grant awards going to researchers reflective of underrepresented groups. NASA assesses grant recipient compliance with Federal EO laws and regulations enforced by the Agency both through its assurance of compliance process and through compliance audits of select recipients.

The **Office of Diversity and Equal Opportunity** leads diversity and civil rights policies, programs, and services, enabling the universe of available talent to contribute inclusively and equitably to NASA.

In FY 2019, NASA conducted reviews on eight recipients of NASA financial assistance to assess compliance with EO laws and regulations enforced by the Agency. This included five university science, technology, engineering, and mathematics (STEM) programs and three science museum/ centers. Through assessing grant recipient compliance with EO laws, NASA can help strengthen diversity in STEM fields by ensuring that grantee universities comply with Federal requirements for minimizing and addressing issues related to discrimination and harassment. Performance Goal 3.3.3: Provide opportunities for students, especially those underrepresented in STEM fields, to engage with NASA's aeronautics, space, and science people, content, and facilities in support of a diverse future NASA and aerospace industry workforce.

2014	2015	2016	2017	2018	2019
Green	Green	Green	Green	Green	Green

FY 2019 Annual Performance Indicators

STEM-19-1: Provide significant, direct student awards in higher education to (1) students across all institutional categories and levels (as defined by the U.S. Department of Education), (2) racially or ethnically underrepresented students (Hispanics and Latinos, African Americans, American Indians, Alaska Native, Native Hawaiians and Pacific Islanders), (3) Green women, and (4) persons with disabilities, at percentages that meet or exceeded at the national percentages for the science and engineering graduates, as determined by the most recent, publicly available data from the U.S. Department of Education's National Center for Education Statistics for a minimum of two of the four categories.

FY 2020-2021 Performance Plan

3.3.3: Provide opportunities for students, especially those underrepresented in STEM fields, to engage with NASA's aeronautics, space, and science people, content, and facilities in support of a diverse future NASA and aerospace industry workforce.

Percentage of higher education significant awards in four categories of student diversity for NASA STEM enrollees compared to the national average*

Fiscal Year 2020		2021	
Target	At least 2 of 4 categories meet or exceed national average	At least 2 of 4 categories meet or exceed national average	

*To be based on national averages obtained from the U.S. Department of Education's Center for Education Statistics Integrated Postsecondary Education Database for the most recent academic year available. NASA **STEM Engagement** encompasses all endeavors Agency-wide to attract, engage and educate K-12 and higher education students and to support educators, educational institutions and professional organizations in STEM fields.

FY 2019 Performance Progress

NASA achieved this performance goal by exceeding national science, technology, engineering, and mathematics (STEM) degree enrollment percentages in two of four diversity categories for significant higher education awardees, such as interns and fellows for the 2017–2018 academic year.¹

An independent evaluation conducted in FY 2019 of NASA's higher education internships, challenges, and competitions found that these investments provide opportunities for students to contribute to NASA missions by producing knowledge or products that will be used by NASA (e.g., prototypes, design solutions, scientific investigation results, technical papers and peer-reviewed publications), supporting NASA subject matter experts' work, and promoting the diversity of the future NASA and STEM workforce.

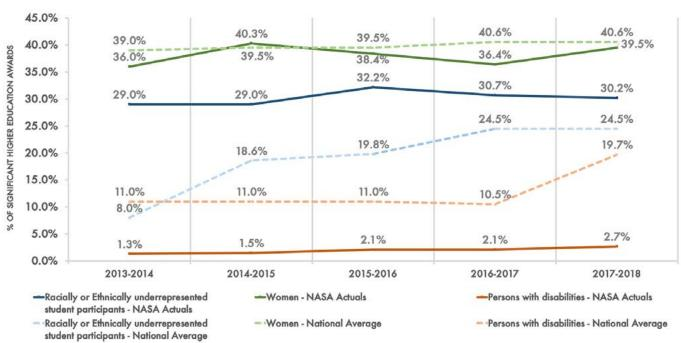
NASA provided significant awards to 7,357 high education students in the 2017–2018 academic year. Some higher education students received multiple significant awards, bringing the total number of significant awards for the year to 8,005. These significant awards provided a total of over \$32 million in direct financial support to higher education students.

¹ NASA assesses annual performance using data reported for academic years. NASA's FY 2019 performance is based on activities conducted during the 2017–2018 academic year.

Higher Education Significant Award Providers	
for the 2017–2018 Academic Year	

NASA Significant Award Provider	Number of Significant Awards	Percentage of All Significant Awards
National Space Grant College and Fellowship Project (Space Grant)	4,933	62.4%
Minority University and Research Project (MUREP)	1,315	16.4%
Next Gen STEM (former- ly STEM Education and Accountability Project)	148	1.8%
Mission Directorates and Mission Support Offices	1,549	19.4%

The significant awards were provided to students across all institution categories (Asian American and Native American Pacific Islander-Serving Institutions, Alaskan Native-Serving and Native Hawaiian-Serving Institutions, Historically Black Colleges and Universities, Hispanic-Serving Institutions, Native American-Serving Nontribal Institutions, Predominantly Black Institutions, Predominantly White Institutions, and Tribal Colleges and Universities) and levels (at least two but less than four years, and four or more years), as defined by the U.S. Department of Education.



NASA's Diversity Performance in Education Awards, School Years 2013–2014 Through 2017–2018

NASA's performance in diversity is examined across ethnicity, race, gender, and disability status of higher education students who received significant awards. For the 2017–2018 academic year, NASA exceeded the national average for enrollment target percentages of higher education significant awardees in two categories: racially and ethnically underrepresented student participants, which are shown as an overall percentage in the chart. Within this combined category, 16.0 percent of NASA's significant awardees self-identified as Hispanic or Latino, compared to the national average of 15.0 percent, and 17.0 percent of NASA's significant awardees self-identified as belonging to underrepresented racial categories (i.e., American Indian or Alaska Native, Black or African American, or Native Hawaiian or Other Pacific Islander), as compared to the national average of 9.6 percent. However, NASA's significant awards to women were slightly below the national average reported by the U.S. Department of Education, and NASA was also below the national enrollment percentage for persons with disabilities.

Performance Goal 3.3.4: Enhance the effectiveness of education investments using performance assessment and evaluation-driven processes.

2014	2015	2016	2017	2018	2019
	None befor	re FY 2018	3	Green	Green

FY 2019 Annual Performance Indicators

STEM-19-2: Design a comprehensive data management system aligned to performance assessment and evaluation strategy to collect, analyze, and report data for STEM engagement	Green
investments.	

FY 2020-2021 Performance Plan

3.3.4: Enhance the effectiveness of education investments using performance assessment and evaluation-driven processes.

Milestone achieved in the implementation of performance assessment and evaluation of STEM engagement investments

Fiscal Year	2020	2021
Target	1 met or exceeded	1 met or exceeded

Milestone for FY 2020

1. Award a competitive agreement to conduct a multiyear, third-party, project-level evaluation of the National Space Grant College and Fellowship Project.

Milestone for FY 2021

 Conduct a study focused on NASA STEM engagement elementary and secondary formal and informal education investments to build knowledge about how these activities 1) align to NASA's missions, 2) serve national and regional STEM ecosystems, and 3) engage participants from groups historically underrepresented and/or underserved in STEM fields.

FY 2019 Performance Progress

In FY 2019, NASA achieved this performance goal by making significant progress to enhance the effectiveness of science, technology, engineering, and mathematics (STEM) engagement investments using performance assessment and evaluation-driven processes.

NASA developed and executed a Learning Agenda which provides a systematic approach for building and using new knowledge about project and operational performance. The foundation of the Learning Agenda is an iterative eviNASA **STEM Engagement** encompasses all endeavors Agency-wide to attract, engage and educate K-12 and higher education students and to support educators, educational institutions and professional organizations in STEM fields.

dence-based decision-making process, which is a rigorous approach to planning and implementing activities through five steps that culminate with an evaluation of the learning process.

In alignment with the Learning Agenda and evidence-based decision-making process, a STEM engagement evaluation contract was issued for an independent multiple case study focused on NASA higher education challenges, competitions, and internships. The study characterized student contributions to NASA's missions and work, provided recommendations for evidence-based design of future challenges, competitions, and internships, and classified demographics of higher education student participants.

The findings and recommendations resulting from the NASA Higher Education Challenges, Competitions, and Internships Multiple Case Study were shared with NASA internal stakeholders (activity managers) and external stakeholders (NASA STEM Engagement grantees and awardees) who are currently using the information to enhance existing activities and inform the design of future activities.

Additionally, in FY 2019, NASA designed a content management platform aligned to the performance assessment and evaluation strategy that integrates multiple legacy systems, and where possible, allows for the automation of manual data collection processes used across the Agency. Building upon requirements gathered from stakeholders and subject matter experts, the design team will create data modeling for implementation and migration of existing systems in FY 2020.

Performance Goal 3.3.5: Provide opportunities for students to contribute to NASA's aeronautics, space, and science missions and work in exploration and discovery.

2014	2015	2016	2017	2018	2019
l	None befo	re FY 2018	3	Green	Green

FY 2019 Annual Performance Indicators

STEM-19-3: Conduct a multiple case study fo- cused on NASA STEM engagement higher edu- cation challenges, competitions, and internships to build knowledge about how these activities: a) contribute to NASA's aeronautics, space, and science missions; b) align to evidence-based effective practices for STEM learning; and c) recruit and retain participants from groups his- torically underrepresented and/or underserved in STEM fields.	Green
STEM-19-4: Contribute to American technical capability by supporting the release of at least 1,300 paper presentations and peer-reviewed research publications through STEM engagement investments.	Green

FY 2020-2021 Performance Plan

3.3.5: Provide opportunities for students to contribute to NASA's aeronautics, space, and science missions and to work in exploration and discovery.

Number of paper presentations, peer-reviewed research publications, and (beginning in FY 2021 to include student-proposed solutions and products) resulting from STEM engagement investments

Fiscal Year	2020	2021
Target	1,300	TBD-Baseline from FY 2020

FY 2019 Performance Progress


NASA achieved the targets for both annual performance indicators, earning a green rating for this performance goal for FY 2019.

The Establish Program to Stimulate Competitive Research (EPSCoR), National Space Grant College and Fellowship Project (Space Grant), and Minority University Research and Education Project (MUREP) grantee and awardee institutions reported 1,374 peer-reviewed publications, technical papers, and presentations during the NASA **STEM Engagement** encompasses all endeavors Agency-wide to attract, engage and educate K-12 and higher education students and to support educators, educational institutions and professional organizations in STEM fields.

2017–2018 academic year. Forty-eight percent of these peer-reviewed publications were authored or coauthored by students. This assesses the contributions to NASA's missions and work through its investments in higher education.

During FY 2019, a STEM [science, technology, engineering, and mathematics] Engagement evaluation contract conducted a study to assess and characterize how the Agency's higher education activities define and enable contributions to NASA's work. This study included higher education challenges, where higher education students were challenged to develop design solutions to authentic NASA real-world STEM questions, provided by the Office of STEM Engagement and the Human Exploration and Operations Mission Directorate. Findings showed that work-based learning and research experiences provided a means for higher education students to contribute to NASA missions through research, technology, and product development, as well as communication of these findings through technical papers and presentations.

STRATEGIC GOAL Optimize capabilities and operations.



On March 2, 2019, SpaceX launched an uncrewed version of SpaceX's Crew Dragon to the International Space Station (watch a video of the launch). Before the capsule could go on this demonstration flight, it was rigorously tested. This photo shows the Crew Dragon being lowered into NASA's In-Space Propulsion Facility—the world's only facility capable of testing full-scale upper-stage launch vehicles and rocket engines under simulated high-altitude conditions—at NASA's Plum Brook Station in Sandusky, Ohio, in June 2018. Photo credit: SpaceX

Enable

Strategic Objective 4.1: Engage in partnership strategies.

LEAD OFFICE Mission Support Directorate (MSD)

GOAL LEADER Robert Gibbs, Associate Administrator, MSD

	Buc	dget
	FY	\$M
Actual	2019	\$123.8
Enacted	2020	\$116.2
Requested	2021	\$121.0
	2022	\$121.0
Outras	2023	\$121.0
Outyear	2024	\$121.0
	2025	\$121.0

NASA is supporting cooperative, reimbursable, funded and unfunded initiatives through domestic and international partnerships, as well as contracts.

NASA has several control measures in place to ensure that the Agency receives value from its partnerships and that these activities align to NASA's Mission. NASA provides standardized guidance and training to stakeholders, and potential partnerships are evaluated at several levels in advance of being finalized. Once completed, the Agency assesses those partnerships that used NASA resources to determine how beneficial the agreement was to furthering the Agency's objectives. Results inform future partnership determinations.

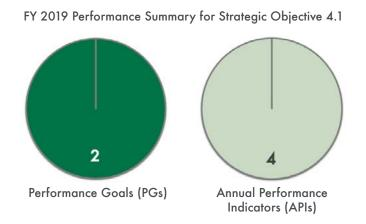
NASA's 2019 Strategic Review determined that this strategic objective shows satisfactory progress. NASA continues to establish appropriate collaborations and acquisitions to achieve the Agency's Mission. Contract consolidations have resulted in efficiencies and reduced transaction costs in procurement.

The Agency will continue developing partnerships that enable innovation and discovery. Similarly, NASA will seek additional ways of

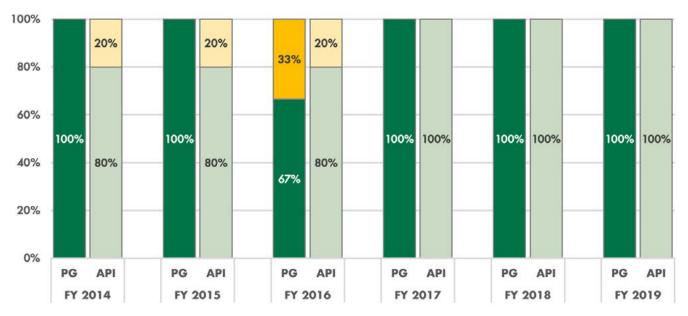
Above: Australian Prime Minister Scott Morrison (second from left) poses for a picture with NASA astronaut Alvin Drew (left) and former NASA astronauts Andy Thomas (second from right) and Pam Melroy (right) following the signing of a letter of intent between NASA and the Australian Space Agency on September 21, 2019, to build on over 60 years of collaboration in space exploration between the two countries and commit to expanding cooperation. The Office of International and Interagency Relations guides and coordinates NASA's international partnerships. Photo credit: NASA/Joel Kowsky

Enable

reducing redundancies and applying project management and supply chain management principles to acquisition processes. Cross-agency initiatives and communities of practice will continue to standardize practices and tools that improve interoperability, consistency, and availability.



Summary of Performance for PGs and APIs Contributing to Strategic Objective 4.1, FY 2014-2019



Note: FY 2018 and FY 2019 contribute to Strategic Objective 4.1, as established by the NASA 2018 Strategic Plan. For FY 2014 through FY 2017, individual PGs and APIs were assigned to a strategic objective based on contributing work.

Enable

Performance Goal 4.1.2: Achieve savings for the Agency through acquisition reforms.

2014	2015	2016	2017	2018	2019
Green	Green	Green	Green	Green	Green

FY 2019 Annual Performance Indicators

AMO-19-9: Achieve savings in at least 70 per- cent of identified procurement initiatives through increased contract efficiencies and reduced transaction costs in NASA procurements.	Green
AMO-19-10: Achieve savings in at least 70 per- cent of identified procurement initiatives through effective use of both Federal-level and Agency- level strategic sourcing approaches.	Green

FY 2020-2021 Performance Plan

No performance goal after FY 2019. A new performance goal for Strategic Objective 4.1 is on page page 101.

FY 2019 Performance Progress

NASA achieved this performance goal for FY 2019 by achieving the majority of its planned acquisition initiatives, with a focus on achieving savings for the Agency through acquisition reforms. For the "<u>Category Management</u>" cross-agency priority goal, which focuses on increasing efficiencies and eliminating redundancies in Federal acquisitions, NASA has achieved overall savings at both the Agency and Federal levels. This initiative and the cost savings/avoidance have generated efficiencies and savings across the Agency and are expected to continue and, in some cases, increase in coming years.

NASA established an initiative to increasingly procure more of its common goods and services using an enterprise acquisition approach that enables NASA to eliminate redundancies, increase efficiency, and deliver more value and savings for its acquisition programs. As of the end of FY 2019, 20 percent of enterprise procurement strategies have been approved. Approved enterprise procurement strategies currently exist for the Aircraft Operations, Human Capital, Propellants, Project The **Office of Procurement** provides innovative, effective, and efficient acquisition solutions, optimizing Agency capabilities and operations and enabling NASA's missions.

Planning and Control, and Subscriptions product service lines, with more due to be strategically procured in FY 2020. NASA has achieved cost savings/avoidance by reducing the cost of getting the work done (i.e., Agency administrative or transaction costs) and will continue to achieve efficiencies and savings across the Agency. Performance Goal 4.1.3: Develop and implement the multiyear NASA Small Business Strategic Plan, which will promote and increase small business programs and outreach through strategic collaborative efforts with internal and external partners and stakeholders.

2014	2015	2016	2017	2018	2019
None before FY 2018			Green	Green	

FY 2019 Annual Performance Indicators

AMO-19-11: Strengthen and promote small busi- ness awareness and participation by utilizing innovative techniques to benefit the Agency's small business program, including through the consolidation of Agency-level small business activities in specific, pre-determined geograph- ical areas.	Green
AMO-19-12: Implement a set of pre-award procurement activities designed to increase opportunities for small businesses.	

FY 2020-2021 Performance Plan

No performance goal after FY 2019. A new performance goal for Strategic Objective 4.1 is on page page 101.

FY 2019 Performance Progress

NASA achieved this performance goal for FY 2019 by expanding its small business outreach efforts. NASA participated in the International Space Summit hosted by the U.S. Department of Commerce in Hartford, Connecticut, a "Government Match" event in Billings, Montana, and outreach events at Arizona State University in Glendale, Arizona, and at the University of Kansas in Lawrence, Kansas. NASA also continued its involvement in the "Technology Infusion Road Tour," for Historically Black Colleges and Universities (HBCUs) and Minority Serving Institutions (MSIs), at New Mexico State University in Las Cruces, New Mexico. Throughout the fiscal year, NASA centers continued to host local outreach events on site.

In FY 2019, NASA obligated 17.4 percent of all eligible contracts to small businesses, exceeding the goal of 16.0 percent. NASA also achieved 7.6 percent for Small Disadvantaged Businesses, exceeding the target of 5.0 percent. The **Office of Small Business Programs** promotes and integrates small businesses into the competitive base of contractors that support NASA's space exploration, scientific discovery, aeronautics research, and center operations.





In FY 2019, NASA obligated 17.3 percent of eligible contracts to small businesses, exceeding its target of 16 percent. NASA has exceeded its annual target for the past five fiscal years.

100

FY 2020-2021 Performance Plan: New Performance Goal

Performance Goal 4.1.1: Maintain the number of active partnership agreements with domestic, interagency, and international partners that support and enable NASA's Mission.

Number of active partnership agreements with domestic, interagency, and international partners

Fiscal Year	2020	2021
Target	2,671	2,671

Strategic Objective 4.2: Enable space access and services.

LEAD OFFICE

Human Exploration and Operations Mission Directorate (HEOMD)

GOAL LEADER

Altonell (Toni) Mumford, Deputy Associate Administrator for Policy and Plans, HEOMD

	Budget		
	FY	\$M	
Actual	2019	\$3,017.0	
Enacted	2020	\$2,690.3	
Requested	2021	\$2,696.7	
	2022	\$2,655.5	
Outras	2023	\$2,705.1	
Outyear	2024	\$2,728.6	
	2025	\$2,723.3	

NASA uses private and government capabilities to ensure that people, payloads, and data can be delivered to and from space. NASA achieves this through a portfolio of services and strategic capabilities, including launch services for robotic missions, commercial space transportation for crew and cargo, ground- and space-based communications, and specialized test facilities.

The 2019 Strategic Review determined that NASA's progress for this strategic objective was satisfactory. At the time of the review, both partners had transitioned from the spacecraft design phase and were preparing for qualification and acceptance testing. However, neither partner was able to achieve the final milestones of launching crew members to the International Space Station nor certifying their crew transportation systems by the end of FY 2019, and NASA rated the agency priority goal (4.2.2) red.

During FY 2018, NASA launched six missions aboard six different launch vehicles from both the east and west coast launch bases. In December 2018, a new Venture-class rocket, which are designed specifically for small payloads, <u>successfully launched</u> a series of CubeSats, demonstrating that small, emerging commercial launch providers can achieve the necessary performance and reliability

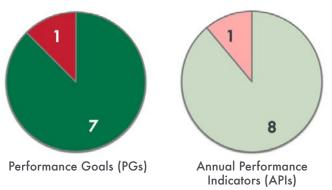
Above: On March 4, 2019, the SpaceX Crew Dragon spacecraft's nose cone opens to reveal its docking mechanism as it approaches the International Space Station's (ISS's) Harmony module as part of the Demonstration Mission-1 on March 4, 2019. The Crew Dragon is the first Commercial Crew vehicle to visit ISS. The Crew Dragon would automatically dock moments later to the international docking adapter attached to the forward end of Harmony. For this first demonstration flight, the Crew Dragon did not carry a crew. Photo credit: NASA

for future missions. However, continued technical problems with the Pegasus XL launch vehicle delayed the launch of the <u>lonospheric Connection</u> <u>Explorer (ICON)</u> from October 2018 to October 2019.

The space communications network services have consistently maintained better than 99 percent delivery for NASA and other customers. NASA is completing a <u>sustaining project</u> that is upgrading ground stations that provide the critical links between Earth and missions in space. NASA continues to pursue interoperable space communications and navigation, better enabling international cooperation. The Agency reached agreement with six partner member agencies and six observer agencies on a lunar communication and navigation architecture baseline, a critical resource for a lunar gateway and its related vehicles.

In addition, the Agency's rocket propulsion and space environment test facilities met their targets for readiness. NASA is reviewing under-utilized facilities to determine where capabilities should be upgraded or removed from the portfolio.





100% 8% 9% 11% 11% 11% 11% 11% 13% 13% 13% 80% 60% 100% 100% 92% 91% 89% 89% 89% 89% 89% 88% 88% 88% 40% 20% 0% PG API PG API PG API PG API PG API PG API FY 2015 FY 2016 FY 2017 FY 2018 FY 2014 FY 2019

Summary of Performance for PGs and APIs Contributing to Strategic Objective 4.2, FY 2014-2019

Note: FY 2018 and FY 2019 contribute to Strategic Objective 4.2, as established by the NASA 2018 Strategic Plan. For FY 2014 through FY 2017, individual PGs and APIs were assigned to a strategic objective based on contributing work.

Ratings may not total 100 percent due to rounding.

Performance Goal 4.2.1: Provide cargo transportation to support on-orbit crew members and utilization.

2014	2015	2016	2017	2018	2019
Green	Yellow	Green	Green	Green	Green

FY 2019 Annual Performance Indicators

ISS-19-9: Complete at least three flights, delivering research and logistics hardware to the International Space Station (ISS), by U.S developed cargo delivery systems.

FY 2020-2021 Performance Plan

4.2.1: Provide cargo transportation through commercial partners to support the International Space Station (ISS).

Number of commercial cargo missions launched/delivered to ISS

Fiscal Year	2020	2021
Target	4	4

FY 2019 Performance Progress

Five commercial cargo missions were successfully launched to the ISS in FY 2019, delivering cargo and research supplies.

- Northrop Grumman Cygnus in November 2018 (NG-10) and April 2019 (NG-11)
- SpaceX Dragon in December 2018 (SpaceX-16), May 2019 (SpaceX-17), and July 2019 (SpaceX-18)

The International Space Station Division, part of the Human Exploration and Operations Mission Directorate, manages commercial resupply services for ISS.



The Northrop Grumman Antares rocket, with Cygnus resupply spacecraft onboard, launches from NASA's Wallops Flight Facility in Virginia on April 17, 2019. The cargo resupply mission delivered about 7,600 pounds of science and research, crew supplies, and vehicle hardware to the ISS. Photo credit: NASA/ Bill Ingalls



SpaceX's Dragon lifts off on a Falcon 9 rocket from Cape Canaveral Air Force Station in Florida on May 4, 2019, with more than 5,500 pounds of research, equipment, cargo, and supplies for the ISS. Photo credit: SpaceX

Performance Goal 4.2.2: Facilitate the development of and certify U.S. industry-based crew transportation systems while maintaining competition, returning International Space Station (ISS) crew transportation to the United States. (Agency Priority Goal)

Red

2014	2015		2017	2018	2019
Green	Green	Green	Yellow	Yellow	Red

FY 2019 Annual Performance Indicators

CS-19-1: Continue monitoring partner milestone progress toward identifying and closing certification products, in alignment with negotiated contract milestones, including the completion by at least one of NASA's industry partners of its Certification Review.

FY 2020-2021 Performance Plan

No performance goal after FY 2019. A new performance goal for Strategic Objective is on page. 112.

FY 2019 Performance Progress

By the end of FY 2019, neither SpaceX nor Boeing had completed a demonstration flight and, therefore, did not complete their certification reviews. As a result, NASA closed out this FY 2018-2019 agency priority goal with a red rating.

In March 2019, SpaceX conducted an uncrewed flight test (Demonstration Mission-1) of its Crew

The **Commercial Crew Program**, part of the **Human Exploration and Operations Mission Directorate**, is partnering with U.S. industry to fly human space transportation systems.

Dragon capsule. The Crew Dragon autonomously docked to the ISS and returned to Earth five days later. Boeing's first uncrewed orbital flight test is scheduled for early FY 2020 from Cape Canaveral Air Force Station.

After successful completion of an uncrewed flight demonstration, the crew transportation system (which includes the capsule, launch vehicle, and ground and mission operations) will be certified to meet NASA's crew transportation requirements. Once certified, the crew transportation system is ready for a crewed flight demonstration. These steps ensure that each crew transportation option is safe, reliable, and cost-effective. A crew transportation system will be available for normal operations after successful completion of the crewed flight demonstrations.



On March 6, 2019, Vice President Mike Pence (right) and NASA Administrator Jim Bridenstine (left) spoke with Expedition 58 flight engineer Anne McClain, of NASA, and flight engineer David Saint-Jacques, of the Canadian Space Agency (right and left on-sreen, respectively), about the arrival of SpaceX's Crew Dragon spacecraft at the ISS as part of Demonstration Mission-1. The Crew Dragon can be seen on the center television monitor as it began to approach the Harmony module for docking. Photo credit: NASA/Joel Kowsky

Performance Goal 4.2.3: Invest financial and technical resources to stimulate efforts within the private sector to develop and demonstrate safe, reliable, and cost-effective space capabilities.

2014	2015	2016	2017	2018	2019
Green	Green	Green	Green	Green	Green

FY 2019 Annual Performance Indicators

CS-19-2: Continue monitoring partner milestone progress based on agreement content, including the launch of Orbital ATK's first Mission Extension Vehicle (MEV).

FY 2020-2021 Performance Plan

No performance goal after FY 2019. A new performance goal for Strategic Objective 4.2 is on page. 112.

FY 2019 Performance Progress

NASA's commercial partners continue to develop their set of capabilities with support from NASA. Boeing conducted environmental qualification testing to validate their CST-100 Starliner spacecraft's ability to withstand the harsh environments of launch, ascent, and spaceflight. Boeing also completed the initial qualification series of parachute drop tests using a high-altitude balloon, and working with NASA, completed a series of tests to continue proving the reliability of the Starliner's The **Commercial Crew Program**, part of the **Human Exploration and Operations Mission Directorate**, is partnering with U.S. industry to fly human space transportation systems.

parachute systems. Boeing, United Launch Alliance (ULA), NASA, and the Department of Defense (DoD) teamed up for integrated rehearsals of mission phases and various emergency escape and recovery scenarios. By the end of the fiscal year, Boeing completed 36 of their 44 milestones.

SpaceX conducted a series of parachute tests that provided unique insight into parachute loading, behavior, and reliability, and helped to further refine the design (watch a video of the September 19, 2019, test). Teams from NASA, SpaceX, and DoD continued to rehearse launch day operations, mission phases, and communication in both normal and emergency scenarios. Teams also practiced removing astronauts from the Crew Dragon spacecraft to the company's recovery boat, rehearsing steps they will take after splashdown of SpaceX's Demo-2 mission, which will be the company's first flight with a crew onboard. By the end of the fiscal year, SpaceX completed 22 of their 32 milestones.



NASA astronauts Sunita Williams (jumping from the capsule) and Barry "Butch" Wilmore (emerging from the capsule) rehearse exiting Boeing's CST-100 Starliner spacecraft without assistance in the unlikely event of an emergency splashdown. The training exercise, which occurred April 27, 2019, in preparation for Boeing's first crewed test, took place several miles off the coast of Cape Canaveral near NASA's Kennedy Space Center. Photo credit: NASA

Performance Goal 4.2.4: Review the current state of the NASA test capabilities, known test requirements, and test requests, and ensure their availability to meet the Nation's needs.

2014	2015	2016	2017	2018	2019
Green	Green	Green	Green	Green	Green

FY 2019 Annual Performance Indicators

SFS-19-2: Sustain 90 percent availability of test facilities to support NASA and other customers' **Green** planned test requirements.

FY 2020-2021 Performance Plan

4.2.3: Maximize the availability of propulsion test facilities that support NASA's planned test requirements.

Percent availability

Fiscal Year	2020	2021
Target	90%	90%

FY 2019 Performance Progress

NASA had zero facility-caused delays during FY 2019, resulting in a 100 percent readiness level to perform scheduled tests. During the fiscal year NASA provided support for 743 hot fire tests and five thermal vacuum tests. NASA's **Rocket Propulsion Test program**, part of the **Human Exploration and Operations Mission Directorate**, manages rocket propulsion test facilities, activities, and resources.



NASA's Space Launch System core stage pathfinder is positioned in the B-2 Test Stand at Stennis Space Center on September 27, 2019, in preparation for the Green Run test series. Photo credit: NASA

5: Complete Launch Services Program (LSP) objectives

Performance Goal 4.2.5: Complete Launch Services Program (LSP) objectives for all NASA-managed expendable launches.

2014	2015	2016	2017	2018	2019
Green	Green	Green	Green	Green	Green

FY 2019 Annual Performance Indicators

SFS-19-3: Sustain a 100 percent success rate with the successful launch of NASA-managed expendable launches as identified each fiscal year on the Launch Services Flight Planning Board manifest.	Green
SFS-19-4: Complete acquisitions on time for NASA-managed expendable launches.	Green

NASA's Launch Services Program, part of the Human Exploration and Operations Mission Directorate, is responsible for acquiring and launching expendable launch vehicles.

FY 2020-2021 Performance Plan

4.2.4: Complete Launch Services Program (LSP) objectives for all NASA-managed expendable launches.

Percentage of expendable launch objectives successfully completed

Fiscal Year	2020	2021
Target	100%	100%

FY 2019 Performance Progress

NASA did not have any LSP-managed launches in FY 2019. However, NASA earned a green rating for this performance goal by supporting a number of expendable launch vehicle acquisitions, all of which were completed on time, and by completing the Flight Readiness Review for the <u>lonospheric</u> <u>Connection Explorer (ICON)</u> launch on September 24, 2019. ICON was air-launched from an L-1011 Stargazer aircraft aboard a Pegasus XL on October 10 (FY 2020).

Performance Goal 4.2.6: Maintain a minimum of 95 percent delivery of the Space Communications network services that support NASA and other customers' mission success.

2014	2015	2016	2017	2018	2019
Green	Green	Green	Green	Green	Green

FY 2019 Annual Performance Indicators

SFS-19-5: Maintain a minimum of 95 percent delivery of the Space Communications network services that support NASA and other custom- ers' mission success.	Green
---	-------

Space Communications and Navigation, part of the **Human Exploration and Operations Mission Directorate**, manages NASA's ground-based communications facilities and services and the Tracking and Data Relay Satellites.

FY 2020-2021 Performance Plan

4.2.5: Maintain the delivery of Space Communications network services.

Percent of delivery

Fiscal Year	2020	2021
Target	96%	96%

FY 2019 Performance Progress

The aggregate performance of NASA's three networks—the <u>Deep Space Network</u>, the <u>Space</u> <u>Network</u>, and the <u>Near Earth Network</u>—was above 99.5 percent for FY 2019, resulting in a green rating for this performance goal. These networks provide communications for missions ranging from polar low Earth orbit to beyond the solar system.

Performance Goal 4.2.7: Replace the aging Deep Space Network (DSN) infrastructure.

				2018	
Green	Green	Green	Green	Green	Green

FY 2019 Annual Performance Indicators

SFS-19-6: Continue the Deep Space Network Aperture Enhancement Project (DAEP) at the Madrid Deep Space Communications Complex (MDSCC) by completing the construction milestones to lift the antenna reflector for Deep Space Station (DSS)-56 and to deliver the 20-kilowatt transmitter for DSS-53 by the end of FY 2019.	Green
---	-------

Space Communications and Navigation, part of the **Human Exploration and Operations Mission Directorate**, manages NASA's ground-based communications facilities and services and the Tracking and Data Relay Satellites.

FY 2020-2021 Performance Plan

No performance goal after FY 2019.

FY 2019 Performance Progress

NASA achieved both FY 2019 milestones, resulting in a green rating for this performance goal.

On November 15, 2018, the antenna reflector for DSS-56 was placed by crane on top of its pedestal at the <u>MDSCC</u> in Spain. NASA began building DSS-56 in September 2017. NASA also began building DSS-53 in 2017. The 20-kilowatt transmitter for DSS-53 was delivered during FY 2019 and placed in storage until required onsite for installation. On August 28, the antenna reflector for DSS-53 was lifted into position.

At the <u>Goldstone Deep Space Communications</u> <u>Complex</u> in California, NASA completed development and assembly of the 20 kilowatt transmitter for DSS-23.



The antenna reflector for DSS-56 is hoisted onto its pedestal in November 2018. DSS-56 is one of the newest 34-meter antennas under construction at MDSCC. Photo credit: NASA/Centro de Entrenamiento y Visitantes

Performance Goal 4.2.8: Ensure the strategic availability and maintenance of facilities that are necessary to meet the long-term needs and requirements of the Agency.

2014	2015	2016	2017	2018	2019
Green	Green	Green	Green	Green	Green

FY 2019 Annual Performance Indicators

SC-19-1: Achieve a minimum of 90 percent overall availability of Space Environment Testing Management Office (SETMO) portfolio of assets, which are necessary to meet the long-term needs and requirements of the Agency.

FY 2020-2021 Performance Plan

4.2.6: Maximize the availability of the Space Environment Testing Management Office (SETMO) portfolio of assets to meet NASA's current and future test facility needs.


Percent of overall availability of SETMO portfolio assets

Fiscal Year	2020	2021
Target	90%	90%

The **Space Environment Testing Management Office**, part of the **Mission Support Directorate**, manages NASA's shared capabilities and assets used to conduct testing in a simulated space environment.

FY 2019 Performance Progress

NASA accomplished 99.8 percent overall availability of its SETMO portfolio assets, exceeding the FY 2019 target of 90 percent. NASA's workforce performs essential preventive maintenance to ensure that its key capabilities and critical assets will continue to be available in the future to support the missions that require them. Core capabilities include thermal vacuum chambers, simulators, and the Arc Jet Complex. NASA implements strategic investment decisions to sustain, enhance, replace, modify, or dispose of facilities based on NASA's and national needs.



The Space Environments Complex thermal vacuum chamber, located at NASA's Plum Brook Station in Ohio, stands ready to test the recently completed Orion spacecraft in September 2019. This was Orion's last major testing before being integrated with the Space Launch System for Artemis 1. The vacuum chamber—the largest in the world—will replicate the extreme hot and cold temperatures that Orion will experience while flying through space. Photo credit: NASA

FY 2020-2021 Performance Plan: New Performance Goal

Performance Goal 4.2.2: Provide NASA crew transportation through commercial partners to low Earth orbit.

Number of commercial crew missions launched

Fiscal Year	2020	2021
Target	2	2

alldation Fa

Enable

Strategic Objective 4.3: Assure safety and mission success.

Katherine Johnson

Endeur \

LEAD OFFICE

Technical Authorities: Office of the Chief Engineer (OCE), Office of the Chief Health and Medical Officer (OCHMO), and Office of Safety and Mission Assurance (OSMA)

GOAL LEADER

Mark Weyland, Director, Medical Policy and Ethics

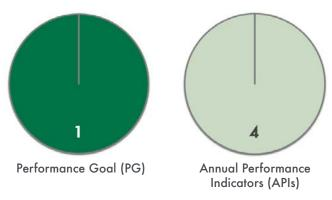
	Budget		
	FY	\$M	
Actual	2019	\$175.3	
Enacted	2020	\$195.6	
Requested	2021	\$184.0	
	2022	\$184.0	
Outran	2023	\$184.0	
Outyear	2024	\$184.0	
	2025	\$184.0	

NASA uses discipline experts, known as Technical Authorities, to provide authoritative and independent decisions on application of requirements across the Agency's programs and projects. This includes evaluating hardware, software, environmental conditions, and human performance expectations. Technical Authorities identify hazards, including the impacts of new requirements and departures from existing requirements, and evaluate risk acceptability. NASA uses these decisions to assure that risks are addressed or mitigated to an acceptable level, improving the likelihood that missions, programs, and operations will be completed safely and successfully.

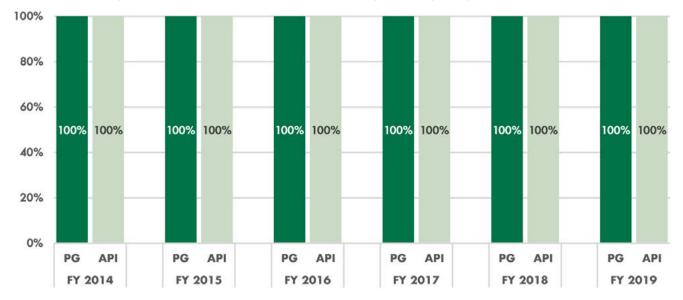
The 2019 Strategic Review determined that NASA's progress in this area was a focus area for improvement. The technical authorities continue to provide sound, relevant, and independent advice to NASA's programs, projects, and leadership. However, the review determined that the Health and Medical Technical Authority's (HMTA's) resources are not sufficient to meet the demand for the HMTA to deliver critical responsibilities, such as providing timely risk identification for human spaceflight systems. In FY 2021, NASA is redirecting resources to the HMTA to ensure they will be able to successfully control the number of variances made to human spaceflight systems standards, requirements, and policies.

Above: NASA officials cut the ribon on the newly renamed Katherine Johnson Independent Verification and Validation (IV&V) Facility in Fairmont, West Virginia, on July 2, 2019. Just as Ms. Johnson's calculations kept crews safe during the Mercury, Gemini, and Apollo programs, NASA's IV&V Facility has contributed to the safety and success of NASA's highest-profile missions since 1993. Photo credit: NASA

FY 2019 Performance Summary for Strategic Objective 4.3



Summary of Performance for PGs and APIs Contributing to Strategic Objective 4.3, FY 2014-2019



Note: FY 2018 and FY 2019 contribute to Strategic Objective 4.3, as established by the NASA 2018 Strategic Plan. For FY 2014 through FY 2017, individual PGs and APIs were assigned to a strategic objective based on contributing work.

2014	2015	2016	2017	2018	2019
Green	Green	Green	Green	Green	Green

health and medical policies and procedures.

FY 2019 Annual Performance Indicators

AMO-19-13: Achieve zero fatalities or permanent disabling injuries to the public resulting from NASA activities during FY 2019.	Green
AMO-19-14: Maintain a Total Case Rate and Lost Time Case Rate below 1.0 cases per 100 employees.	Green
AMO-19-15: Reduce damage to NASA assets (excluding launched flight hardware) by two percent per year through FY 2019, compared to an FY 2010 baseline (in real dollars).	Green
AMO-19-16: During FY 2019, keep the number of variances made in any single human space- flight program to below five percent of the total number of program requirements derived from Office of the Chief Health and Medical Officer (OCHMO) standards and policies.	Green

FY 2020-2021 Performance Plan

No performance goal after FY 2019. New performance goals for Strategic Objective 4.3 are on page 117.

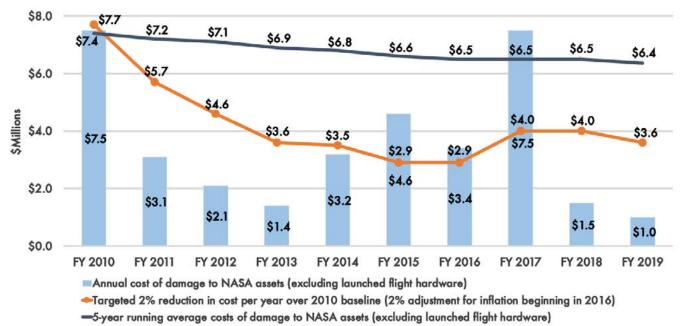
FY 2019 Performance Progress

NASA met this performance goal for the year by achieving all of the annual performance indicators. NASA establishes applicable safety, engineering, and health policy directives and procedural requirements, and assures that the directives and requirements are appropriately implemented. This enables risk-informed decision-making by providing independent assessments of the technical challenges, independent technical analysis of safety and mission critical products, and risks encountered by programs and projects.

In FY 2019, there were no fatalities at NASA, nor were there any injuries to the public. The costs associated with damage to NASA non-mission failure damage was \$1 million, well below the target of \$3.6 million (see the chart on the next page). The Office of Safety and Mission Assurance, Office of the Chief Health and Medical Officer, and Office of the Chief Engineer ensure safety and mission success by providing independent oversight of NASA's programs and projects. They are supported by the NASA Safety Center and the Katherine Johnson IV&V Facility.

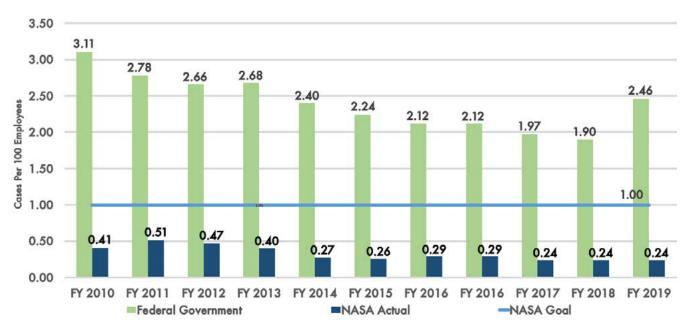
NASA also maintained a total case rate for injury and illness of 0.24 cases per 100 workers, and a lost time case rate of 0.05 cases per 100 employees (see the chart on the next page). Additionally, NASA continued its achievements by keeping the number of variances made in any single human spaceflight program to below five percent of the total number of program requirements.

Meeting these targets enables NASA to accomplish all of its missions safely and in the most cost-effective ways. While two of the three technical disciplines are implementing their plans, NASA's Health and Medical Technical Authority (HMTA) is at risk of not being able to provide the level of oversight needed to achieve future health and safety targets in FY 2020 and beyond. Given the cadence of NASA's human spaceflight missions, the FY 2021 budget increases resources for the HMTA to improve its ability to develop the appropriate standards, assess and advise programs on implementation, prioritize amongst and between programs, or evaluate requests for waiver or risk mitigations for all NASA programs that are in development, in a time-critical manner.



Costs Associated with Damage to NASA Assets (Excluding Flight Hardware), FY 2010–2019

In FY 2019, NASA achieved its goal of limiting non-mission failure damage costs to \$1.0 million, which is below the FY 2010 baseline level of \$7.5 million and the lowest actual costs achieved during the decade of fiscal years measured.



Total Case Rates, NASA Versus Federal Government Average, FY 2010-2019

In FY 2019, NASA had 0.24 non-fatal cases of injury and illness per 100 employees. Since FY 2010, NASA consistently achieved its target of having fewer than 1 case per 100 employees. NASA also had a much lower total case rate per 100 employees than the average for the Federal Government, which includes the Executive, Legislative, and Judicial Branches, and the U.S. Postal Service.

FY 2020-2021 Performance Plan: New Performance Goals

4.3.1: Achieve zero fatalities or permanent disabling injuries to the public resulting from NASA activities.

Number of fatalities or permanent disabling injuries

Fiscal Year	2020	2021
Target	0	0

4.3.2: Reduce damage to NASA assets (excluding launched flight hardware).

Previous year's costs (due to damage to NASA assets) reduced by two percent

Fiscal Year	2020	2021
Target	2% below FY 2019 actual	2% below FY 2020 actual

4.3.3: Ensure the health, safety and performance of NASA astronauts and pilots.

Number of non-concurrence determinations and percentage of program variances.

Fiscal Year	2020	2021
Target	Zero non-concur- rence determi- nations and five percent or fewer program variances	Zero non-concur- rence determi- nations and five percent or fewer program variances

Strategic Objective 4.4: Manage human capital.

LEAD OFFICE Mission Support Directorate (MSD) and Office of the Chief Human Capital Officer (OCHCO)

GOAL LEADER

Robert Gibbs, Associate Administrator, MSD

	Budget	
	FY	\$M
Actual	2019	\$156.3
Enacted	2020	\$166.5
Requested	2021	\$176.1
	2022	\$164.8
	2023	\$164.8
Outyear	2024	\$164.8
	2025	\$164.8

NASA is cultivating a diverse and innovative workforce with the right balance of skills and experience to provide an inclusive work environment in which employees that possess varying perspectives, education levels, life experiences, and backgrounds can work together and remain fully engaged in the Mission.

The 2019 Strategic Review determined that NASA made noteworthy progress. The Agency delivered services with a high level of customer satisfaction and a cost of under \$5 thousand per employee serviced, both favorable marks when benchmarked against other Federal agencies. NASA invested in numerous business strategies that will pay dividends in efficiency and effectiveness over the next several years. These include the ongoing consolidation of routine services and establishing a human resources business partner role to help address customer requirements. Implementing advancements from research studies will fundamentally change the way that NASA recruits, hires, retains, engages, and rewards a highly skilled, highly motivated workforce.

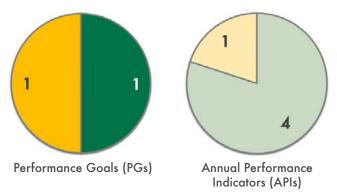
NASA's equal employment opportunity (EEO) programs continued to improve processes to proactively address awareness and options for redress. The Agency worked on identifying potential barriers to

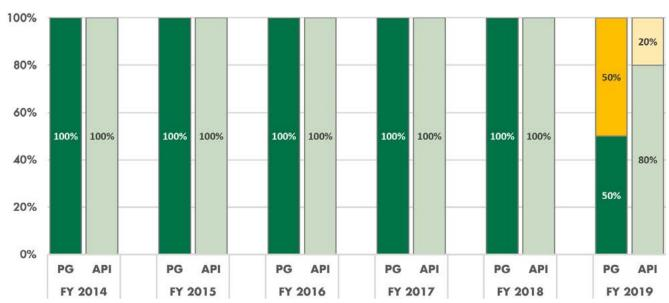
Above: Early career team members at Langley Research Center test and run simulations on the Low Earth Orbit Flight Test of an Inflatable Decelerator (LOFTID) in October 2019. "People who have been here for decades are excited to mentor. It's a fast-paced, exciting learning environment," said Beth Rieken (second from left), a research aerospace engineer hired in 2018. She added that internships are the gateway for other young researchers who might like to work at NASA. Photo credit: NASA/David C. Bowman

EEO, including statistical disparities in workforce representation and on implementing strategies that, in the next two to three years, to help eliminate these issues.

In positioning the Agency for longer-term success, NASA conducted a "future of work" research study, outlining key insights, challenges, and opportunities. This requires realigning value with changing nature of work, providing the flexibility and mobility needed to match people with opportunities and embracing technology to modernize human capital service delivery.

FY 2019 Performance Summary for Strategic Objective 4.4





Summary of Performance for PGs and APIs Contributing to Strategic Objective 4.4, FY 2014-2019

Note: FY 2018 and FY 2019 contribute to Strategic Objective 4.4 as established by the NASA 2018 Strategic Plan. For FY 2014 through FY 2017, individual PGs and APIs were assigned to a strategic objective based on contributing work.

Performance Goal 4.4.1: Define and build diverse workforce skills and competencies needed for the Agency's Mission.

Green	Green	Green	Green	Green	Yellow
2014	2015	2016	2017	2018	2019

FY 2019 Annual Performance Indicators

AMO-19-20: Sustain NASA's Innovation Score, as measured by the Innovation-related ques- tions of the Federal Employee Viewpoint Survey (FEVS), by taking actions such as refining and updating human capital policies, programs, and systems to support and encourage innovation to meet NASA's missions.	Green
AMO-19-34: Ensure that NASA's workforce has an appropriately-balanced skill and grade mix to meet current and future workforce needs by achieving an Agency hiring goal of 50 percent hires or intern conversions to be at entry and mid-level positions on the General Schedule (GS) pay scale (i.e., the GS-11 level or below or GS-12 level with a Ph.D.).	Yellow

FY 2020-2021 Performance Plan

4.4.1: Sustain NASA employees' perceptions of innovation climate, as measured by the Innovationrelated questions on the Federal Employee Viewpoint Survey (FEVS), through Human Capital programs and tools that support NASA employees.

Agency FEVS Innovation score

Fiscal Year	2020	2021
Target	84%	84%

FY 2019 Performance Progress

NASA rated this performance goal yellow for FY 2019 because the Agency was slightly below the target to meet early career hiring of 50 percent and only achieved 42 percent, as measured by hires or intern conversions to be at entry and mid-level positions on the GS pay scale. These positions are defined by NASA as GS-11 level or below or GS-12 level with a Ph.D. These positions are necessary for NASA to continue to grow and remain an industry leader.

Even though NASA did not achieve a green rating, the Agency still met the target of improving NASA's Innovation Score, from 83 percent to 84 percent, The **Office of the Chief Human Capital Officer**, part of the **Mission Support Directorate**, helps NASA maintain an adaptable and skilled workforce through strategic workforce planning, management services, and staff training and development.

as measured by the innovation-related questions of the <u>FEVS</u>, which measures employees' perceptions of their workplace experiences, leadership, and culture (see the table below). NASA continues to improve this score by refining and updating human capital policies, programs, and systems to support and encourage innovation to meet NASA's missions.

NASA's Innovation Score, 2016-2019

2016	2017	2018	2019
81.0%	82.7%	83.0%	84.0%

The Innovation score is based on NASA civil servant responses to the following three questions:

- I feel encouraged to come up with new and better ways of doing things.
- I am constantly looking for ways to do my job better.
- Creativity and innovation are rewarded.

NASA has redesigned the way human capital services are delivered through the use of Human Resources Business Partners (HRBPs). HRBPs are more engrained in the organizations they are servicing, enabling the Agency to more strategically hire, develop, and manage its workforce. NASA also gained more flexible hiring authorities and refined hiring processes to improve efficiency. This will allow the Agency to hire skilled employees faster and more competitively, helping NASA meet the challenge of landing the first woman and the next man on the Moon by 2024 while also fulfilling other parts of its Mission. NASA increased its focus on strategic workforce planning by developing a new process, which allows the Agency to increase its agility and alignment to future mission needs. NASA also launched a new People Analytics branch. This future-focused capability is concentrated on better understanding the implications of decisions for NASA's people, and factoring that insight into decision making, strategic planning, and even the day-to-day experience of working at NASA.

2014	2015	2016	2017	2018	2019
Green	Green	Green	Green	Green	Green

FY 2019 Annual Performance Indicators

AMO-19-21: Sustain employee perceptions of the workplace as measured by the Federal Employee Viewpoint Survey (FEVS) Inclusion Index percentages.	Green
AMO-19-35: Increase efficiency in equal em- ployment opportunity (EEO) programs (such as EEO complaints processing, anti-harassment, and reasonable accommodations), demon- strated by achieving at least 85 percent timely processing of matters raised in FY 2019.	Green
AMO-19-36: Identify any existing barriers to equal employment opportunity, as reflected in statistical disparities in workforce representation, and implement strategies to eliminate identified barriers within two to three years.	Green

FY 2020-2021 Performance Plan

4.4.2: Sustain NASA employees' perceptions of inclusion, as measured by the New Inclusion Quotient (New IQ) index scores on the annual Federal Employee Viewpoint Survey (FEVS), through Diversity and Equal Opportunity programs and tools that support NASA employees.

Agency FEVS New IQ Index score

Fiscal Year	2020	2021
Target	70%	70%

FY 2019 Performance Progress

NASA achieved this performance goal by meeting targets for providing an inclusive work environment and efficiently addressing equal employment opportunity challenges. NASA workforce diversity and inclusion efforts continue to result in improved employee perceptions relating to fairness and career advancement as measured by the most recent FEVS Inclusion Index. The **Office of Diversity and Equal Opportunity** leads diversity and civil rights policies, programs, and services, enabling the universe of available talent to contribute inclusively and equitably to NASA.

FEVS New IQ Index Scores, NASA Versus Federal Government, FY 2015-2019

Fiscal Year	NASA	Federal Government
2015	74%	57%
2016	76%	58%
2017	78%	60%
2018	78%	61%
2019	79%	62%

NASA achieved its goal for FY 2019 by improving its FEVS IQ index scores over FY 2018. NASA leads the Federal Government in its overall New IQ index scores from the Office of Personnel Management's annual FEVS. The New IQ index is comprised of questions relating to employees' perceptions of fairness, openness, cooperation, support, and empowerment.

NASA also offers Alternative Dispute Resolution (ADR) at a rate of 89 percent at the informal stage and 59 percent at the formal stage, both of which are above the government-wide average. Timely completion of EEO Counseling improved from 75 percent in FY 2018 to 88 percent in FY 2019. All investigations were 100 percent on time in FY 2019. Additionally, 89 percent of Final Agency Decisions pending at the end of FY 2018 were resolved, reflecting an upward trend for the past two fiscal years.

Strategic Objective 4.5: Ensure enterprise protection.

LEAD OFFICE

Office of the Chief Information Officer (OCIO) and Enterprise Protection Program

GOAL LEADER

Renee Wynn, Chief Information Officer, and Ray Taylor, Principal Advisor for Enterprise Protection

	Budget		
	FY	\$M	
Actual	2019	\$538.2	
Enacted	2020	\$550.7	
Requested	2021	\$549.5	
	2022	\$549.5	
	2023	\$549.5	
Outyear	2024	\$549.5	
	2025	\$549.5	

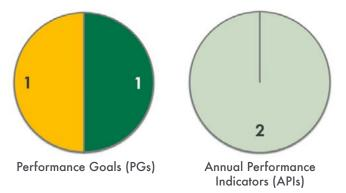
NASA's enterprise protection approach requires collaboration across all parts of the Agency as well as with NASA's Federal and commercial partners. NASA is conducting comprehensive vulnerability, susceptibility, and mitigation assessments of existing and planned architectures, requirements and policies, technology, systems, workforce, and other relevant factors. Analysis of these assessments will result in strategic, actionable recommendations to reduce protection risk. NASA is partnering with the Department of Homeland Security to modernize, and consolidate where appropriate, the Agency's cybersecurity infrastructure in alignment with the National Institute of Standards and Technology (NIST) cybersecurity framework.

The 2019 Strategic Review determined that NASA made satisfactory progress on this strategic objective as it addresses <u>Office of</u> <u>Inspector General</u> recommendations and identified weaknesses. For FY 2018 and 2019, NASA received an overall 'Managing Risk' (green) rating on the Federal Information Security Management Act (FISMA) Risk Management Assessment. This was an improvement from the 'High Risk' (red) score received for FY 2017. By the end of FY 2019, NASA increased its personal identity verification (PIV) authentication for unprivileged access to 90 percent. NASA uses PIV authentication for 100 percent of privileged user accounts to its network.

Above: Members of the <u>Artemis 1</u> launch team participate in validation testing inside Firing Room 1 in the Launch Control Center at NASA's Kennedy Space Center in Florida on July 11, 2019. The simulation was designed to validate the firing room consoles and communications systems, as well as the new Spaceport Command and Control System, which will operate, monitor and coordinate ground equipment for Artemis 1. The security of these systems is paramount to launch safety. Photo credit: NASA/Kim Shiflett

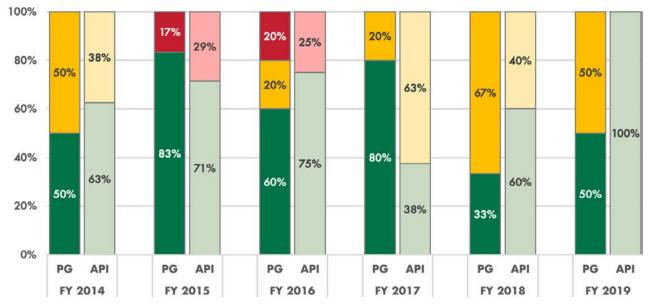
At the end of FY 2018, NASA released an interim directive that established the roles and responsibilities for the Agency's enterprise protection functions, including the Enterprise Protection Program, the position of Principal Advisor for Enterprise Protection, and the Enterprise Protection Board. NASA's Enterprise Protection Program worked with the Science Mission Directorate on protecting space-based assets, resulting in a new Agency policy and position. NASA established a cross-Agency team to focus on issues concerning mission ground-systems security.

Increased insight into mission systems and networks will improve the Agency's ability to strategically manage related cybersecurity risk. NASA is in the process of deploying continuous monitoring capabilities across the Agency's complex ecosystem, including the mission environment, to increase visibility and strengthen its risk management capability. NASA is also updating policy and developing a baseline for its operational technology systems that are part of the assets on the NASA Critical Infrastructure (NCI) list. Looking forward, NASA is executing its Mission Support Future Architecture Program, which will integrate mission support capabilities across the Agency into an enterprise architecture to drive further optimization, strategic capabilities, and improved protection.



FY 2019 Performance Summary for Strategic Objective 4.5





Note: FY 2018 and FY 2019 contribute to Strategic Objective 4.5 as established by the NASA 2018 Strategic Plan. For FY 2014 through FY 2017, individual PGs and APIs were assigned to a strategic objective based on contributing work.

Ratings may not total 100 percent due to rounding.

Performance Goal 4.5.1: Safeguard NASA's data and IT assets by implementing cybersecurity and privacy capabilities.

2014	2015	2016	2017	2018	2019
Yellow	Green	Red	Yellow	Yellow	Yellow

FY 2019 Annual Performance Indicators

AMO-19-23: Enforce a 30-minute inactivity time-	Green
out for remote access security.	Green

FY 2020-2021 Performance Plan

4.5.1: Safeguard NASA's data and IT assets by implementing cybersecurity and privacy capabilities.

Percentage of cybersecurity capability cross-agency priority (CAP) goals met from Performance.gov

Fiscal Year	2020	2021
Target	100%	100%

FY 2019 Performance Progress

NASA identified four internal targets to achieve this performance goal—software asset management, intrusion detection and prevention, hardware asset management, and high value asset access management—to indicate incremental progress toward the FY 2020 IT cross-agency priority goal on <u>Performance.gov</u>. While not fully meeting all four targets, NASA achieved a yellow rating as the Agency continues to strengthen its other cybersecurity capabilities and maintained the highest overall score of 'Managing Risk' on the Federal Information Security Management Act (FISMA) Risk Management Assessment in FY 2019.

At the end of FY 2019, NASA achieved 89 percent of the Agency's software assets being covered by a whitelisting capability, exceeding its target of 75 percent. NASA achieved five out of six intrusion detection and prevention metrics, exceeding its target of meeting three out of six metrics, and 100 percent of email traffic is analyzed using the required email authentication protocols. 67 percent of NASA's hardware assets are covered by a capability to detect and alert upon the connection of an unauthorized hardware asset, nearly meeting its target of 75 percent. For high value asset management, only 12 percent require all users to authenticate using a multifactor authentication method, The Office of the Chief Information Officer (OCIO) manages the information technology (IT) and data that enable NASA's missions. Through strategic partnering across NASA and with the Department of Homeland Security (DHS), the OCIO is ensuring that critical mission and infrastructure systems have resilient cybersecurity, back-up, and disaster recovery capabilities.

missing the target of 75 percent. Additionally, 100 percent of NASA's remote connections time out after 30 minutes of inactivity. This configuration implements a FISMA requirement to help secure access to the Agency's network and systems by terminating remote connections after a period of inactivity and requiring remote users to reauthenticate to regain access.

To meet the strategic goal of increasing the resiliency of NASA's enterprise systems by assessing risks and implementing comprehensive, economical, and actionable solutions, NASA will continue efforts to enable the detection and alert functionality of its network access controls across the Agency's hardware assets. NASA's cybersecurity program will also continue working with system owners across the Agency to provide technical personal identity verification enforcement solutions for high value asset systems to enable broader implementation of these controls and resiliency for these systems. Performance Goal 4.5.2: Improve the security and resiliency of NASA's operational technology (OT) systems to ensure safe and secure operation of NASA's critical infrastructure in a manner consistent with guidance from the National Institute of Standards and Technology (NIST).

2014	2015	2016	2017	2018	2019
None before FY 2019					Green

FY 2019 Annual Performance Indicators

AMO-19-24: Identify at least 95 percent of the operational technology systems that are part of the assets on the NASA Critical Infrastructure (NCI) list.

FY 2020-2021 Performance Plan

4.5.2: Improve the security of the NASA operational technology (OT) systems that are part of NASA Critical Infrastructure (NCI) in order to ensure they operate safely and securely in the face of the changing threat environment.

Percentage of OT systems that are part of NCI that have been assessed and granted an Authorization to Operate (ATO) in accordance with the Risk Management Framework (RMF), as outlined in National Institute of Standards and Technology (NIST) 800-37 and NASA policies and requirements

Fiscal Year	2020	2021
Target	100%	100%

FY 2019 Performance Progress

NASA achieved this performance goal by identifying 95 percent of the operational technology systems that are part of NASA's critical infrastructure by the end of FY 2019, as planned. The next step will be to attain formal approval of the system lists by each of the NASA center's leadership.

Identification of these systems will enable NASA to ensure that operational technology systems that are part of the Agency's critical infrastructure are using the latest guidance and best practices to address the changing threat environment. The Enterprise Protection Program is working with the Office of the Chief Information Officer, Office of Protective Services, Office of Strategic Infrastructure, Office the Chief Engineer, and mission directorates to ensure the security of NASA's operational technology.

Strategic Objective 4.6: Sustain infrastructure capabilities and operations.

LEAD OFFICE

Mission Support Directorate (MSD)

GOAL LEADER

Robert Gibbs, Associate Administrator, MSD

	Budget		
	FY	\$M	
Actual	2019	\$1,976.8	
Enacted	2020	\$2,055.8	
Requested	2021	\$2,321.1	
	2022	\$2,321.2	
Outer	2023	\$2,321.2	
Outyear	2024	\$2,321.2	
	2025	\$2,321.2	

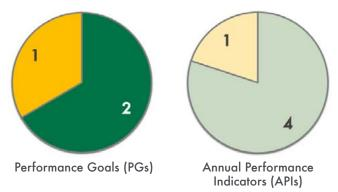
NASA is providing the facilities, tools, and services required to efficiently manage, operate, and sustain the infrastructure necessary to meet mission objectives. NASA has adopted a facilities maintenance and operation philosophy that proactively pursues and adopts the safest, most cost-effective blend of reliability-centered maintenance techniques, sustainability practices, and safety procedures. An Agency facilities master plan establishes priorities (over a 20-year projection) for construction, demolition, and maintenance. NASA uses a centralized approach in providing standardized, timely, and accurate business support for services.

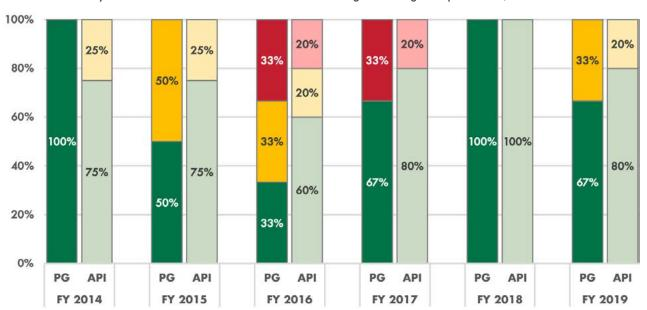
In spring 2019, NASA's Strategic Review assessed this to be a focus area for improvement, an area also identified as a challenge in the *2019 Report on NASA's Top Management and Performance*. *Challenges.* NASA continues to address issues and challenges related to its aging infrastructure. While the Construction of Facilities program has focused on modernizing and repairing infrastructure, NASA has seen increased facility failures and, as a result, has only reduced spending on unscheduled maintenance by only one

Above: Marshall Space Flight Center officially opened its <u>newest environmentally friendly building</u> on Earth Day, April 22, 2019, with a ribbon cutting ceremony that included (from left) David Burns, Manager of Marshall's Science and Technology Office; Roy Malone, Director of Marshall's Office of Center Operations; Calvin Williams, NASA Assistant Administrator for the Office of Strategic Infrastructure; Col. Sebastien Joly, Commander of the U.S. Army Corps of Engineers' Mobile District; Marshall Director Jody Singer; U.S. Senator Doug Jones of Alabama; Bobby Watkins, Manager of Marshall's Human Exploration Development and Operations Office; and Marshall Deputy Director Paul McConnaughey. Building 4221 is designed to rigorous Federal guidelines on energy and water efficiency and is Marshall Space Flight Center's ninth Leadership in Energy and Environmental Design (LEED)-certified facility. Photo credit: NASA/Emmett Given percent from the FY 2015 baseline. NASA must increase efforts to address the deferred maintenance backlog and prioritize and optimize maintenance investments.

NASA is implementing new strategies to address assets that require the most attention and continue to correct long-standing performance problems to ease maintenance requirements. Substantial progress in maintenance of facilities will require significant and steady investment. NASA will continue to use existing management systems, processes, technologies, and decision-making to influence both short- and long-term planning, aided by enhanced data collection and analyses. NASA will also collaborate with Federal agencies, like the Department of Energy's Federal Energy Management Program, to develop innovative solutions to further drive success.

FY 2019 Performance Summary for Strategic Objective 4.6





Summary of Performance for PGs and APIs Contributing to Strategic Objective 4.6, FY 2014-2019

Note: FY 2018 and FY 2019 contribute to Strategic Objective 4.6 as established by the NASA 2018 Strategic Plan. For FY 2014 through FY 2017, individual PGs and APIs were assigned to a strategic objective based on contributing work.

Ratings may not total 100 percent due to rounding.

Performance Goal 4.6.1: Between 2018 and 2022, support the demolition and elimination of obsolete and unneeded facilities.

2014	2015	2016	2017	2018	2019
Green	Green	Green	Green	Green	Green

FY 2019 Annual Performance Indicators

COF-19-1: Dispose of 20 facilities or structures	Green
during 2019 to reduce the Agency's footprint.	Green

FY 2020-2021 Performance Plan

4.6.1: Demolish and eliminate obsolete and unneeded facilities to reduce the Agency's overall footprint.

Square footage or facilities reduced

Fiscal Year	2020	2021
Target	100,000 square feet or 20 facilities	100,000 square feet or 20 facilities

FY 2019 Performance Progress

NASA demolished 25 facilities or structures during the fiscal year, exceeding the target of 20 facilities or structures. Demolitions included five facilities at Glenn Research Center, one at Langley Research Center, two at Wallops Flight Facility, one at Goddard Space Flight Center, three at the Jet Propulsion Laboratory, one at the Jet Propulsion Laboratory Canberra, two at Marshall Space Flight Center, one at Michoud Assembly Facility, three at Johnson Space Center, and six at Kennedy Space Center. NASA's demolition program eliminates inactive and obsolete facilities, improves energy efficiency, reduces the Agency footprint, and saves operations and maintenance expenses. Demolishing these facilities also eliminates safety and environmental liabilities.

The **Office of Strategic Infrastructure**, part of the **Mission Support Directorate**, strategically manages NASA's assets and capabilities to meet mission needs and support Agency operations.

Performance Goal 4.6.2: Ensure that NASA continues progress towards implementing the targets and goals reflected in its annual Sustainability Plan.

2014	2015	2016	2017	2018	2019
Green	Yellow	Yellow	Green	Green	Yellow

FY 2019 Annual Performance Indicators

AMO-19-27: Reduce energy intensity (energy consumption per gross square feet, or Btu/ gsf) to meet the target set by the Office of Management and Budget (OMB) for FY 2019 in the OMB Scorecard for Efficient Federal Operations/Management.	Yellow
AMO-19-28: Meet sustainable building inventory target (percentage of gross square footage of inventory meeting guiding principles) set by the Office of Management and Budget (OMB) for FY 2019 in the OMB Scorecard for Efficient Federal Operations/Management.	Green
AMO-19-29: Ensure that a percentage of elec- tricity consumed is generated from renewable energy sources, to meet the target set by the Office of Management and Budget (OMB) for FY 2019 in the OMB Scorecard for Efficient Federal Operations/Management.	Green

FY 2020-2021 Performance Plan

4.6.2: Improve NASA's ability to operate facilities sustainably and reduce overall resource demands.

Percentage of sustainability goals met annually in the Office of Management and Budget (OMB) Scorecard for Efficient Federal Operations/Management

Fiscal Year	2020	2021
Target	100%	100%

FY 2019 Performance Progress

NASA achieved the targets for only two of the three annual performance indicators, resulting in a yellow rating for this sustainability performance goal. Please note that due to data lags and the reporting cycle for the Sustainability Plan, the following is an assessment of FY 2018 performance against FY 2018 targets.¹ The **Office of Strategic Infrastructure**, part of the **Mission Support Directorate**, strategically manages NASA's assets and capabilities to meet mission needs and support Agency operations.

NASA's sustainable building inventory achieved 23 percent of the Agency's gross square footage, greatly exceeding the FY 2019 target of at least 15 percent. NASA also exceeded the 7.5 percent renewable energy target, with 15 percent of the Agency's electricity coming from renewable sources. NASA reduced energy use intensity (EUI) 39 percent in FY 2018 compared to the FY 2003 baseline. This greatly exceeded part of the FY 2018 target to reduce EUI 30 percent compared to FY 2003, but was a 1 percent increase from FY 2017.

Overall, NASA continues to increase operational efficiency and reliability, reduce risk exposure, and enable mission success. Key initiatives include the launch of a cyclical Existing Building Commissioning Program, installation of new renewable solar energy systems, and the construction of four new high-performance sustainable buildings. These and other ongoing strategic measures will position NASA to better meet the Agency's sustainability goals.

¹ More information on NASA's Sustainability Report and Implementation Plan and scorecard is available from the Office of Management and Budget's Office of Federal Sustainability.



NASA Building Energy Use Intensity (Btu Per Gross Square Foot), 2003 Baseline-2018

NASA's EUI for 2018 was 130,901 British thermal units (Btus) per square foot, which was a 1 percent increase from 2017. However, NASA achieved significant EUI reductions from the 2003 baseline through 2013 and, as of 2016, surpassed the 30 percent reduction target established by the Energy Independence and Security Act of 2007. NASA is now finding fewer remaining low-cost/high-return investment opportunities, and the increase in EUI from 2017 to 2018 is due to challenges that NASA now regularly faces. A large renewable energy system was down for part of 2018, so NASA received fewer credits for that system than in the prior year. That factor alone moved the Agency from an annual decrease in EUI to an increase.



NASA Renewable Energy Use, 2008-2018

For 2018, NASA exceeded its target for renewable energy use –7.5 percent of all energy, as set in the Energy Policy Act of 2005—by producing 15 percent of its energy from renewable sources. Since 2012, NASA has increased its use of renewable power sources. For example, the Jet Propulsion Laboratory's Project Formulation Building, which was constructed 30 years ago, was awarded the Leadership in Energy and Environmental Design (LEED) Gold for Existing Buildings due to a number of continuing best practices, including installation of a 285 kW rooftop solar array. The building's energy consumption is 73 percent more efficient than comparable buildings. Johnson Space Center's new combined heat and power plant combusts natural gas in turbines, which produce electricity and reduces pressure on Houston's electricity grid when demand is high.

Performance Goal 4.6.3: Between 2018 and 2019, demonstrate increased facility reliability by reducing spending on unscheduled maintenance by one percent annually.

2014	2015	2016	2017	2018	2019
No	ne	Red	Red	Green	Green

FY 2019 Annual Performance Indicators

AMO-19-30: Reduce spending on unscheduled maintenance (out of total maintenance spend-ing) by at least one percentage point.

FY 2020-2021 Performance Plan

4.6.3: Demonstrate increased facility reliability.

Percent reduction in unscheduled maintenance from previous year's actual unscheduled maintenance

Fiscal Year	2020	2021
Target	1% below FY 2019 actual unscheduled maintenance	1% below FY 2020 actual unscheduled maintenance

FY 2019 Performance Progress

NASA performs scheduled maintenance on its equipment to keep it in good operating condition. When equipment fails, NASA must perform unscheduled maintenance to repair it. The percentage of unscheduled maintenance spending to total maintenance spending is an indicator of the overall condition of the equipment. More unscheduled maintenance indicates that the equipment has become unreliable, and unplanned failures and outages become more frequent, which can delay mission activities, such as manufacturing and testing. In FY 2019, the ratio of unscheduled maintenance to total maintenance was 24.2 percent, which achieved the targeted 1 percent reduction of 30.9 percent and met the long-term goal set by the Agency in FY 2015.

The **Office of Strategic Infrastructure**, part of the **Mission Support Directorate**, strategically manages NASA's assets and capabilities to meet mission needs and support Agency operations.

Ratio of Unscheduled Maintenance to Total Maintenance, FY 2015 (Baseline)–2019

Reduce unscheduled maintenance by one percent from the previous fiscal year's percentage of unscheduled maintenance to total maintenance.

Fiscal Year	Target Ratio	Actual Ratio
2015 (Baseline)	31.6%	31.6%
2016	30.6%	37.1%
2017	36.1%	32.9%
2018	31.9%	31.5%
2019	30.9%	24.2%